

7/15/2019 Mr. Jim Tomalia Arcadis U.S., Inc. 28550 Cabot Dr. Suite 500 Novi MI 48377

Project Name: Ford LTP Off-Site Sampling Project #: Workorder #: 1907189

Dear Mr. Jim Tomalia

The following report includes the data for the above referenced project for sample(s) received on 7/9/2019 at Air Toxics Ltd.

The data and associated QC analyzed by TO-15 are compliant with the project requirements or laboratory criteria with the exception of the deviations noted in the attached case narrative.

Thank you for choosing Eurofins Air Toxics Inc. for your air analysis needs. Eurofins Air Toxics Inc. is committed to providing accurate data of the highest quality. Please feel free to contact the Project Manager: Ausha Scott at 916-985-1000 if you have any questions regarding the data in this report.

Regards,

Scott

Ausha Scott Project Manager

A Eurofins Lancaster Laboratories Company

180 Blue Ravine Road, Suite B Folsom, CA 95630



WORK ORDER #: 1907189

Work Order Summary

CLIENT:	Mr. Jim Tomalia Arcadis U.S., Inc. 28550 Cabot Dr. Suite 500 Novi, MI 48377	BILL TO:	Accounts Payable Arcadis U.S., Inc. 630 Plaza Drive Suite 600 Highlands Ranch, CO 80129
PHONE:	517-819-0356	P.O. #	MI001454.0003.00001
FAX:		PROJECT #	Ford LTP Off-Site Sampling
DATE RECEIVED: DATE COMPLETED:	07/09/2019 07/15/2019	CONTACT:	Ausha Scott

			RECEIPT	FINAL
FRACTION #	NAME	<u>TEST</u>	VAC./PRES.	PRESSURE
01A	SSMP-11770BELDEN-01_070319	TO-15	6.5 "Hg	15 psi
02A	SSMP-11770BELDEN-02_070319	TO-15	7.0 "Hg	15 psi
03A	SSMP-11770BELDEN-03_070319	TO-15	7.0 "Hg	15 psi
04A	SSMP-11770BELDEN-04_070319	TO-15	6.0 "Hg	15 psi
05A	SSMP-11770BELDEN-05_070319	TO-15	5.5 "Hg	15 psi
06A	Lab Blank	TO-15	NA	NA
07A	CCV	TO-15	NA	NA
08A	LCS	TO-15	NA	NA
08AA	LCSD	TO-15	NA	NA

CERTIFIED BY:

layes

07/15/19 DATE:

Technical Director

Certification numbers: AZ Licensure AZ0775, FL NELAP - E8 , LA NELAP - 02089, NH NELAP - 209218, NJ NELAP - CA016, NY NELAP - 11291, TX NELAP - T104704434-18-13, UT NELAP CA009332018-10, VA NELAP - 9505, WA NELAP - C935 Name of Accreditation Body: NELAP/ORELAP (Oregon Environmental Laboratory Accreditation Program) Accreditation number: CA300005-011, Effective date: 10/18/2018, Expiration date: 10/17/2019. Eurofins Air Toxics LLC. certifies that the test results contained in this report meet all requirements of the NELAC standards

> This report shall not be reproduced, except in full, without the written approval of Eurofins Air Toxics LLC. 180 BLUE RAVINE ROAD, SUITE B FOLSOM, CA - 95630

(916) 985-1000 . (800) 985-5955 . FAX (916) 985-1020



LABORATORY NARRATIVE EPA Method TO-15 Arcadis U.S., Inc. Workorder# 1907189

Five 1 Liter Summa Canister (100% Certified) samples were received on July 09, 2019. The laboratory performed analysis via EPA Method TO-15 using GC/MS in the full scan mode.

This workorder was independently validated prior to submittal using 'USEPA National Functional Guidelines' as generally applied to the analysis of volatile organic compounds in air. A rules-based, logic driven, independent validation engine was employed to assess completeness, evaluate pass/fail of relevant project quality control requirements and verification of all quantified amounts.

Receiving Notes

There were no receiving discrepancies.

Analytical Notes

As per client project requirements, the laboratory has reported estimated values for target compound hits that are below the Reporting Limit but greater than the Method Detection Limit. Concentrations that are below the level at which the canister was certified may be false positives.

Definition of Data Qualifying Flags

Ten qualifiers may have been used on the data analysis sheets and indicates as follows:

B - Compound present in laboratory blank greater than reporting limit (background subtraction not performed).

- J Estimated value.
- E Exceeds instrument calibration range.
- S Saturated peak.
- Q Exceeds quality control limits.

U - Compound analyzed for but not detected above the reporting limit, LOD, or MDL value. See data page for project specific U-flag definition.

UJ- Non-detected compound associated with low bias in the CCV

- N The identification is based on presumptive evidence.
- M Reported value may be biased due to apparent matrix interferences.
- CN See Case Narrative.

File extensions may have been used on the data analysis sheets and indicates as follows:

a-File was requantified

b-File was quantified by a second column and detector

r1-File was requantified for the purpose of reissue

🔅 eurofins

Air Toxics

EPA METHOD TO-15 GC/MS FULL SCAN

Lab ID: Date/Time Collected:	SSMP-11770BELDEN-01_070319 1907189-01A 7/3/19 08:42 AM 1 Liter Summa Canister (100% Certified)	Date/Time A Dilution Fac Instrument/F	tor:	7/10/19 11:57 PM 2.58 msdp.i / p071022	
Compound	CAS#	MDL (ug/m3)	LOD (ug/m3)	Rpt. Limit (ug/m3)	Amount (ug/m3)
1,1-Dichloroethene	75-35-4	1.9	4.6	5.1	Not Detected
1,4-Dioxane	123-91-1	2.4	13	18	3.2 J
cis-1,2-Dichloroethene	156-59-2	2.3	4.6	5.1	Not Detected
Tetrachloroethene	127-18-4	1.6	7.8	8.8	14
trans-1,2-Dichloroethe	ne 156-60-5	3.2	4.6	5.1	Not Detected
Trichloroethene	79-01-6	0.91	6.2	6.9	2.6 J
Vinyl Chloride	75-01-4	0.78	3.0	3.3	Not Detected
J = Estimated value. D: Analyte not within th	ne DoD scope of accreditation.				
Surrogates	CAS#			Limits	%Recovery
1,2-Dichloroethane-d4	17060-07-0			70-130	104
4-Bromofluorobenzene	460-00-4			70-130	108
Toluene-d8	2037-26-5			70-130	101

Air Toxics

EPA METHOD TO-15 GC/MS FULL SCAN

Client ID: Lab ID: Date/Time Collected: Media:	SSMP-11770BELDEN-02_070319 1907189-02A 7/3/19 09:15 AM 1 Liter Summa Canister (100% Certified)	Date/Time A Dilution Fac Instrument/F	tor: 2.6	11/19 12:24 AM 64 sdp.i / p071023	
Compound	CAS#	MDL (ug/m3)	LOD (ug/m3)	Rpt. Limit (ug/m3)	Amount (ug/m3)
1,1-Dichloroethene	75-35-4	2.0	4.7	5.2	Not Detected
1,4-Dioxane	123-91-1	2.5	13	19	Not Detected
cis-1,2-Dichloroethen	e 156-59-2	2.4	4.7	5.2	Not Detected
Tetrachloroethene	127-18-4	1.7	8.0	9.0	4.0 J
trans-1,2-Dichloroethe	ene 156-60-5	3.2	4.7	5.2	Not Detected
Trichloroethene	79-01-6	0.93	6.4	7.1	Not Detected
Vinyl Chloride	75-01-4	0.80	3.0	3.4	Not Detected
J = Estimated value. D: Analyte not within	the DoD scope of accreditation.				
Surrogates	CAS#			Limits	%Recovery
1,2-Dichloroethane-d4	17060-07-0			70-130	101
4-Bromofluorobenzen	e 460-00-4			70-130	101
Toluene-d8	2037-26-5			70-130	99

Air Toxics

EPA METHOD TO-15 GC/MS FULL SCAN

Client ID: Lab ID: Date/Time Collected: Media:	: 1907189-03A Dat ime Collected: 7/3/19 09:42 AM Dilu			1907189-03A Date/Time Analyzed: 7/11/19 12:50 AM ne Collected: 7/3/19 09:42 AM Dilution Factor: 2.64			.64	
Compound	CAS#	MDL (ug/m3)	LOD (ug/m3)	Rpt. Limit (ug/m3)	Amount (ug/m3)			
1,1-Dichloroethene	75-35-4	2.0	4.7	5.2	Not Detected			
1,4-Dioxane	123-91-1	2.5	13	19	Not Detected			
cis-1,2-Dichloroethen	e 156-59-2	2.4	4.7	5.2	Not Detected			
Tetrachloroethene	127-18-4	1.7	8.0	9.0	3.8 J			
trans-1,2-Dichloroethe	ene 156-60-5	3.2	4.7	5.2	Not Detected			
Trichloroethene	79-01-6	0.93	6.4	7.1	Not Detected			
Vinyl Chloride	75-01-4	0.80	3.0	3.4	Not Detected			
J = Estimated value. D: Analyte not within	the DoD scope of accreditation.							
Surrogates	CAS#			Limits	%Recovery			
1,2-Dichloroethane-d4	4 17060-07-0			70-130	100			
4-Bromofluorobenzen	e 460-00-4			70-130	93			
Toluene-d8	2037-26-5			70-130	101			

Air Toxics

EPA METHOD TO-15 GC/MS FULL SCAN

Client ID: Lab ID: Date/Time Collected: Media:	SSMP-11770BELDEN-04_070319 1907189-04A 7/3/19 08:52 AM 1 Liter Summa Canister (100% Certified)	Dilution Fac	Date/Time Analyzed:7/11/19 01Dilution Factor:2.52Instrument/Filename:msdp.i / pr		
Compound	CAS#	MDL (ug/m3)	LOD (ug/m3	-	Amount (ug/m3)
1,1-Dichloroethene	75-35-4	1.9	4.5	5.0	Not Detected
1,4-Dioxane	123-91-1	2.4	12	18	Not Detected
cis-1,2-Dichloroethen	e 156-59-2	2.3	4.5	5.0	Not Detected
Tetrachloroethene	127-18-4	1.6	7.7	8.5	2.4 J
trans-1,2-Dichloroethe	ene 156-60-5	3.1	4.5	5.0	Not Detected
Trichloroethene	79-01-6	0.89	6.1	6.8	Not Detected
Vinyl Chloride	75-01-4	0.77	2.9	3.2	Not Detected
J = Estimated value. D: Analyte not within	the DoD scope of accreditation.				
Surrogates	CAS#			Limits	%Recovery
1,2-Dichloroethane-d4	17060-07-0			70-130	103
4-Bromofluorobenzen	e 460-00-4			70-130	101
Toluene-d8	2037-26-5			70-130	101

🔅 eurofins

Air Toxics

EPA METHOD TO-15 GC/MS FULL SCAN

Client ID: SSMP-11770BELDEN-05_070319 Lab ID: 1907189-05A Date/Time Collected: 7/3/19 09:33 AM Media: 1 Liter Summa Canister (100% Certified)		Date/Time A Dilution Fac Instrument/F	tor: 2.4	1/19 01:43 AM .7 dp.i / p071026	
Compound	CAS#	MDL (ug/m3)	LOD (ug/m3)	Rpt. Limit (ug/m3)	Amount (ug/m3)
1,1-Dichloroethene	75-35-4	1.9	4.4	4.9	Not Detected
1,4-Dioxane	123-91-1	2.3	12	18	Not Detected
cis-1,2-Dichloroethen	e 156-59-2	2.2	4.4	4.9	Not Detected
Tetrachloroethene	127-18-4	1.6	7.5	8.4	4.0 J
trans-1,2-Dichloroethe	ene 156-60-5	3.0	4.4	4.9	Not Detected
Trichloroethene	79-01-6	0.87	6.0	6.6	Not Detected
Vinyl Chloride	75-01-4	0.75	2.8	3.2	Not Detected
J = Estimated value. D: Analyte not within	the DoD scope of accreditation.				
Surrogates	CAS#			Limits	%Recovery
1,2-Dichloroethane-d4	4 17060-07-0			70-130	96
4-Bromofluorobenzen	e 460-00-4			70-130	103
Toluene-d8	2037-26-5			70-130	105

🔅 eurofins

Air Toxics

EPA METHOD TO-15 GC/MS FULL SCAN

Client ID:Lab BlankLab ID:1907189-06ADate/Time Collected:NA - Not AppMedia:NA - Not App	Date/Time A Dilution Fac Instrument/F	tor: 1.00	9 01:23 PM / p071006d		
Compound	CAS#	MDL (ug/m3)	LOD (ug/m3)	Rpt. Limit (ug/m3)	Amount (ug/m3)
1,1-Dichloroethene	75-35-4	0.75	1.8	2.0	Not Detected
1,4-Dioxane	123-91-1	0.95	5.0	7.2	Not Detected
cis-1,2-Dichloroethene	156-59-2	0.90	1.8	2.0	Not Detected
Tetrachloroethene	127-18-4	0.64	3.0	3.4	Not Detected
trans-1,2-Dichloroethene	156-60-5	1.2	1.8	2.0	Not Detected
Trichloroethene	79-01-6	0.35	2.4	2.7	Not Detected
Vinyl Chloride	75-01-4	0.30	1.1	1.3	Not Detected
D: Analyte not within the DoD scope	e of accreditation.				
Surrogates	CAS#			Limits	%Recovery
1,2-Dichloroethane-d4	17060-07-0			70-130	100
4-Bromofluorobenzene	460-00-4			70-130	90
Toluene-d8	2037-26-5			70-130	100

EPA METHOD TO-15 GC/MS FULL SCAN

Ford LTP Off-Site Sampling

Air Toxics

Client ID:	CCV		
Lab ID:	1907189-07A	Date/Time Analyzed:	7/10/19 11:33 AM
Date/Time Collected:	NA - Not Applicable	Dilution Factor:	1.00
Media:	NA - Not Applicable	Instrument/Filename:	msdp.i / p071002

Compound	CAS#	%Recovery
1,1-Dichloroethene	75-35-4	101
1,4-Dioxane	123-91-1	104
cis-1,2-Dichloroethene	156-59-2	99
Tetrachloroethene	127-18-4	94
trans-1,2-Dichloroethene	156-60-5	103
Trichloroethene	79-01-6	105
Vinyl Chloride	75-01-4	106

D: Analyte not within the DoD scope of accreditation.

Surrogates	CAS#	Limits	%Recovery
1,2-Dichloroethane-d4	17060-07-0	70-130	103
4-Bromofluorobenzene	460-00-4	70-130	107
Toluene-d8	2037-26-5	70-130	109

EPA METHOD TO-15 GC/MS FULL SCAN

Ford LTP Off-Site Sampling

Client ID:	LCS		
Lab ID:	1907189-08A	Date/Time Analyzed:	7/10/19 11:59 AM
Date/Time Collected:	NA - Not Applicable	Dilution Factor:	1.00
Media:	NA - Not Applicable	Instrument/Filename:	msdp.i / p071003

Compound	CAS#	%Recovery
1,1-Dichloroethene	75-35-4	100
1,4-Dioxane	123-91-1	100
cis-1,2-Dichloroethene	156-59-2	108
Tetrachloroethene	127-18-4	94
trans-1,2-Dichloroethene	156-60-5	87
Trichloroethene	79-01-6	98
Vinyl Chloride	75-01-4	109

D: Analyte not within the DoD scope of accreditation.

Surrogates	CAS#	Limits	%Recovery
1,2-Dichloroethane-d4	17060-07-0	70-130	104
4-Bromofluorobenzene	460-00-4	70-130	106
Toluene-d8	2037-26-5	70-130	104

* % Recovery is calculated using unrounded analytical results.

EPA METHOD TO-15 GC/MS FULL SCAN

Ford LTP Off-Site Sampling

Air Toxics

Client ID:	LCSD		
Lab ID:	1907189-08AA	Date/Time Analyzed:	7/10/19 12:26 PM
Date/Time Collected:	NA - Not Applicable	Dilution Factor:	1.00
Media:	NA - Not Applicable	Instrument/Filename:	msdp.i / p071004

Compound	CAS#	%Recovery
1,1-Dichloroethene	75-35-4	96
1,4-Dioxane	123-91-1	97
cis-1,2-Dichloroethene	156-59-2	107
Tetrachloroethene	127-18-4	90
trans-1,2-Dichloroethene	156-60-5	88
Trichloroethene	79-01-6	96
Vinyl Chloride	75-01-4	107

D: Analyte not within the DoD scope of accreditation.

Surrogates	CAS#	Limits	%Recovery
1,2-Dichloroethane-d4	17060-07-0	70-130	103
4-Bromofluorobenzene	460-00-4	70-130	105
Toluene-d8	2037-26-5	70-130	106

* % Recovery is calculated using unrounded analytical results.

July 15, 2019



Kris Hinskey Arcadis Inc 10559 Citation Ave Suite 100 Brighton, MI 48116

CADENA project ID: E203631 Project: Ford Livonia Transmission Project - OFF-SITE - Soil Gas and Groundwater Project number: MI001454.0002/3/4.00002/2B/3B Client project scope reference: Sample COC only was used to define project analytical requirements. Laboratory: Eurofins Air Toxics - Folsom Laboratory submittal: 1907189 Sample date: 2019-07-03 Report received by CADENA: 2019-07-15 Initial Data Verification completed by CADENA: 2019-07-15

5 Air samples were analyzed for TO-15 parameters.

METHOD BLANKS had detections BELOW the Reporting Limit (RL) as noted below. Client sample results were either nondetect for these analytes or had concentrations greater than 5X the method blank levels so qualification of client sample results was not required: TO-15 - Tetrachloroethylene - no qualifications required for field samples.

Data verification for the report specified above was completed using the Ford Motor Company Environmental Laboratory Technical Specification, the CADENA Standard Operating Procedure for the Verification of Environmental Analytical Data and the associated analytical methods as references for evaluating the batch QC, sample data and report content. The EPA National Functional Guidelines for validating organic and inorganic data were used as guidance when addressing out of control QC results and the associated data qualifiers.

Analytical results reported between RDL and MDL are flagged 'J' and considered estimated values.

The definitions of the qualifiers used for this data package are defined in the analytical report. CADENA valid qualifiers are defined in the table below. To view and download a PDF copy of the laboratory analytical report access the CADENA CLMS at <u>http://clms.cadenaco.com/index.cfm</u>.

Please contact me if you have any questions.

Sincerely,

Jim Tomalia

Project Scientist

CADENA Inc, 1099 Highland Drive, Suite E, Ann Arbor, MI 48108 517-819-0356

CADENA Valid Qualifiers

Valid Qualifiers	Description
<	Less than the reported concentration.
>	Greater than the reported concentration.
В	The analyte / compound was detected in the associated blank. For Organic methods the sample concentration was greater than the RDL and less than 5x (or 10x for common lab contaminates) the blank concentration and is considered non-detect at the reported concentration. For Inorganic methods the sample concentration was greater than the RDL and less than 10x the blank concentration and is considered non-detect at the reported concentration.
Е	The analyte / Compound reported exceeds the calibration range and is considered estimated.
EMPC	Estimated Minimum Potential Contamination - Dioxin/Furan analyses only.
J	Indicates an estimated value. This flag is used either when estimating a concentration for a tentatively identified compound or when the data indicates the presence of an analyte / compound but the result is less than the sample Quantitation limit, but greater than zero. The flag is also used in data validation to indicate a reported value should be considered estimated due to associated quality assurance deficiencies.
J-	The result is an estimated quantity, but the result may be biased low.
JB	NON-DETECT AT THE CONCENTRATION REPORTED AND ESTIMATED
JH	The sample result is considered estimated and is potentially biased high.
JL	The sample result is considered estimated and is potentially biased low.
JUB	NON-DETECT AT THE REPORTING LIMIT AND ESTIMATED
NJ	Tentatively identified compound with approximated concentration.
R	Indicates the value is considered to be unusable. (Note: The analyte / compound may or may not be present.)
TNTC	Too Numerous to Count - Asbestos and Microbiological Results.
U	Indicates that the analyte / compound was analyzed for, but not detected.
UB	The analyte / compound was detected in the associated blank. For Organic methods the sample concentration was less than the RDL and less than $5x$ (or $10x$ for common lab contaminates) the blank concentration and is considered non-detect at the RDL. For Inorganic methods the sample concentration was less than the RDL and less than $10x$ the blank concentration and is considered non-detect at the RDL.
UJ	The analyte / compound was not detected above the reported sample Quantitation limit. However, the Quantitation limit is considered to be approximate due to associated quality assurance results and may or may not represent the actual limit of Quantitation to accurately and precisely report the analyte in the sample.



Ford Motor Company – Livonia Transmission Project

DATA REVIEW

Livonia, Michigan

Volatile Organic Compounds (VOC) TO-15 Analysis

SDG #1907189 CADENA Verification Report: 2019-07-15

Analyses Performed By: Eurofins Air Toxics Folsom, California

Report #34227R Review Level: Tier III Project: 30016346.00003 (MI001454.0004.00002)

SUMMARY

This data quality assessment summarizes the review of Sample Delivery Group (SDG) # 1907189 for samples collected in association with the Ford – Livonia, Michigan site. The review was conducted as a Tier III validation in addition to a verification/Tier II validation review performed by CADENA Inc. and included review of level IV laboratory data package completeness. Only elements of a Tier III validation effort (Tier III includes a detailed review of laboratory raw data to check for errors in calculation, calibration review, internal standard review and compound identification) and omitted deviations from the CADENA verification/Tier II report are documented in this report. Only analytical data associated with constituents of concern were reviewed for this validation. Field documentation was not included in this review. Included with this assessment are the validation annotated sample result sheets, and chain of custody. Analyses were performed on the following samples:

				Sample		Analysis		
SDG	Sample ID	Sample ID Lab ID Matrix Date		Parent Sample	TO-15 (Full Scan)	TO-15 (SIM)	MISC	
	SSMP- 11770BELDEN- 01_070319	1907189-01A	Air	7/3/2019		x		
	SSMP- 11770BELDEN- 02_070319	1907189-02A	Air	7/3/2019		x		
1907189	SSMP- 11770BELDEN- 03_070319	1907189-03A	Air	7/3/2019		x		
	SSMP- 11770BELDEN- 04_070319	1907189-04A	Air	7/3/2019		x		
	SSMP- 11770BELDEN- 05_070319	1907189-05A	Air	7/3/2019		x		

ANALYTICAL DATA PACKAGE DOCUMENTATION

The table below is the evaluation of the data package completeness.

		Reported		Performance Acceptable		Not
	Items Reviewed	No	Yes	No	Yes	Required
1. San	nple receipt condition		Х		Х	
2. Req	uested analyses and sample results		Х		Х	
3. Mas	ster tracking list		Х		Х	
4. Met	hods of analysis		Х		Х	
5. Rep	porting limits		Х		Х	
6. San	nple collection date		Х		Х	
7. Lab	oratory sample received date		Х		Х	
8. San	nple preservation verification (as applicable)		Х		Х	
9. San	nple preparation/extraction/analysis dates		Х		Х	
10. Fully	y executed Chain-of-Custody (COC) form		Х		Х	
	rative summary of Quality Assurance or sample plems provided		х		Х	
12. Data	a Package Completeness and Compliance		Х		Х	

DATA REVIEW

ORGANIC ANALYSIS INTRODUCTION

Analyses were performed according to United States Environmental Protection Agency (USEPA) Method TO-15 (Full Scan). Data were reviewed in accordance with USEPA National Functional Guidelines of October 1999.

The data review process is an evaluation of data on a technical basis rather than a determination of contract compliance. As such, the standards against which the data are being weighed may differ from those specified in the analytical method. It is assumed that the data package represents the best efforts of the laboratory and had already been subjected to adequate and sufficient quality review prior to submission.

During the review process, laboratory qualified and unqualified data are verified against the supporting documentation. Based on this evaluation, qualifier codes may be added, deleted, or modified by the data reviewer. Results are qualified with the following codes in accordance with USEPA National Functional Guidelines:

- Concentration (C) Qualifiers
 - U The analyte was analyzed for but was not detected above the level of the reported sample quantitation limit.
 - B The compound has been found in the sample as well as its associated blank, its presence in the sample may be suspect.
- Quantitation (Q) Qualifiers
 - E The compound was quantitated above the calibration range.
 - D Concentration is based on a diluted sample analysis.
- Validation Qualifiers
 - J The result is an estimated quantity. The associated numerical value is the approximate concentration of the analyte in the sample.
 - UJ The analyte was analyzed for but was not detected. The reported quantitation limit is approximate and may be inaccurate or imprecise.
 - J+ The result is an estimated quantity, but the result may be biased high.
 - J- The result is an estimated quantity, but the result may be biased low.
 - UB Analyte considered non-detect at the listed value due to associated blank contamination.
 - N The analysis indicates the presence of a compound for which there is presumptive evidence to make a tentative identification.
 - R The sample results are rejected.

Two facts should be noted by all data users. First, the "R" flag means that the associated value is unusable. In other words, due to significant quality control (QC) problems, the analysis is invalid and provides no information as to whether the compound is present or not. "R" values should not appear on data tables because they cannot be relied upon, even as a last resort. The second fact to keep in mind is that no compound concentration, even if it has passed all QC tests, is guaranteed to be accurate. Strict QC serves to increase confidence in data but any value potentially contains error.

VOLATILE ORGANIC COMPOUND (VOC) ANALYSES

1. Holding Times

The specified holding times for the following methods are presented in the following table.

Method	Matrix	Holding Time	Preservation	Return Canister Pressure
USEPA TO-15	Air	30 days from collection to analysis (Canister)	Ambient Temperature	< -2" Hg

All samples were analyzed within the specified holding time and canister return pressure / vacuum criteria.

2. Mass Spectrometer Tuning

Mass spectrometer performance was acceptable and all analyses were performed within a 12-hour tune clock.

System performance and column resolution were acceptable.

3. Calibration

Satisfactory instrument calibration is established to ensure that the instrument is capable of producing acceptable quantitative data. An initial calibration demonstrates that the instrument is capable of acceptable performance at the beginning of an experimental sequence. The continuing calibration verifies that the instrument daily performance is satisfactory.

3.1 Initial Calibration

The method specifies percent relative standard deviation (%RSD) and relative response factor (RRF) limits for select compounds only. A technical review of the data applies limits to all compounds with no exceptions.

All target compounds associated with the initial calibration standards must exhibit a %RSD less than the control limit (30%) or a correlation coefficient greater than 0.99 and an RRF value greater than control limit (0.05).

All compounds associated with the initial calibrations were within the specified control limits.

3.2 Continuing Calibration

All target compounds associated with the continuing calibration standard must exhibit a percent difference (%D) less than the control limit (30%) and RRF value greater than control limit (0.05).

All compounds associated with the continuing calibrations were within the specified control limits.

4. Internal Standard Performance

Internal standard performance criteria ensure that the GC/MS sensitivity and response are stable during every sample analysis. The criteria requires the internal standard compounds associated with the VOC exhibit area counts that are not greater than 140% or less than 60% of the area counts of the associated continuing calibration standard.

All internal standard responses were within control limits.

DATA REVIEW

5. Compound Identification

Compounds are identified on the GC/MS by using the analytes relative retention time and ion spectra.

All identified compounds met the specified criteria.

6. Field Duplicate Sample Analysis

The field duplicate analysis is used to assess the precision of the field sampling procedures and analytical method. A control limit of 35% for air matrices is applied to the RPD between the parent sample and the field duplicate. In the instance when the parent and/or duplicate sample concentrations are not greater than five times the RL, a control limit of one times the RL is applied to the difference between the duplicate sample results.

A field duplicate was not performed on a sample location within this SDG.

7. System Performance and Overall Assessment

Overall system performance was acceptable. Other than for those deviations specifically mentioned in this review, the overall data quality is within the guidelines specified in the method.

DATA VALIDATION CHECKLIST FOR VOCs

VOCs: TO-15 (Full Scan)	Reported		Performance Acceptable		Not
	No	Yes	No	Yes	Required
GAS CHROMATOGRAPHY/MASS SPECTROME	FRY (GC/I	MS)			
Tier II Validation					
Canister return pressure (<-2"Hg)		Х		Х	
Tier III Validation		-	!		1
System performance and column resolution		X		X	
Initial calibration %RSDs		Х		Х	
Continuing calibration RRFs		Х		Х	
Continuing calibration %Ds		Х		Х	
Instrument tune and performance check		Х		Х	
Ion abundance criteria for each instrument used		Х		X	
Internal standard		Х		Х	
Field Duplicate Sample RPD					Х
Compound identification and quantitation					
A. Reconstructed ion chromatograms		Х		Х	
B. Quantitation Reports		Х		Х	
C. RT of sample compounds within the established RT windows		X		X	
D. Transcription/calculation errors present		Х		Х	
E. Reporting limits adjusted to reflect sample dilutions		Х		Х	

Notes:

%RSD Relative standard deviation

%R Percent recovery

RPD Relative percent difference

%D Percent difference

VALIDATION PERFORMED BY: Joseph C. Houser

SIGNATURE:


Jough c. House

DATE: September 27, 2019


PEER REVIEW: Dennis Capria

DATE: October 4, 2019

CHAIN OF CUSTODY CORRECTED SAMPLE ANALYSIS DATA SHEETS



NO CORRECTIONS/QUALIFERS ADDED TO SAMPLE ANALYSIS DATA SHEETS



🔅 eurofins

Air Toxics

EPA METHOD TO-15 GC/MS FULL SCAN

Lab ID: Date/Time Collected:	SSMP-11770BELDEN-01_070319 1907189-01A 7/3/19 08:42 AM 1 Liter Summa Canister (100% Certified)	Date/Time Analyzed:7/10/19 11:57 PMDilution Factor:2.58Instrument/Filename:msdp.i / p071022			
Compound	CAS#	MDL (ug/m3)	LOD (ug/m3)	Rpt. Limit (ug/m3)	Amount (ug/m3)
1,1-Dichloroethene	75-35-4	1.9	4.6	5.1	Not Detected
1,4-Dioxane	123-91-1	2.4	13	18	3.2 J
cis-1,2-Dichloroethene	156-59-2	2.3	4.6	5.1	Not Detected
Tetrachloroethene	127-18-4	1.6	7.8	8.8	14
trans-1,2-Dichloroether	ne 156-60-5	3.2	4.6	5.1	Not Detected
Trichloroethene	79-01-6	0.91	6.2	6.9	2.6 J
Vinyl Chloride	75-01-4	0.78	3.0	3.3	Not Detected
J = Estimated value. D: Analyte not within th	ne DoD scope of accreditation.				
Surrogates	CAS#			Limits	%Recovery
1,2-Dichloroethane-d4	17060-07-0			70-130	104
4-Bromofluorobenzene	460-00-4			70-130	108
Toluene-d8	2037-26-5			70-130	101

Air Toxics

EPA METHOD TO-15 GC/MS FULL SCAN

Client ID: Lab ID: Date/Time Collected: Media:	SSMP-11770BELDEN-02_070319 1907189-02A 7/3/19 09:15 AM 1 Liter Summa Canister (100% Certified)	Date/Time A Dilution Fac Instrument/F	tor: 2.6	7/11/19 12:24 AM 2.64 msdp.i / p071023		
Compound	CAS#	MDL (ug/m3)	LOD (ug/m3)	Rpt. Limit (ug/m3)	Amount (ug/m3)	
1,1-Dichloroethene	75-35-4	2.0	4.7	5.2	Not Detected	
1,4-Dioxane	123-91-1	2.5	13	19	Not Detected	
cis-1,2-Dichloroethen	e 156-59-2	2.4	4.7	5.2	Not Detected	
Tetrachloroethene	127-18-4	1.7	8.0	9.0	4.0 J	
trans-1,2-Dichloroethe	ene 156-60-5	3.2	4.7	5.2	Not Detected	
Trichloroethene	79-01-6	0.93	6.4	7.1	Not Detected	
Vinyl Chloride	75-01-4	0.80	3.0	3.4	Not Detected	
J = Estimated value. D: Analyte not within	the DoD scope of accreditation.					
Surrogates	CAS#			Limits	%Recovery	
1,2-Dichloroethane-d4	17060-07-0			70-130	101	
4-Bromofluorobenzen	e 460-00-4			70-130	101	
Toluene-d8	2037-26-5			70-130	99	

Air Toxics

EPA METHOD TO-15 GC/MS FULL SCAN

Client ID: Lab ID: Date/Time Collected: Media:	SSMP-11770BELDEN-03_070319 1907189-03A 7/3/19 09:42 AM 1 Liter Summa Canister (100% Certified)	Date/Time A Dilution Fac Instrument/F	t or: 2	/11/19 12:50 AM .64 nsdp.i / p071024			
Compound	CAS#	MDL (ug/m3)	LOD (ug/m3)	Rpt. Limit (ug/m3)	Amount (ug/m3)		
1,1-Dichloroethene	75-35-4	2.0	4.7	5.2	Not Detected		
1,4-Dioxane	123-91-1	2.5	13	19	Not Detected		
cis-1,2-Dichloroethen	e 156-59-2	2.4	4.7	5.2	Not Detected		
Tetrachloroethene	127-18-4	1.7	8.0	9.0	3.8 J		
trans-1,2-Dichloroethe	ene 156-60-5	3.2	4.7	5.2	Not Detected		
Trichloroethene	79-01-6	0.93	6.4	7.1	Not Detected		
Vinyl Chloride	75-01-4	0.80	3.0	3.4	Not Detected		
J = Estimated value. D: Analyte not within	the DoD scope of accreditation.						
Surrogates	CAS#			Limits	%Recovery		
1,2-Dichloroethane-d4	4 17060-07-0			70-130	100		
4-Bromofluorobenzen	e 460-00-4			70-130	93		
Toluene-d8	2037-26-5			70-130	101		

Air Toxics

EPA METHOD TO-15 GC/MS FULL SCAN

Client ID: Lab ID: Date/Time Collected: Media:	SSMP-11770BELDEN-04_070319 1907189-04A 7/3/19 08:52 AM 1 Liter Summa Canister (100% Certified)	Date/Time A Dilution Fac Instrument/F	tor:	7/11/19 01:16 AM 2.52 msdp.i / p071025	
Compound	CAS#	MDL (ug/m3)	LOD (ug/m3	-	Amount (ug/m3)
1,1-Dichloroethene	75-35-4	1.9	4.5	5.0	Not Detected
1,4-Dioxane	123-91-1	2.4	12	18	Not Detected
cis-1,2-Dichloroethen	e 156-59-2	2.3	4.5	5.0	Not Detected
Tetrachloroethene	127-18-4	1.6	7.7	8.5	2.4 J
trans-1,2-Dichloroethe	ene 156-60-5	3.1	4.5	5.0	Not Detected
Trichloroethene	79-01-6	0.89	6.1	6.8	Not Detected
Vinyl Chloride	75-01-4	0.77	2.9	3.2	Not Detected
J = Estimated value. D: Analyte not within	the DoD scope of accreditation.				
Surrogates	CAS#			Limits	%Recovery
1,2-Dichloroethane-d4	17060-07-0			70-130	103
4-Bromofluorobenzen	e 460-00-4			70-130	101
Toluene-d8	2037-26-5			70-130	101

🔅 eurofins

Air Toxics

EPA METHOD TO-15 GC/MS FULL SCAN

Client ID: Lab ID: Date/Time Collected: Media:	SSMP-11770BELDEN-05_070319 1907189-05A 7/3/19 09:33 AM 1 Liter Summa Canister (100% Certified)	Date/Time A Dilution Fac Instrument/F	tor: 2.4	/11/19 01:43 AM .47 nsdp.i / p071026		
Compound	CAS#	MDL (ug/m3)	LOD (ug/m3)	Rpt. Limit (ug/m3)	Amount (ug/m3)	
1,1-Dichloroethene	75-35-4	1.9	4.4	4.9	Not Detected	
1,4-Dioxane	123-91-1	2.3	12	18	Not Detected	
cis-1,2-Dichloroethen	e 156-59-2	2.2	4.4	4.9	Not Detected	
Tetrachloroethene	127-18-4	1.6	7.5	8.4	4.0 J	
trans-1,2-Dichloroethe	ene 156-60-5	3.0	4.4	4.9	Not Detected	
Trichloroethene	79-01-6	0.87	6.0	6.6	Not Detected	
Vinyl Chloride	75-01-4	0.75	2.8	3.2	Not Detected	
J = Estimated value. D: Analyte not within	the DoD scope of accreditation.					
Surrogates	CAS#			Limits	%Recovery	
1,2-Dichloroethane-d4	4 17060-07-0			70-130	96	
4-Bromofluorobenzen	e 460-00-4			70-130	103	
Toluene-d8	2037-26-5			70-130	105	

						s Request /Canister C For Laboratory Use Only	nain of Custody						
					PID:	Norkorder # 19(7189				Page	_1_ of _1_	
180 Blue Ravine Rd. Suite E Phone (800) 985-5955; Fax													
Client: Arcadis		PID:							:	ในกลา	ound Time (Rush surcha	amas may annivi	
Project Name: Ford LTP	Off-Site Sampling				Our sist last with a li		4 DOE		- - -	1 4411441		(Bee well should	
Project Manager, Kris Hinst Sampler, Seth Tum		P.O#	Mi001454.0003.000	001		E, TCE and VC. Subm	,1-DCE, cis-1,2-DCE, tri it results through Caden: . Level IV Reporting				5 Day Turnaround	Time	
Site Name: 11770 BE	LDEN								Car	nister Vacuum/Pre	ssure	Requested Analyses	
		1.01.11			Start Sampli	ng Information	Stop Sampling	Information			Lab Use Only	CONTRACTOR INVESTOR	
Lab ID	Sample Identificat	tion	Canister #	Flow Controller #	Date	Time	Date	Time	Initial (in Hg)	Final (in Hg)		t (psig) N2 / He Notes)	
oi A	SSMP-11770BELDEN-0		0000003247	23546	07/03/2019	08:30	07/03/2019	08:42	-29.5	-6		×	· · ·
53Å	SSMP-11770BELDEN-0	-	11.2836	24150	07/03/2019	09:05	07/03/2019	09:15	-28.5	-6		×	
US 47	SSMP-11770BELDEN-0 SSMP-11770BELDEN-0		1L3103	24145	07/03/2019	09:29 08:39	07/03/2019	09:42	-29.5	-6		×	
04A 05A	SSMP-11770BELDEN-0		1L1967 1L3872	23549 23409	07/03/2019 07/03/2019	09:21 1 1/1	07/03/2019	08:52 09:33	-29.5	-5		/	
Relinquished by: (Signature/A	<i>EN r</i>	Ullaur /	Accadis	Date 7/5/19	Time 14:30	D Relieved	Grids/2019		200	- A-11	Date 1(001	I'd Time rell	
Relinquished by: (Signature/A		/ www.	man .	Date	Time	T	by: (Signature/Affiliation			MIC	Date		· • • •
Relinquished by: (Signature/A				Date	Time		by: (Signature/Affiliation				Date	Time	
Shipper Name:	edsx		Custody Seals Intar	 	(Yes)	Lab Use Only No			None				

Sample Transportation Notice: Relinquishing signature on this document indicates that samples are shipped in compliance With all applicable local. State. Federal, and international laws, regulations, and ordinances of any kind. Relinquishing signature also indicates agreement to hold harmless, defend, and indemnify Eurofins Air Toxics against any claim, demand, or action, of any kind, related to the collection, handling, of shipping of samples. D.O.T Hotline (800) 467-4922



7/15/2019 Mr. Jim Tomalia Arcadis U.S., Inc. 28550 Cabot Dr. Suite 500 Novi MI 48377

Project Name: Ford LTP Off-Site Sampling Project #: Workorder #: 1907190

Dear Mr. Jim Tomalia

The following report includes the data for the above referenced project for sample(s) received on 7/9/2019 at Air Toxics Ltd.

The data and associated QC analyzed by Modified TO-15 are compliant with the project requirements or laboratory criteria with the exception of the deviations noted in the attached case narrative.

Thank you for choosing Eurofins Air Toxics Inc. for your air analysis needs. Eurofins Air Toxics Inc. is committed to providing accurate data of the highest quality. Please feel free to contact the Project Manager: Ausha Scott at 916-985-1000 if you have any questions regarding the data in this report.

Regards,

Scott

Ausha Scott Project Manager

A Eurofins Lancaster Laboratories Company

180 Blue Ravine Road, Suite B Folsom, CA 95630



WORK ORDER #: 1907190

Work Order Summary

CLIENT:	Mr. Jim Tomalia Arcadis U.S., Inc. 28550 Cabot Dr. Suite 500 Novi, MI 48377	BILL TO:	Accounts Payable Arcadis U.S., Inc. 630 Plaza Drive Suite 600 Highlands Ranch, CO 80129
PHONE:	517-819-0356	P.O. #	MI001454.0003.00001
FAX:		PROJECT #	Ford LTP Off-Site Sampling
DATE RECEIVED: DATE COMPLETED:	07/09/2019 07/15/2019	CONTACT:	Ausha Scott

			RECEIPT	FINAL
FRACTION #	NAME	<u>TEST</u>	VAC./PRES.	PRESSURE
01A	IAF-11770BELDEN-03_070319	Modified TO-15	6.7 "Hg	4.9 psi
02A	IAF-11770BELDEN-02_070319	Modified TO-15	7.8 "Hg	5.6 psi
03A	AA-11770BELDEN-01_070319	Modified TO-15	8.2 "Hg	5.1 psi
04A	IAF-11770BELDEN-01_070319	Modified TO-15	7.8 "Hg	5.2 psi
05A	Lab Blank	Modified TO-15	NA	NA
06A	CCV	Modified TO-15	NA	NA
07A	LCS	Modified TO-15	NA	NA
07AA	LCSD	Modified TO-15	NA	NA

CERTIFIED BY:

lau end

DATE: 07/15/19

DECEIDT

ETNIA I

Technical Director

Certification numbers: AZ Licensure AZ0775, FL NELAP - E8 , LA NELAP - 02089, NH NELAP - 209218, NJ NELAP - CA016, NY NELAP - 11291, TX NELAP - T104704434-18-13, UT NELAP CA009332018-10, VA NELAP - 9505, WA NELAP - C935 Name of Accreditation Body: NELAP/ORELAP (Oregon Environmental Laboratory Accreditation Program) Accreditation number: CA300005-011, Effective date: 10/18/2018, Expiration date: 10/17/2019. Eurofins Air Toxics LLC. certifies that the test results contained in this report meet all requirements of the NELAC standards

> This report shall not be reproduced, except in full, without the written approval of Eurofins Air Toxics LLC. 180 BLUE RAVINE ROAD, SUITE B FOLSOM, CA - 95630 (916) 985-1000. (800) 985-5955. FAX (916) 985-1020

> > Page 2 of 12

LABORATORY NARRATIVE Modified TO-15 Arcadis U.S., Inc. Workorder# 1907190

Four 6 Liter Summa Canister (100% Cert Ambient) samples were received on July 09, 2019. The laboratory performed analysis via modified EPA Method TO-15 using GC/MS in the full scan mode.

This workorder was independently validated prior to submittal using 'USEPA National Functional Guidelines' as generally applied to the analysis of volatile organic compounds in air. A rules-based, logic driven, independent validation engine was employed to assess completeness, evaluate pass/fail of relevant project quality control requirements and verification of all quantified amounts.

Method modifications taken to run these samples are summarized in the table below. Specific project requirements may over-ride the ATL modifications.

Requirement	TO-15	ATL Modifications
Initial Calibration	<pre><!--=30% RSD with 2 compounds allowed out to < 40% RSD</pre--></pre>	=30% RSD with 4 compounds allowed out to < 40% RSD</td
Blank and standards	Zero Air	UHP Nitrogen provides a higher purity gas matrix than zero air

Receiving Notes

🛟 eurofins

There were no receiving discrepancies.

Analytical Notes

As per client project requirements, the laboratory has reported estimated values for target compound hits that are below the Reporting Limit but greater than the Method Detection Limit. Concentrations that are below the level at which the canister was certified may be false positives.

Definition of Data Qualifying Flags

Eight qualifiers may have been used on the data analysis sheets and indicates as follows:

B - Compound present in laboratory blank greater than reporting limit (background subtraction not performed).

- J Estimated value.
- E Exceeds instrument calibration range.
- S Saturated peak.
- Q Exceeds quality control limits.

U - Compound analyzed for but not detected above the reporting limit, LOD, or MDL value. See data page for project specific U-flag definition.

UJ- Non-detected compound associated with low bias in the CCV

N - The identification is based on presumptive evidence.

File extensions may have been used on the data analysis sheets and indicates as follows:

a-File was requantified



b-File was quantified by a second column and detector r1-File was requantified for the purpose of reissue

🔅 eurofins

Air Toxics

MODIFIED EPA METHOD TO-15 GC/MS FULL SCAN

Client ID: Lab ID: Date/Time Collected: Media:	IAF-11770BELDEN-03_070319 1907190-01A 7/3/19 03:35 PM 6 Liter Summa Canister (100% Cert Ambier	Date/Time An Dilution Fact Instrument/F	tor:	7/10/19 12:55 PM 1.72 msd21.i / 21071007	
Compound	CAS#	MDL (ug/m3)	LOD (ug/m3)	Rpt. Limit (ug/m3)	Amount (ug/m3)
1,1-Dichloroethene	75-35-4	0.25	0.64	0.68	Not Detected
1,4-Dioxane	123-91-1	0.10	0.58	0.62	0.44 J
cis-1,2-Dichloroethene	e 156-59-2	0.25	0.64	0.68	Not Detected
Tetrachloroethene	127-18-4	0.62	1.1	1.2	Not Detected
trans-1,2-Dichloroethe	ene 156-60-5	0.35	0.64	0.68	Not Detected
Trichloroethene	79-01-6	0.21	0.87	0.92	Not Detected
Vinyl Chloride	75-01-4	0.18	0.41	0.44	Not Detected
J = Estimated value. D: Analyte not within	the DoD scope of accreditation.				
Surrogates	CAS#			Limits	%Recovery
1,2-Dichloroethane-d4	17060-07-0			70-130	111
4-Bromofluorobenzen	e 460-00-4			70-130	98
Toluene-d8	2037-26-5			70-130	98

🔅 eurofins

Air Toxics

MODIFIED EPA METHOD TO-15 GC/MS FULL SCAN

Client ID: Lab ID: Date/Time Collected: Media:	IAF-11770BELDEN-02_070319 1907190-02A 7/3/19 03:32 PM 6 Liter Summa Canister (100% Cert Ambier	Date/Time An Dilution Fact Instrument/F	or:	7/10/19 01:31 PM 1.86 msd21.i / 21071008		
Compound	CAS#	MDL (ug/m3)	LOD (ug/m3)	Rpt. Limit (ug/m3)	Amount (ug/m3)	
1,1-Dichloroethene	75-35-4	0.27	0.69	0.74	Not Detected	
1,4-Dioxane	123-91-1	0.11	0.63	0.67	0.42 J	
cis-1,2-Dichloroethen	e 156-59-2	0.27	0.69	0.74	Not Detected	
Tetrachloroethene	127-18-4	0.68	1.2	1.3	1.3	
trans-1,2-Dichloroethe	ene 156-60-5	0.38	0.69	0.74	Not Detected	
Trichloroethene	79-01-6	0.22	0.94	1.0	0.24 J	
Vinyl Chloride	75-01-4	0.19	0.45	0.48	Not Detected	
J = Estimated value. D: Analyte not within	the DoD scope of accreditation.					
Surrogates	CAS#			Limits	%Recovery	
1,2-Dichloroethane-d4	4 17060-07-0			70-130	108	
4-Bromofluorobenzen	e 460-00-4			70-130	94	
Toluene-d8	2037-26-5			70-130	95	

🔅 eurofins

Air Toxics

MODIFIED EPA METHOD TO-15 GC/MS FULL SCAN

Client ID: Lab ID: Date/Time Collected: Media:	AA-11770BELDEN-01_070319 1907190-03A 7/3/19 04:03 PM 6 Liter Summa Canister (100% Cert Ambier	Date/Time An Dilution Fact Instrument/F	tor:	10/19 02:11 PM 85 sd21.i / 21071009	
Compound	CAS#	MDL (ug/m3)	LOD (ug/m3)	Rpt. Limit (ug/m3)	Amount (ug/m3)
1,1-Dichloroethene	75-35-4	0.27	0.69	0.73	Not Detected
1,4-Dioxane	123-91-1	0.11	0.63	0.67	0.14 J
cis-1,2-Dichloroethen	e 156-59-2	0.26	0.69	0.73	Not Detected
Tetrachloroethene	127-18-4	0.67	1.2	1.2	Not Detected
trans-1,2-Dichloroethe	ene 156-60-5	0.38	0.69	0.73	Not Detected
Trichloroethene	79-01-6	0.22	0.93	0.99	Not Detected
Vinyl Chloride	75-01-4	0.19	0.44	0.47	Not Detected
J = Estimated value. D: Analyte not within	the DoD scope of accreditation.				
Surrogates	CAS#			Limits	%Recovery
1,2-Dichloroethane-d4	4 17060-07-0			70-130	120
4-Bromofluorobenzen	e 460-00-4			70-130	101
Toluene-d8	2037-26-5			70-130	100

🛟 eurofins |

Air Toxics

MODIFIED EPA METHOD TO-15 GC/MS FULL SCAN

Client ID: Lab ID: Date/Time Collected: Media:	IAF-11770BELDEN-01_070319 1907190-04A 7/3/19 03:30 PM 6 Liter Summa Canister (100% Cert Ambier	Dilution Fact	Date/Time Analyzed: 7/10/19 02:47 PM Dilution Factor: 1.82 Instrument/Filename: msd21.i / 21071010		
Compound	CAS#	MDL (ug/m3)	LOD (ug/m3)	Rpt. Limit (ug/m3)	Amount (ug/m3)
1,1-Dichloroethene	75-35-4	0.26	0.68	0.72	Not Detected
1,4-Dioxane	123-91-1	0.11	0.62	0.66	0.34 J
cis-1,2-Dichloroethene	e 156-59-2	0.26	0.68	0.72	Not Detected
Tetrachloroethene	127-18-4	0.66	1.2	1.2	Not Detected
trans-1,2-Dichloroethe	ene 156-60-5	0.37	0.68	0.72	Not Detected
Trichloroethene	79-01-6	0.22	0.92	0.98	Not Detected
Vinyl Chloride	75-01-4	0.19	0.44	0.46	Not Detected
J = Estimated value. D: Analyte not within t	the DoD scope of accreditation.				
Surrogates	CAS#			Limits	%Recovery
1,2-Dichloroethane-d4	4 17060-07-0			70-130	107
4-Bromofluorobenzen	e 460-00-4			70-130	100
Toluene-d8	2037-26-5			70-130	98

🔅 eurofins

Air Toxics

MODIFIED EPA METHOD TO-15 GC/MS FULL SCAN

Client ID:Lab BlankLab ID:1907190-05ADate/Time Collected:NA - Not ApplicableMedia:NA - Not Applicable		Date/Time Analyzed:7/10/19 11:30 AMDilution Factor:1.00Instrument/Filename:msd21.i / 21071006a			
Compound	CAS#	MDL (ug/m3)	LOD (ug/m3)	Rpt. Limit (ug/m3)	Amount (ug/m3)
1,1-Dichloroethene	75-35-4	0.14	0.37	0.40	Not Detected
1,4-Dioxane	123-91-1	0.060	0.34	0.36	Not Detected
cis-1,2-Dichloroethene	156-59-2	0.14	0.37	0.40	Not Detected
Tetrachloroethene	127-18-4	0.36	0.64	0.68	Not Detected
trans-1,2-Dichloroethene	156-60-5	0.20	0.37	0.40	Not Detected
Trichloroethene	79-01-6	0.12	0.50	0.54	Not Detected
Vinyl Chloride	75-01-4	0.10	0.24	0.26	Not Detected
D: Analyte not within the DoD scope	e of accreditation.				
Surrogates	CAS#			Limits	%Recovery
1,2-Dichloroethane-d4	17060-07-0			70-130	114
4-Bromofluorobenzene	460-00-4			70-130	102
Toluene-d8	2037-26-5			70-130	98

🛟 eurofins

Air Toxics

MODIFIED EPA METHOD TO-15 GC/MS FULL SCAN

Ford LTP Off-Site Sampling

Г

Client ID:	CCV		
Lab ID:	1907190-06A	Date/Time Analyzed:	7/10/19 08:58 AM
Date/Time Collected:	NA - Not Applicable	Dilution Factor:	1.00
Media:	NA - Not Applicable	Instrument/Filename:	msd21.i / 21071002

Compound	CAS#	%Recovery
1,1-Dichloroethene	75-35-4	94
1,4-Dioxane	123-91-1	95
cis-1,2-Dichloroethene	156-59-2	99
Tetrachloroethene	127-18-4	97
trans-1,2-Dichloroethene	156-60-5	100
Trichloroethene	79-01-6	102
Vinyl Chloride	75-01-4	94

D: Analyte not within the DoD scope of accreditation.

Surrogates	CAS#	Limits	%Recovery
1,2-Dichloroethane-d4	17060-07-0	70-130	101
4-Bromofluorobenzene	460-00-4	70-130	99
Toluene-d8	2037-26-5	70-130	104

🛟 eurofins

Air Toxics

MODIFIED EPA METHOD TO-15 GC/MS FULL SCAN

Ford LTP Off-Site Sampling

Client ID:	LCS		
Lab ID:	1907190-07A	Date/Time Analyzed:	7/10/19 09:44 AM
Date/Time Collected:	NA - Not Applicable	Dilution Factor:	1.00
Media:	NA - Not Applicable	Instrument/Filename:	msd21.i / 21071003

Compound	CAS#	%Recovery
1,1-Dichloroethene	75-35-4	94
1,4-Dioxane	123-91-1	99
cis-1,2-Dichloroethene	156-59-2	106
Tetrachloroethene	127-18-4	102
trans-1,2-Dichloroethene	156-60-5	85
Trichloroethene	79-01-6	102
Vinyl Chloride	75-01-4	96

D: Analyte not within the DoD scope of accreditation.

Surrogates	CAS#	Limits	%Recovery
1,2-Dichloroethane-d4	17060-07-0	70-130	100
4-Bromofluorobenzene	460-00-4	70-130	100
Toluene-d8	2037-26-5	70-130	104

* % Recovery is calculated using unrounded analytical results.

🛟 eurofins

Air Toxics

MODIFIED EPA METHOD TO-15 GC/MS FULL SCAN

Ford LTP Off-Site Sampling

Г

Client ID:	LCSD		
Lab ID:	1907190-07AA	Date/Time Analyzed:	7/10/19 10:19 AM
Date/Time Collected	NA - Not Applicable	Dilution Factor:	1.00
Media:	NA - Not Applicable	Instrument/Filename:	msd21.i / 21071004

Compound	CAS#	%Recovery
1,1-Dichloroethene	75-35-4	94
1,4-Dioxane	123-91-1	100
cis-1,2-Dichloroethene	156-59-2	104
Tetrachloroethene	127-18-4	106
trans-1,2-Dichloroethene	156-60-5	84
Trichloroethene	79-01-6	102
Vinyl Chloride	75-01-4	96

D: Analyte not within the DoD scope of accreditation.

Surrogates	CAS#	Limits	%Recovery
1,2-Dichloroethane-d4	17060-07-0	70-130	100
4-Bromofluorobenzene	460-00-4	70-130	102
Toluene-d8	2037-26-5	70-130	101

* % Recovery is calculated using unrounded analytical results.

July 16, 2019



Kris Hinskey Arcadis Inc 10559 Citation Ave Suite 100 Brighton, MI 48116

CADENA project ID: E203631 Project: Ford Livonia Transmission Project - OFF-SITE - Soil Gas and Groundwater Project number: MI001454.0002/3/4.00002/2B/3B Client project scope reference: Sample COC only was used to define project analytical requirements. Laboratory: Eurofins Air Toxics - Folsom Laboratory submittal: 1907190 Sample date: 2019-07-03 Report received by CADENA: 2019-07-15 Initial Data Verification completed by CADENA: 2019-07-16

4 Air samples were analyzed for TO-15 parameters.

There were no significant QC anomalies or exceptions to report.

Data verification for the report specified above was completed using the Ford Motor Company Environmental Laboratory Technical Specification, the CADENA Standard Operating Procedure for the Verification of Environmental Analytical Data and the associated analytical methods as references for evaluating the batch QC, sample data and report content. The EPA National Functional Guidelines for validating organic and inorganic data were used as guidance when addressing out of control QC results and the associated data qualifiers.

Analytical results reported between RDL and MDL are flagged 'J' and considered estimated values.

The definitions of the qualifiers used for this data package are defined in the analytical report. CADENA valid qualifiers are defined in the table below. To view and download a PDF copy of the laboratory analytical report access the CADENA CLMS at http://clms.cadenaco.com/index.cfm.

Please contact me if you have any questions.

Sincerely,

Jim Tomalia

Project Scientist

CADENA Inc, 1099 Highland Drive, Suite E, Ann Arbor, MI 48108 517-819-0356

CADENA Valid Qualifiers

Valid Qualifiers	Description
<	Less than the reported concentration.
>	Greater than the reported concentration.
В	The analyte / compound was detected in the associated blank. For Organic methods the sample concentration was greater than the RDL and less than $5x$ (or $10x$ for common lab contaminates) the blank concentration and is considered non-detect at the reported concentration. For Inorganic methods the sample concentration was greater than the RDL and less than $10x$ the blank concentration and is considered non-detect at the reported concentration.
Е	The analyte / Compound reported exceeds the calibration range and is considered estimated.
EMPC	Estimated Minimum Potential Contamination - Dioxin/Furan analyses only.
J	Indicates an estimated value. This flag is used either when estimating a concentration for a tentatively identified compound or when the data indicates the presence of an analyte / compound but the result is less than the sample Quantitation limit, but greater than zero. The flag is also used in data validation to indicate a reported value should be considered estimated due to associated quality assurance deficiencies.
J-	The result is an estimated quantity, but the result may be biased low.
JB	NON-DETECT AT THE CONCENTRATION REPORTED AND ESTIMATED
JH	The sample result is considered estimated and is potentially biased high.
JL	The sample result is considered estimated and is potentially biased low.
JUB	NON-DETECT AT THE REPORTING LIMIT AND ESTIMATED
NJ	Tentatively identified compound with approximated concentration.
R	Indicates the value is considered to be unusable. (Note: The analyte / compound may or may not be present.)
TNTC	Too Numerous to Count - Asbestos and Microbiological Results.
U	Indicates that the analyte / compound was analyzed for, but not detected.
UB	The analyte / compound was detected in the associated blank. For Organic methods the sample concentration was less than the RDL and less than $5x$ (or $10x$ for common lab contaminates) the blank concentration and is considered non-detect at the RDL. For Inorganic methods the sample concentration was less than the RDL and less than $10x$ the blank concentration and is considered non-detect at the RDL.
UJ	The analyte / compound was not detected above the reported sample Quantitation limit. However, the Quantitation limit is considered to be approximate due to associated quality assurance results and may or may not represent the actual limit of Quantitation to accurately and precisely report the analyte in the sample.



Ford Motor Company – Livonia Transmission Project

DATA REVIEW

Livonia, Michigan

Volatile Organic Compounds (VOC) TO-15 Analysis

SDG #1907190 CADENA Verification Report: 2019-07-16

Analyses Performed By: Eurofins Air Toxics Folsom, California

Report #34228R Review Level: Tier III Project: 30016346.00003 (MI001454.0004.00002)

SUMMARY

This data quality assessment summarizes the review of Sample Delivery Group (SDG) # 1907190 for samples collected in association with the Ford – Livonia, Michigan site. The review was conducted as a Tier III validation in addition to a verification/Tier II validation review performed by CADENA Inc. and included review of level IV laboratory data package completeness. Only elements of a Tier III validation effort (Tier III includes a detailed review of laboratory raw data to check for errors in calculation, calibration review, internal standard review and compound identification) and omitted deviations from the CADENA verification/Tier II report are documented in this report. Only analytical data associated with constituents of concern were reviewed for this validation. Field documentation was not included in this review. Included with this assessment are the validation annotated sample result sheets, and chain of custody. Analyses were performed on the following samples:

	Sample			Analysis				
SDG	Sample ID	Lab ID	Matrix	Collection Date	Parent Sample	TO-15 (Full Scan)	TO-15 (SIM)	MISC
	IAF-11770BELDEN- 03_070319	1907190-01A	Air	7/3/2019		x		
	IAF-11770BELDEN- 02_070319	1907190-02A	Air	7/3/2019		x		
1907190	AA-11770BELDEN- 01_070319	1907190-03A	Air	7/3/2019		x		
	IAF-11770BELDEN- 01_070319	1907190-04A	Air	7/3/2019		x		

ANALYTICAL DATA PACKAGE DOCUMENTATION

The table below is the evaluation of the data package completeness.

		Rep	orted	Performance Acceptable		Not
	Items Reviewed	No	Yes	No	Yes	Required
1. San	nple receipt condition		Х		Х	
2. Rec	quested analyses and sample results		Х		Х	
3. Mas	ster tracking list		Х		Х	
4. Met	hods of analysis		Х		Х	
5. Rep	porting limits		Х		Х	
6. San	nple collection date		Х		Х	
7. Lab	oratory sample received date		Х		Х	
8. San	nple preservation verification (as applicable)		Х		Х	
9. San	nple preparation/extraction/analysis dates		Х		Х	
10. Full	y executed Chain-of-Custody (COC) form		Х		Х	
	rative summary of Quality Assurance or sample blems provided		х		Х	
12. Data	a Package Completeness and Compliance		Х		Х	

DATA REVIEW

ORGANIC ANALYSIS INTRODUCTION

Analyses were performed according to United States Environmental Protection Agency (USEPA) Method TO-15 (Full Scan). Data were reviewed in accordance with USEPA National Functional Guidelines of October 1999.

The data review process is an evaluation of data on a technical basis rather than a determination of contract compliance. As such, the standards against which the data are being weighed may differ from those specified in the analytical method. It is assumed that the data package represents the best efforts of the laboratory and had already been subjected to adequate and sufficient quality review prior to submission.

During the review process, laboratory qualified and unqualified data are verified against the supporting documentation. Based on this evaluation, qualifier codes may be added, deleted, or modified by the data reviewer. Results are qualified with the following codes in accordance with USEPA National Functional Guidelines:

- Concentration (C) Qualifiers
 - U The analyte was analyzed for but was not detected above the level of the reported sample quantitation limit.
 - B The compound has been found in the sample as well as its associated blank, its presence in the sample may be suspect.
- Quantitation (Q) Qualifiers
 - E The compound was quantitated above the calibration range.
 - D Concentration is based on a diluted sample analysis.
- Validation Qualifiers
 - J The result is an estimated quantity. The associated numerical value is the approximate concentration of the analyte in the sample.
 - UJ The analyte was analyzed for but was not detected. The reported quantitation limit is approximate and may be inaccurate or imprecise.
 - J+ The result is an estimated quantity, but the result may be biased high.
 - J- The result is an estimated quantity, but the result may be biased low.
 - UB Analyte considered non-detect at the listed value due to associated blank contamination.
 - N The analysis indicates the presence of a compound for which there is presumptive evidence to make a tentative identification.
 - R The sample results are rejected.

Two facts should be noted by all data users. First, the "R" flag means that the associated value is unusable. In other words, due to significant quality control (QC) problems, the analysis is invalid and provides no information as to whether the compound is present or not. "R" values should not appear on data tables because they cannot be relied upon, even as a last resort. The second fact to keep in mind is that no compound concentration, even if it has passed all QC tests, is guaranteed to be accurate. Strict QC serves to increase confidence in data but any value potentially contains error.

VOLATILE ORGANIC COMPOUND (VOC) ANALYSES

1. Holding Times

The specified holding times for the following methods are presented in the following table.

Method	Matrix	Holding Time	Preservation	Return Canister Pressure
USEPA TO-15	Air	30 days from collection to analysis (Canister)	Ambient Temperature	< -2" Hg

All samples were analyzed within the specified holding time and canister return pressure / vacuum criteria.

2. Mass Spectrometer Tuning

Mass spectrometer performance was acceptable and all analyses were performed within a 12-hour tune clock.

System performance and column resolution were acceptable.

3. Calibration

Satisfactory instrument calibration is established to ensure that the instrument is capable of producing acceptable quantitative data. An initial calibration demonstrates that the instrument is capable of acceptable performance at the beginning of an experimental sequence. The continuing calibration verifies that the instrument daily performance is satisfactory.

3.1 Initial Calibration

The method specifies percent relative standard deviation (%RSD) and relative response factor (RRF) limits for select compounds only. A technical review of the data applies limits to all compounds with no exceptions.

All target compounds associated with the initial calibration standards must exhibit a %RSD less than the control limit (30%) or a correlation coefficient greater than 0.99 and an RRF value greater than control limit (0.05).

All compounds associated with the initial calibrations were within the specified control limits.

3.2 Continuing Calibration

All target compounds associated with the continuing calibration standard must exhibit a percent difference (%D) less than the control limit (30%) and RRF value greater than control limit (0.05).

All compounds associated with the continuing calibrations were within the specified control limits.

4. Internal Standard Performance

Internal standard performance criteria ensure that the GC/MS sensitivity and response are stable during every sample analysis. The criteria requires the internal standard compounds associated with the VOC exhibit area counts that are not greater than 140% or less than 60% of the area counts of the associated continuing calibration standard.

All internal standard responses were within control limits.

DATA REVIEW

5. Compound Identification

Compounds are identified on the GC/MS by using the analytes relative retention time and ion spectra.

All identified compounds met the specified criteria.

6. Field Duplicate Sample Analysis

The field duplicate analysis is used to assess the precision of the field sampling procedures and analytical method. A control limit of 35% for air matrices is applied to the RPD between the parent sample and the field duplicate. In the instance when the parent and/or duplicate sample concentrations are not greater than five times the RL, a control limit of one times the RL is applied to the difference between the duplicate sample results.

A field duplicate was not performed on a sample location within this SDG.

7. System Performance and Overall Assessment

Overall system performance was acceptable. Other than for those deviations specifically mentioned in this review, the overall data quality is within the guidelines specified in the method.

DATA VALIDATION CHECKLIST FOR VOCs

VOCs: TO-15 (Full Scan)	Re	ported	Perfo Acc	Not	
	No	Yes	No	Yes	Required
GAS CHROMATOGRAPHY/MASS SPECTROME	TRY (GC/	MS)			
Tier II Validation					
Canister return pressure (<-2"Hg)		X		X	
Tier III Validation		-	!		1
System performance and column resolution		X		X	
Initial calibration %RSDs		X		X	
Continuing calibration RRFs		Х		Х	
Continuing calibration %Ds		X		Х	
Instrument tune and performance check		Х		Х	
Ion abundance criteria for each instrument used		X		Х	
Internal standard		Х		Х	
Field Duplicate Sample RPD					Х
Compound identification and quantitation					
A. Reconstructed ion chromatograms		X		X	
B. Quantitation Reports		X		X	
C. RT of sample compounds within the established RT windows		X		X	
D. Transcription/calculation errors present		X		X	
E. Reporting limits adjusted to reflect sample dilutions		Х		Х	

Notes:

%RSD Relative standard deviation

%R Percent recovery

RPD Relative percent difference

%D Percent difference

VALIDATION PERFORMED BY: Joseph C. Houser

SIGNATURE:


Jough c. House

DATE: September 27, 2019


PEER REVIEW: Dennis Capria

DATE: October 4, 2019

CHAIN OF CUSTODY CORRECTED SAMPLE ANALYSIS DATA SHEETS



NO CORRECTIONS/QUALIFERS ADDED TO SAMPLE ANALYSIS DATA SHEETS



🛟 eurofins |

Air Toxics

MODIFIED EPA METHOD TO-15 GC/MS FULL SCAN

Client ID: Lab ID: Date/Time Collected: Media:	IAF-11770BELDEN-03_070319 1907190-01A 7/3/19 03:35 PM 6 Liter Summa Canister (100% Cert Ambier	Date/Time A Dilution Fac Instrument/F	tor:	7/10/19 12:55 PM 1.72 msd21.i / 21071007	
Compound	CAS#	MDL (ug/m3)	LOD (ug/m3)	Rpt. Limit (ug/m3)	Amount (ug/m3)
1,1-Dichloroethene	75-35-4	0.25	0.64	0.68	Not Detected
1,4-Dioxane	123-91-1	0.10	0.58	0.62	0.44 J
cis-1,2-Dichloroethen	e 156-59-2	0.25	0.64	0.68	Not Detected
Tetrachloroethene	127-18-4	0.62	1.1	1.2	Not Detected
trans-1,2-Dichloroethe	ene 156-60-5	0.35	0.64	0.68	Not Detected
Trichloroethene	79-01-6	0.21	0.87	0.92	Not Detected
Vinyl Chloride	75-01-4	0.18	0.41	0.44	Not Detected
J = Estimated value. D: Analyte not within	the DoD scope of accreditation.				
Surrogates	CAS#			Limits	%Recovery
1,2-Dichloroethane-d4	4 17060-07-0			70-130	111
4-Bromofluorobenzen	e 460-00-4			70-130	98
Toluene-d8	2037-26-5			70-130	98

🔅 eurofins

Air Toxics

MODIFIED EPA METHOD TO-15 GC/MS FULL SCAN

Client ID: Lab ID: Date/Time Collected: Media:	IAF-11770BELDEN-02_070319 1907190-02A 7/3/19 03:32 PM 6 Liter Summa Canister (100% Cert Ambier	Date/Time An Dilution Fact Instrument/F	or:	7/10/19 01:31 PM 1.86 msd21.i / 21071008	
Compound	CAS#	MDL (ug/m3)	LOD (ug/m3)	Rpt. Limit (ug/m3)	Amount (ug/m3)
1,1-Dichloroethene	75-35-4	0.27	0.69	0.74	Not Detected
1,4-Dioxane	123-91-1	0.11	0.63	0.67	0.42 J
cis-1,2-Dichloroethen	e 156-59-2	0.27	0.69	0.74	Not Detected
Tetrachloroethene	127-18-4	0.68	1.2	1.3	1.3
trans-1,2-Dichloroethe	ene 156-60-5	0.38	0.69	0.74	Not Detected
Trichloroethene	79-01-6	0.22	0.94	1.0	0.24 J
Vinyl Chloride	75-01-4	0.19	0.45	0.48	Not Detected
J = Estimated value. D: Analyte not within	the DoD scope of accreditation.				
Surrogates	CAS#			Limits	%Recovery
1,2-Dichloroethane-d4	4 17060-07-0			70-130	108
4-Bromofluorobenzen	e 460-00-4			70-130	94
Toluene-d8	2037-26-5			70-130	95

🔅 eurofins

Air Toxics

MODIFIED EPA METHOD TO-15 GC/MS FULL SCAN

Client ID: Lab ID: Date/Time Collected: Media:	AA-11770BELDEN-01_070319 1907190-03A 7/3/19 04:03 PM 6 Liter Summa Canister (100% Cert Ambier	Date/Time An Dilution Fact Instrument/F	tor:	7/10/19 02:11 PM 1.85 msd21.i / 21071009	
Compound	CAS#	MDL (ug/m3)	LOD (ug/m3)	Rpt. Limit (ug/m3)	Amount (ug/m3)
1,1-Dichloroethene	75-35-4	0.27	0.69	0.73	Not Detected
1,4-Dioxane	123-91-1	0.11	0.63	0.67	0.14 J
cis-1,2-Dichloroethen	e 156-59-2	0.26	0.69	0.73	Not Detected
Tetrachloroethene	127-18-4	0.67	1.2	1.2	Not Detected
trans-1,2-Dichloroethe	ene 156-60-5	0.38	0.69	0.73	Not Detected
Trichloroethene	79-01-6	0.22	0.93	0.99	Not Detected
Vinyl Chloride	75-01-4	0.19	0.44	0.47	Not Detected
J = Estimated value. D: Analyte not within	the DoD scope of accreditation.				
Surrogates	CAS#			Limits	%Recovery
1,2-Dichloroethane-d4	4 17060-07-0			70-130	120
4-Bromofluorobenzen	e 460-00-4			70-130	101
Toluene-d8	2037-26-5			70-130	100

🛟 eurofins |

Air Toxics

MODIFIED EPA METHOD TO-15 GC/MS FULL SCAN

Client ID: Lab ID: Date/Time Collected: Media:	IAF-11770BELDEN-01_070319 1907190-04A 7/3/19 03:30 PM 6 Liter Summa Canister (100% Cert Ambier	Date/Time A Dilution Fac Instrument/F	tor:	7/10/19 02:47 PM 1.82 msd21.i / 21071010	
Compound	CAS#	MDL (ug/m3)	LOD (ug/m3)	Rpt. Limit (ug/m3)	Amount (ug/m3)
1,1-Dichloroethene	75-35-4	0.26	0.68	0.72	Not Detected
1,4-Dioxane	123-91-1	0.11	0.62	0.66	0.34 J
cis-1,2-Dichloroethene	e 156-59-2	0.26	0.68	0.72	Not Detected
Tetrachloroethene	127-18-4	0.66	1.2	1.2	Not Detected
trans-1,2-Dichloroethe	ene 156-60-5	0.37	0.68	0.72	Not Detected
Trichloroethene	79-01-6	0.22	0.92	0.98	Not Detected
Vinyl Chloride	75-01-4	0.19	0.44	0.46	Not Detected
J = Estimated value. D: Analyte not within t	the DoD scope of accreditation.				
Surrogates	CAS#			Limits	%Recovery
1,2-Dichloroethane-d4	4 17060-07-0			70-130	107
4-Bromofluorobenzen	e 460-00-4			70-130	100
Toluene-d8	2037-26-5			70-130	98

Analysis Request /Canister Chain of Custody For Laboratory Use Only 1907190

Workerorder#:

Page _1_ of _1_

180 Blue Ravine Rd. Suite B, Folsom, CA 95630 Phone (800) 985-5955; Fax (916) 351-8279

PID:

Client:	Arcadis	PID:			ctions/Notes:	· · · · · · · · · · · · · · · · · · ·							
roject Name:	Ford LTP Off-Site Sampling			Report ONLY:	Report ONLY: 1,1-DCE, cis-1,2-DCE, trans-1,2-DCE, 1,4- Dioxane, PCE, TCE and VC. Submit results through Cadena at jim.tomalia@cadena.com. Cadena #E203631. Level IV				Turne lat (a f				
Project Manager:	Kris Hinskey	P.O.#	MI001454.0003.00001	jim.tomalia@c					Turnaround Time (Rush surcharges may apply)				
Sampler:	Madison Olender	1		Reporting						5 Day Turnaround Ti	ne		
Site Name:	11770 BELDEN			-					Canistor	Vacuum/Pressure	·····		
				Start Samplin	ng Information	Stop Sampli	ng Information		Carnister	Lab Use Only	TO-15 (See Special DO NOT		
Lab ID	Sample Identification	Canister #	Flow Controller #	Date	Time	Date	Time	Intiai (in Hg)	Final (in Hg)	Receipt Final (psig)	Instructions/Notes)	ANALYZE	
	IAF-11770BELDEN-04_070319	6L1797	24381	07/03/2019	07:45	7/3/2019		-29		Gas: N2 / He			
<u> </u>	IAF-11770BELDEN-03_070319	6L0596	24152	07/03/2019	07:45	07/03/2019	15:35	-29	-6.5			X	
<u>pr</u> A	IAF-11770BELDEN-02_070319	6L0267	23526	07/03/2019	07:47	07/03/2019	15:32	-29	-0.5		×		
<u>53A</u>	AA-11770BELDEN-01_070319	6L0476	24350	07/03/2019	07:59	07/03/2019	16:03	-29.5	-7.5		×		
JUR	IAF-11770BELDEN-01_070319	6L0667	23630	07/03/2019	07:48	07/03/2019	15:30	-29.5			×		
Relinquished by: (Sig	nature/Affiliation) (Writeboon ()	lienne /	Arcadis	Date7/5/19			Signature/Affiliation		-8		×		
Relinquished by: (Sig	nature/Affiliation)			Date			signature/Affiliation			=>uu	Date 2/09/09	Time O9 US	
Relinquished by: (Sig	nature/Affiliation)			Date			ignature/Affiliation			<u> </u>	Date	lime - (-	
				10000	Lab Us		ngnature/Anniacor	η			Date	Time	
Shipper Name:	Profil	Custody Seals In	viart?	Très T		and a second station of a secoly of							
	tation Notice: Relinquishing signature agreement to hold harmless						None						