

7/8/2020 Mr. Jim Tomalia Arcadis U.S., Inc. 28550 Cabot Dr. Suite 500 Novi MI 48377

Project Name: Ford LTP Project #: Workorder #: 2006812

Dear Mr. Jim Tomalia

The following report includes the data for the above referenced project for sample(s) received on 6/30/2020 at Air Toxics Ltd.

The data and associated QC analyzed by TO-15 are compliant with the project requirements or laboratory criteria with the exception of the deviations noted in the attached case narrative.

Thank you for choosing Eurofins Air Toxics Inc. for your air analysis needs. Eurofins Air Toxics Inc. is committed to providing accurate data of the highest quality. Please feel free to contact the Project Manager: Ausha Scott at 916-985-1000 if you have any questions regarding the data in this report.

Regards,

Scott

Ausha Scott Project Manager

180 Blue Ravine Road, Suite B Folsom, CA 95630 T 916-985-1000 F 916-351-8279 www.airtoxics.com



WORK ORDER #: 2006812

Work Order Summary

CLIENT:	Mr. Jim Tomalia Arcadis U.S., Inc. 28550 Cabot Dr. Suite 500 Novi, MI 48377	BILL TO:	Accounts Payable Arcadis U.S., Inc. 630 Plaza Drive Suite 600 Highlands Ranch, CO 80129
PHONE:	517-819-0356	P.O. #	30050315.0301.01
FAX:		PROJECT #	Ford LTP
DATE RECEIVED: DATE COMPLETED:	06/30/2020 07/08/2020	CONTACT:	Ausha Scott

			RECEIPT	FINAL
FRACTION #	NAME	<u>TEST</u>	VAC./PRES.	PRESSURE
01A	SSMP-11877BELDENCT-01_062520	TO-15	7.3 "Hg	15.4 psi
02A	SSMP-11877BELDENCT-03_062520	TO-15	6.3 "Hg	16 psi
03A	SSMP-11877BELDENCT-02_062520	TO-15	6.1 "Hg	15.6 psi
04A	Lab Blank	TO-15	NA	NA
05A	CCV	TO-15	NA	NA
06A	LCS	TO-15	NA	NA
06AA	LCSD	TO-15	NA	NA

layes 110

07/08/20 DATE:

TINAT

DECEIDT

Technical Director

CERTIFIED BY:

Certification numbers: AZ Licensure AZ0775, FL NELAP – E87680, LA NELAP – 02089, NH NELAP - 209219, NJ NELAP - CA016, NY NELAP - 11291, TX NELAP - T104704434-19-14, UT NELAP – CA009332019-11, VA NELAP - 460197, WA NELAP - C935 Name of Accreditation Body: NELAP/ORELAP (Oregon Environmental Laboratory Accreditation Program) Accreditation number: CA300005-013, Effective date: 10/18/2019, Expiration date: 10/17/2020. Eurofins Air Toxics, LLC certifies that the test results contained in this report meet all requirements of the NELAC standards

> This report shall not be reproduced, except in full, without the written approval of Eurofins Air Toxics, LLC. 180 BLUE RAVINE ROAD, SUITE B FOLSOM, CA - 95630 (916) 985-1000. (800) 985-5955. FAX (916) 351-8279

LABORATORY NARRATIVE EPA Method TO-15 Arcadis U.S., Inc. Workorder# 2006812

Three 1 Liter Summa Canister (100% Certified) samples were received on June 30, 2020. The laboratory performed analysis via EPA Method TO-15 using GC/MS in the full scan mode.

Receiving Notes

A revised Chain of Custody (COC) was provided by the client on 07/01/2020.

Analytical Notes

As per client project requirements, the laboratory has reported estimated values for target compound hits that are below the Reporting Limit but greater than the Method Detection Limit. Concentrations that are below the level at which the canister was certified may be false positives.

Definition of Data Qualifying Flags

Ten qualifiers may have been used on the data analysis sheets and indicates as follows:

B - Compound present in laboratory blank greater than reporting limit (background subtraction not performed).

- J Estimated value.
- E Exceeds instrument calibration range.
- S Saturated peak.
- Q Exceeds quality control limits.

U - Compound analyzed for but not detected above the reporting limit, LOD, or MDL value. See data page for project specific U-flag definition.

UJ- Non-detected compound associated with low bias in the CCV

N - The identification is based on presumptive evidence.

- M Reported value may be biased due to apparent matrix interferences.
- CN See Case Narrative.

File extensions may have been used on the data analysis sheets and indicates as follows:

a-File was requantified

b-File was quantified by a second column and detector

r1-File was requantified for the purpose of reissue

Air Toxics

EPA METHOD TO-15 GC/MS FULL SCAN

Client ID: Lab ID: Date/Time Collected: Media:	SSMP-11877BELDENCT-01_062520 2006812-01A 6/25/20 08:43 AM 1 Liter Summa Canister (100% Certified)	Date/Time A Dilution Fac Instrument/F	tor: 2.71	09:29 PM i / p070621	
Compound	CAS#	MDL (ug/m3)	LOD (ug/m3)	Rpt. Limit (ug/m3)	Amount (ug/m3)
1,1-Dichloroethene	75-35-4	1.4	2.7	5.4	Not Detected
1,4-Dioxane	123-91-1	0.98	4.9	20	Not Detected
cis-1,2-Dichloroethene	9 156-59-2	0.75	2.7	5.4	Not Detected
Tetrachloroethene	127-18-4	1.1	4.6	9.2	8.9 J
trans-1,2-Dichloroethe	ene 156-60-5	1.2	2.7	5.4	Not Detected
Trichloroethene	79-01-6	0.61	3.6	7.3	2.2 J
Vinyl Chloride	75-01-4	0.50	1.7	3.5	Not Detected
J = Estimated value. D: Analyte not within t	the DoD scope of accreditation.				
Surrogates	CAS#			Limits	%Recovery
1,2-Dichloroethane-d4	4 17060-07-0			70-130	96
4-Bromofluorobenzen	e 460-00-4			70-130	103
Toluene-d8	2037-26-5			70-130	100

Air Toxics

EPA METHOD TO-15 GC/MS FULL SCAN

Lab ID: Date/Time Collected:	SSMP-11877BELDENCT-03_062520 2006812-02A 6/25/20 09:05 AM 1 Liter Summa Canister (100% Certified)	Date/Time A Dilution Fac Instrument/F	tor:	7/6/20 09:58 PM 2.64 msdp.i / p070622	
Compound	CAS#	MDL (ug/m3)	LOD (ug/m3)	Rpt. Limit) (ug/m3)	Amount (ug/m3)
1,1-Dichloroethene	75-35-4	1.3	2.6	5.2	Not Detected
1,4-Dioxane	123-91-1	0.96	4.8	19	1.4 J
cis-1,2-Dichloroethene	156-59-2	0.73	2.6	5.2	Not Detected
Tetrachloroethene	127-18-4	1.1	4.5	9.0	3.3 J
trans-1,2-Dichloroethe	ne 156-60-5	1.2	2.6	5.2	Not Detected
Trichloroethene	79-01-6	0.59	3.5	7.1	Not Detected
Vinyl Chloride	75-01-4	0.49	1.7	3.4	Not Detected
J = Estimated value. D: Analyte not within the	ne DoD scope of accreditation.				
Surrogates	CAS#			Limits	%Recovery
1,2-Dichloroethane-d4	17060-07-0			70-130	97
4-Bromofluorobenzene	\$ 460-00-4			70-130	104
Toluene-d8	2037-26-5			70-130	100

Air Toxics

EPA METHOD TO-15 GC/MS FULL SCAN

Client ID: .ab ID: Date/Time Collected: /Iedia:	SSMP-11877BELDENCT-02_062520 2006812-03A 6/25/20 08:47 AM 1 Liter Summa Canister (100% Certified)	Date/Time A Dilution Fac Instrument/F	tor: 2.59	0 10:28 PM p.i / p070623	
Compound	CAS#	MDL (ug/m3)	LOD (ug/m3)	Rpt. Limit (ug/m3)	Amount (ug/m3)
1,1-Dichloroethene	75-35-4	1.3	2.6	5.1	Not Detected
1,4-Dioxane	123-91-1	0.94	4.7	19	Not Detected
cis-1,2-Dichloroethene	e 156-59-2	0.72	2.6	5.1	Not Detected
Tetrachloroethene	127-18-4	1.1	4.4	8.8	3.8 J
trans-1,2-Dichloroethe	ene 156-60-5	1.2	2.6	5.1	Not Detected
Trichloroethene	79-01-6	0.58	3.5	7.0	Not Detected
Vinyl Chloride	75-01-4	0.48	1.6	3.3	Not Detected
J = Estimated value. D: Analyte not within t	the DoD scope of accreditation.				
Surrogates	CAS#			Limits	%Recovery
1,2-Dichloroethane-d4	l 17060-07-0			70-130	97
4-Bromofluorobenzen	e 460-00-4			70-130	104
Toluene-d8	2037-26-5			70-130	100

eurofins

Air Toxics

EPA METHOD TO-15 GC/MS FULL SCAN

Date/Time Collected: NA - Not Applicable

Ford LTP **Client ID:**

Lab ID:

Media:

Lab Blank 2006812-04A

NA - Not Applicable

Date/Time Analyzed: **Dilution Factor:**

7/6/20 01:29 PM 1.00 Instrument/Filename:

msdp.i / p070609a

		MDL	LOD	Rpt. Limit	Amount
Compound	CAS#	(ug/m3)	(ug/m3)	(ug/m3)	(ug/m3)
1,1-Dichloroethene	75-35-4	0.50	0.99	2.0	Not Detected
1,4-Dioxane	123-91-1	0.36	1.8	7.2	Not Detected
cis-1,2-Dichloroethene	156-59-2	0.28	0.99	2.0	Not Detected
Tetrachloroethene	127-18-4	0.42	1.7	3.4	Not Detected
trans-1,2-Dichloroethene	156-60-5	0.45	0.99	2.0	Not Detected
Trichloroethene	79-01-6	0.22	1.3	2.7	Not Detected
Vinyl Chloride	75-01-4	0.19	0.64	1.3	Not Detected

D: Analyte not within the DoD scope of accreditation.

Surrogates	CAS#	Limits	%Recovery
1,2-Dichloroethane-d4	17060-07-0	70-130	106
4-Bromofluorobenzene	460-00-4	70-130	101
Toluene-d8	2037-26-5	70-130	101

🔅 eurofins

Air Toxics

EPA METHOD TO-15 GC/MS FULL SCAN

Ford LTP

Client ID:	CCV		
Lab ID:	2006812-05A	Date/Time Analyzed:	7/6/20 09:26 AM
Date/Time Collected	NA - Not Applicable	Dilution Factor:	1.00
Media:	NA - Not Applicable	Instrument/Filename:	msdp.i / p070602

Compound	CAS#	%Recovery
1,1-Dichloroethene	75-35-4	103
1,4-Dioxane	123-91-1	112
cis-1,2-Dichloroethene	156-59-2	112
Tetrachloroethene	127-18-4	105
trans-1,2-Dichloroethene	156-60-5	102
Trichloroethene	79-01-6	99
Vinyl Chloride	75-01-4	101

D: Analyte not within the DoD scope of accreditation.

Surrogates	CAS#	Limits	%Recovery
1,2-Dichloroethane-d4	17060-07-0	70-130	102
4-Bromofluorobenzene	460-00-4	70-130	99
Toluene-d8	2037-26-5	70-130	97

Air Toxics

EPA METHOD TO-15 GC/MS FULL SCAN

Ford LTP

Client ID:	LCS		
Lab ID:	2006812-06A	Date/Time Analyzed:	7/6/20 10:22 AM
Date/Time Collected:	NA - Not Applicable	Dilution Factor:	1.00
Media:	NA - Not Applicable	Instrument/Filename:	msdp.i / p070604

Compound	CAS#	%Recovery
1,1-Dichloroethene	75-35-4	99
1,4-Dioxane	123-91-1	104
cis-1,2-Dichloroethene	156-59-2	115
Tetrachloroethene	127-18-4	101
trans-1,2-Dichloroethene	156-60-5	86
Trichloroethene	79-01-6	100
Vinyl Chloride	75-01-4	98

D: Analyte not within the DoD scope of accreditation.

Surrogates	CAS#	Limits	%Recovery
1,2-Dichloroethane-d4	17060-07-0	70-130	96
4-Bromofluorobenzene	460-00-4	70-130	100
Toluene-d8	2037-26-5	70-130	100

* % Recovery is calculated using unrounded analytical results.

🔅 eurofins

Air Toxics

EPA METHOD TO-15 GC/MS FULL SCAN

Ford LTP

Clie	ent ID:	LCSD		
Lab	DID:	2006812-06AA	Date/Time Analyzed:	7/6/20 10:50 AM
Dat	e/Time Collected:	NA - Not Applicable	Dilution Factor:	1.00
Med	dia:	NA - Not Applicable	Instrument/Filename:	msdp.i / p070605

Compound	CAS#	%Recovery
1,1-Dichloroethene	75-35-4	100
1,4-Dioxane	123-91-1	103
cis-1,2-Dichloroethene	156-59-2	115
Tetrachloroethene	127-18-4	103
trans-1,2-Dichloroethene	156-60-5	85
Trichloroethene	79-01-6	100
Vinyl Chloride	75-01-4	96

D: Analyte not within the DoD scope of accreditation.

Surrogates	CAS#	Limits	%Recovery
1,2-Dichloroethane-d4	17060-07-0	70-130	100
4-Bromofluorobenzene	460-00-4	70-130	102
Toluene-d8	2037-26-5	70-130	99

* % Recovery is calculated using unrounded analytical results.

July 8, 2020



Kris Hinskey Arcadis Inc 10559 Citation Ave Suite 100 Brighton, MI 48116

CADENA project ID: E203631 Project: Ford Livonia Transmission Project - Soil Gas and Groundwater Project number: 30050315.0301.01 Client project scopereference: Sample COC only was used to define project analytical requirements. Laboratory: Eurofins Air Toxics -Folsom Laboratory submittal: 2006812 Sample date: 2020-06-25 Report received by CADENA: 2020-07-08 Initial DataVerification completed: 2020-07-08

3 Air samples were analyzed for TO-15 parameters.

No data qualifications or sample integrity issues were observed.

Data verification for the report specified above was completed using the Ford Motor Company Environmental Laboratory Technical Specification, the CADENA Standard Operating Procedure for the Verification of Environmental Analytical Data and the associated analytical methods as references for evaluating the batch QC, sample data and report content. The EPA National Functional Guidelines for validating organic and inorganic data were used as guidance when addressing out of control QC results and the associated data qualifiers.

Analytical results reported between RDL and MDL are flagged 'J' and considered estimated values.

The definitions of the qualifiers used for this data package are defined in the analytical report. CADENA valid qualifiers are defined in the table below. To view and download a PDF copy of the laboratory analytical report access the CADENA CLMS at http://clms.cadenaco.com/index.cfm.

Please contact me if you have any questions.

Sincerely,

Jim Tomalia

Project Scientist

CADENA Inc, 1099 Highland Drive, Suite E, Ann Arbor, MI 48108 517-819-0356

CADENA Valid Qualifiers

Valid Qualifiers	Description
<	Less than the reported concentration.
>	Greater than the reported concentration.
В	The analyte / compound was detected in the associated blank. For Organic methods the sample concentration was greater than the RDL and less than 5x (or 10x for common lab contaminates) the blank concentration and is considered non-detect at the reported concentration. For Inorganic methods the sample concentration was greater than the RDL and less than 10x the blank concentration and is considered non-detect at the reported concentration.
Е	The analyte / Compound reported exceeds the calibration range and is considered estimated.
EMPC	Estimated Minimum Potential Contamination - Dioxin/Furan analyses only.
J	Indicates an estimated value. This flag is used either when estimating a concentration for a tentatively identified compound or when the data indicates the presence of an analyte / compound but the result is less than the sample Quantitation limit, but greater than zero. The flag is also used in data validation to indicate a reported value should be considered estimated due to associated quality assurance deficiencies.
J-	The result is an estimated quantity, but the result may be biased low.
JB	NON-DETECT AT THE CONCENTRATION REPORTED AND ESTIMATED
JH	The sample result is considered estimated and is potentially biased high.
JL	The sample result is considered estimated and is potentially biased low.
JUB	NON-DETECT AT THE REPORTING LIMIT AND ESTIMATED
NJ	Tentatively identified compound with approximated concentration.
R	Indicates the value is considered to be unusable. (Note: The analyte / compound may or may not be present.)
TNTC	Too Numerous to Count - Asbestos and Microbiological Results.
U	Indicates that the analyte / compound was analyzed for, but not detected.
UB	The analyte / compound was detected in the associated blank. For Organic methods the sample concentration was less than the RDL and less than $5x$ (or $10x$ for common lab contaminates) the blank concentration and is considered non-detect at the RDL. For Inorganic methods the sample concentration was less than the RDL and less than $10x$ the blank concentration and is considered non-detect at the RDL.
UJ	The analyte / compound was not detected above the reported sample Quantitation limit. However, the Quantitation limit is considered to be approximate due to associated quality assurance results and may or may not represent the actual limit of Quantitation to accurately and precisely report the analyte in the sample.



Ford Motor Company – Livonia Transmission Project

DATA REVIEW

Livonia, Michigan

Volatile Organic Compounds (VOC) TO-15 Analysis

SDG #2006812 CADENA Verification Report: 2020-07-08

Analyses Performed By: Eurofins Air Toxics Folsom, California

Report #37747R Review Level: Tier III Project: 30050315.301.02

SUMMARY

This data quality assessment summarizes the review of Sample Delivery Group (SDG) # 2006812 for samples collected in association with the Ford – Livonia, Michigan site. The review was conducted as a Tier III validation in addition to a verification/Tier II validation review performed by CADENA Inc. and included review of level IV laboratory data package completeness. Only elements of a Tier III validation effort (Tier III includes a detailed review of laboratory raw data to check for errors in calculation, calibration review, internal standard review and compound identification) and omitted deviations from the CADENA verification/Tier II report are documented in this report. Only analytical data associated with constituents of concern were reviewed for this validation. Field documentation was not included in this review. Included with this assessment are the validation annotated sample result sheets, and chain of custody. Analyses were performed on the following samples:

SDG	Sample ID	Lab ID	Matrix	Sample Collection Date	Parent Sample	ا TO-15 (Full Scan)	Analysis TO-15 (SIM)	MISC
	SSMP- 11877BELDENCT- 01_062520	2006812-01A	Air	6/25/2020		х		
2006812	SSMP- 11877BELDENCT- 03_062520	2006812-02A	Air	6/25/2020		х		
	SSMP- 11877BELDENCT- 02_062520	2006812-03A	Air	6/25/2020		х		

ANALYTICAL DATA PACKAGE DOCUMENTATION

The table below is the evaluation of the data package completeness.

	Rep	Reported		rmance ptable	Not	
Items Reviewed	No	Yes	No	Yes	Required	
1. Sample receipt condition		X		Х		
2. Requested analyses and sample results		Х		Х		
3. Master tracking list		Х		Х		
4. Methods of analysis		Х		Х		
5. Reporting limits		Х		Х		
6. Sample collection date		Х		Х		
7. Laboratory sample received date		Х		Х		
8. Sample preservation verification (as applicable)		Х		Х		
9. Sample preparation/extraction/analysis dates		Х		Х		
10. Fully executed Chain-of-Custody (COC) form		Х		Х		
11. Narrative summary of Quality Assurance or sample problems provided		х		х		
12. Data Package Completeness and Compliance		Х		Х		

DATA REVIEW

ORGANIC ANALYSIS INTRODUCTION

Analyses were performed according to United States Environmental Protection Agency (USEPA) Method TO-15 (Full Scan). Data were reviewed in accordance with USEPA National Functional Guidelines of October 1999.

The data review process is an evaluation of data on a technical basis rather than a determination of contract compliance. As such, the standards against which the data are being weighed may differ from those specified in the analytical method. It is assumed that the data package represents the best efforts of the laboratory and had already been subjected to adequate and sufficient quality review prior to submission.

During the review process, laboratory qualified and unqualified data are verified against the supporting documentation. Based on this evaluation, qualifier codes may be added, deleted, or modified by the data reviewer. Results are qualified with the following codes in accordance with USEPA National Functional Guidelines:

- Concentration (C) Qualifiers
 - U The analyte was analyzed for but was not detected above the level of the reported sample quantitation limit.
 - B The compound has been found in the sample as well as its associated blank, its presence in the sample may be suspect.
- Quantitation (Q) Qualifiers
 - E The compound was quantitated above the calibration range.
 - D Concentration is based on a diluted sample analysis.
- Validation Qualifiers
 - J The result is an estimated quantity. The associated numerical value is the approximate concentration of the analyte in the sample.
 - UJ The analyte was analyzed for but was not detected. The reported quantitation limit is approximate and may be inaccurate or imprecise.
 - J+ The result is an estimated quantity, but the result may be biased high.
 - J- The result is an estimated quantity, but the result may be biased low.
 - UB Analyte considered non-detect at the listed value due to associated blank contamination.
 - N The analysis indicates the presence of a compound for which there is presumptive evidence to make a tentative identification.
 - R The sample results are rejected.

Two facts should be noted by all data users. First, the "R" flag means that the associated value is unusable. In other words, due to significant quality control (QC) problems, the analysis is invalid and provides no information as to whether the compound is present or not. "R" values should not appear on data tables because they cannot be relied upon, even as a last resort. The second fact to keep in mind is that no compound concentration, even if it has passed all QC tests, is guaranteed to be accurate. Strict QC serves to increase confidence in data but any value potentially contains error.

VOLATILE ORGANIC COMPOUND (VOC) ANALYSES

1. Holding Times

The specified holding times for the following methods are presented in the following table.

Method	Matrix	Holding Time	Preservation	Return Canister Pressure
USEPA TO-15	Air	30 days from collection to analysis (Canister)	Ambient Temperature	< -2" Hg

All samples were analyzed within the specified holding time and canister return pressure / vacuum criteria.

2. Mass Spectrometer Tuning

Mass spectrometer performance was acceptable and all analyses were performed within a 12-hour tune clock.

System performance and column resolution were acceptable.

3. Calibration

Satisfactory instrument calibration is established to ensure that the instrument is capable of producing acceptable quantitative data. An initial calibration demonstrates that the instrument is capable of acceptable performance at the beginning of an experimental sequence. The continuing calibration verifies that the instrument daily performance is satisfactory.

3.1 Initial Calibration

The method specifies percent relative standard deviation (%RSD) and relative response factor (RRF) limits for select compounds only. A technical review of the data applies limits to all compounds with no exceptions.

All target compounds associated with the initial calibration standards must exhibit a %RSD less than the control limit (30%) or a correlation coefficient greater than 0.99 and an RRF value greater than control limit (0.05).

All compounds associated with the initial calibrations were within the specified control limits.

3.2 Continuing Calibration

All target compounds associated with the continuing calibration standard must exhibit a percent difference (%D) less than the control limit (30%) and RRF value greater than control limit (0.05).

All compounds associated with the continuing calibrations were within the specified control limits.

4. Internal Standard Performance

Internal standard performance criteria ensure that the GC/MS sensitivity and response are stable during every sample analysis. The criteria requires the internal standard compounds associated with the VOC exhibit area counts that are not greater than 140% or less than 60% of the area counts of the associated continuing calibration standard.

All internal standard responses were within control limits.

DATA REVIEW

5. Compound Identification

Compounds are identified on the GC/MS by using the analytes relative retention time and ion spectra.

All identified compounds met the specified criteria.

6. Field Duplicate Sample Analysis

The field duplicate analysis is used to assess the precision of the field sampling procedures and analytical method. A control limit of 35% for air matrices is applied to the RPD between the parent sample and the field duplicate. In the instance when the parent and/or duplicate sample concentrations are not greater than five times the RL, a control limit of three times the RL is applied to the difference between the duplicate sample results.

A field duplicate was not performed on a sample location within this SDG.

7. System Performance and Overall Assessment

Overall system performance was acceptable. Other than for those deviations specifically mentioned in this review, the overall data quality is within the guidelines specified in the method.

DATA VALIDATION CHECKLIST FOR VOCs

VOCs: TO-15 (Full Scan)	Reported		Performance Acceptable		Not
	No	Yes	No	Yes	Requirec
GAS CHROMATOGRAPHY/MASS SPECTROMET	RY (GC/I	MS)			
Tier II Validation					
Canister return pressure (<-2"Hg)		Х		Х	
Tier III Validation		-	!		
System performance and column resolution		X		X	
Initial calibration %RSDs		Х		X	
Continuing calibration RRFs		Х		X	
Continuing calibration %Ds		Х		X	
Instrument tune and performance check		Х		X	
Ion abundance criteria for each instrument used		Х		X	
Internal standard		Х		X	
Field Duplicate Sample RPD					Х
Compound identification and quantitation					
A. Reconstructed ion chromatograms		Х		X	
B. Quantitation Reports		Х		X	
C. RT of sample compounds within the established RT windows		X		Х	
D. Transcription/calculation errors present		Х		X	
E. Reporting limits adjusted to reflect sample dilutions		Х		Х	

Notes:

%RSD Relative standard deviation

%R Percent recovery

RPD Relative percent difference

%D Percent difference

VALIDATION PERFORMED BY: Joseph C. Houser

SIGNATURE:


Jough c. House

DATE: July 29, 2020


PEER REVIEW: Andrew Korycinski

DATE: August 7, 2020

CHAIN OF CUSTODY CORRECTED SAMPLE ANALYSIS DATA SHEETS



NO CORRECTIONS/QUALIFERS ADDED TO SAMPLE ANALYSIS DATA SHEETS



Air Toxics

EPA METHOD TO-15 GC/MS FULL SCAN

Client ID: Lab ID: Date/Time Collected: Media:	SSMP-11877BELDENCT-01_062520 2006812-01A 6/25/20 08:43 AM 1 Liter Summa Canister (100% Certified)	Date/Time A Dilution Fac Instrument/F	tor: 2.71	09:29 PM i / p070621		
Compound	CAS#	MDL (ug/m3)	LOD (ug/m3)	Rpt. Limit (ug/m3)	Amount (ug/m3)	
1,1-Dichloroethene	75-35-4	1.4	2.7	5.4	Not Detected	
1,4-Dioxane	123-91-1	0.98	4.9	20	Not Detected	
cis-1,2-Dichloroethene	9 156-59-2	0.75	2.7	5.4	Not Detected	
Tetrachloroethene	127-18-4	1.1	4.6	9.2	8.9 J	
trans-1,2-Dichloroethe	ene 156-60-5	1.2	2.7	5.4	Not Detected	
Trichloroethene	79-01-6	0.61	3.6	7.3	2.2 J	
Vinyl Chloride	75-01-4	0.50	1.7	3.5	Not Detected	
J = Estimated value. D: Analyte not within t	the DoD scope of accreditation.					
Surrogates	CAS#			Limits	%Recovery	
1,2-Dichloroethane-d4	4 17060-07-0			70-130	96	
4-Bromofluorobenzen	e 460-00-4			70-130	103	
Toluene-d8	2037-26-5			70-130	100	

Air Toxics

EPA METHOD TO-15 GC/MS FULL SCAN

Lab ID: Date/Time Collected:	SSMP-11877BELDENCT-03_062520 2006812-02A 6/25/20 09:05 AM 1 Liter Summa Canister (100% Certified)	Dilution Fac	Date/Time Analyzed:7/6/20 0Dilution Factor:2.64Instrument/Filename:msdp.i /		
Compound	CAS#	MDL (ug/m3)	LOD (ug/m3)	Rpt. Limit) (ug/m3)	Amount (ug/m3)
1,1-Dichloroethene	75-35-4	1.3	2.6	5.2	Not Detected
1,4-Dioxane	123-91-1	0.96	4.8	19	1.4 J
cis-1,2-Dichloroethene	156-59-2	0.73	2.6	5.2	Not Detected
Tetrachloroethene	127-18-4	1.1	4.5	9.0	3.3 J
trans-1,2-Dichloroethe	ne 156-60-5	1.2	2.6	5.2	Not Detected
Trichloroethene	79-01-6	0.59	3.5	7.1	Not Detected
Vinyl Chloride	75-01-4	0.49	1.7	3.4	Not Detected
J = Estimated value. D: Analyte not within the	ne DoD scope of accreditation.				
Surrogates	CAS#			Limits	%Recovery
1,2-Dichloroethane-d4	17060-07-0			70-130	97
4-Bromofluorobenzene	\$ 460-00-4			70-130	104
Toluene-d8	2037-26-5			70-130	100

Air Toxics

EPA METHOD TO-15 GC/MS FULL SCAN

Client ID: .ab ID: Date/Time Collected: /Iedia:	SSMP-11877BELDENCT-02_062520 2006812-03A 6/25/20 08:47 AM 1 Liter Summa Canister (100% Certified)	Dilution Fac	Date/Time Analyzed:7/6/20 10:28 FDilution Factor:2.59Instrument/Filename:msdp.i / p0706				
Compound	CAS#	MDL (ug/m3)	LOD (ug/m3)	Rpt. Limit (ug/m3)	Amount (ug/m3)		
1,1-Dichloroethene	75-35-4	1.3	2.6	5.1	Not Detected		
1,4-Dioxane	123-91-1	0.94	4.7	19	Not Detected		
cis-1,2-Dichloroethene	e 156-59-2	0.72	2.6	5.1	Not Detected		
Tetrachloroethene	127-18-4	1.1	4.4	8.8	3.8 J		
trans-1,2-Dichloroethe	ene 156-60-5	1.2	2.6	5.1	Not Detected		
Trichloroethene	79-01-6	0.58	3.5	7.0	Not Detected		
Vinyl Chloride	75-01-4	0.48	1.6	3.3	Not Detected		
J = Estimated value. D: Analyte not within t	the DoD scope of accreditation.						
Surrogates	CAS#			Limits	%Recovery		
1,2-Dichloroethane-d4	l 17060-07-0			70-130	97		
4-Bromofluorobenzen	e 460-00-4			70-130	104		
Toluene-d8	2037-26-5			70-130	100		

			Analysis	Requ	uest	/Canist	er Ch	ain of C	ustod	V						
					For Labo	oratory Use On	lv				l					
		Rd. Suite B, Folsom, CA 9 5955; Fax (916) 351-8279	PID: 5630	······	Workord	ler#: <u>2</u> 0	068	12.			<u>Caniste</u>	n <mark>ks belo</mark> v r Samplin Shroud V		:		
Client		Ford	PID: N	JA	Special	Instructions/N	lotes: Repo	rt ONLY: 1,1-D	CE, cis-1,2-	Т			(Rush su	rcharoes	mav a	(vigo
Projec	t Name:	Ford LTP	·····				4 5						Tumarou			
Projec	t Manager:	Kris Hinskey	P.O.# 3005031	5.0301.01	DCE, tra	INS-1,2-UUE, 1	,4-Dioxane,	PCE, TCE and	VC. Submit	Cani	ister Vac	uum/Pre			ostad (Analys
Sampl	ler:	Patrick Labadie			results th	hrough Cadena	at jim.toma	lia@cadena.co	m. Cadena		T		se Only		1	T
Site N	ame:	11877 BELDEN			#E20363	31. Level IV Re	nortina						T	oteci	lyze	
i.ab ID	S	ample Identification	Can #		ontroller #	Start Sa	mpling	Stop Sa Inform		Initial (in Hg)	Final (in Hg)	aipt	l (psig) N ₂ / He	TO-15 (See Special Instructions/Notes)	Not Analyze	
						Date	Time	Date	Time	Initia	Fina	Receipt	Final Gas:	TO-1 Instr	å	
		BELDENCT-01_062520	1L3820	23378		6/25/2020	8:33	6/25/2020	8:43	-29	-7	1		X	1	
		BELDENCT-03_062520	1L2341	23747		6/25/2020	8:55	6/25/2020	9:05	-29	-6			х		t
	SSM7-11887	BELDENCT-02_062520	1L2616	23355		6/25/2020	8:35	6/25/2020	8:47	-29	-6	1		X	1	
	11877	11877		-							-					
	– 7-1-20 – P.L			-						_		1	1		1	†
			844	-								1	1			
			-									<u>†</u>			1	<u></u>
				_							<u> </u>	<u>†</u>	1		+	+
				-							<u> </u>	<u>†</u>	+		+-	+i
			4									1	+		+-	
	et 14		**								-	<u> </u>	+		+	+ i
						_ 1						<u> </u>	+		+	<u> </u>
											<u> </u>			 		<u> </u>
		· · · · · · · · · · · · · · · · · · ·			····					<u> </u>		 	+			
												<u> </u>		 		¹
A.	UTu/h	nature/Affiliation)	" Cadis	Date (2	.6-2(Time	:00	Received by:	(Signature/Af	filiation)	<u> </u>	L	Date	1	Time	
Relinqui	ished by: (Sig	nature/Affiliation)		Date		Time		Received by:	(Signature/Af	filiation)			Date		Time	;
Relinqui	ished by: (Sig	nature/Affiliation)		Date		Time		Received by:	(Signature/Af	filiation)			Date		Time	ł
						Lab Use (Only	•					.1		.i	
Shipper	Name:		Custody Seals Inta	ct?	Yes	No	Non	e								
Sar ordin	nple Transpo ances of any	ortation Notice: Relinquishing kind. Relinquishing signature a	signature on this docu lso indicates agreeme	nt to hold ha	armiess, c	defend, and ind	lemnify Euro	npliance with al ofins Air Toxics e (800) 467-492	against any o	ocal, Stat laim, der	te, Feder mand, or	al, and in action, o	ternationa f any kind	il laws, re , related t	gulatio o the c	ns, an ollectic

RZMISTO 07/01/20

For Laboratory Use Only 2006812 PID: Workorder #: Click links below to view: 180 Blue Ravine Rd. Suite B, Folsom, CA 95630 Canister Sampling Guide Phone (800) 985-5955; Fax (916) 351-8279 Helium Shroud Video Client: Special Instructions/Notes: Report ONLY: 1,1-DCE, cis-1,2-Ford PID: NA Turnaround Time (Rush surcharges may apply) Project Name: Ford LTP 5 Day Turnaround Time DCE, trans-1,2-DCE, 1,4-Dioxane, PCE, TCE and VC. Submit Project Manager: P.O.# 30050315.0301.01 Kris Hinskey **Canister Vacuum/Pressure Requested Analyses** results through Cadena at jim.tomatia@cadena.com. Cadena Sampler: Patrick Labadie TO-15 (See Special Instructions/Notes) Lab Use Oniv Not Analyze Site Name: **11877 BELDEN** #E203631. Level IV Reporting Initial (in Hg) (psig) N2 / He Final (in Hg) Start Sampling Stop Sampling Lab Flow Controller Receipt Information Information Sample Identification Can # iD Final Gas: I പ്പ Date Time Date Time SSMP-11877BELDENCT-01 062520 11.3820 23378 D\A 6/25/2020 8:33 6/25/2020 -29 -7 8:43 х SSMP-11887BELDENCT-03 062520 112341 23747 OCA 6/25/2020 8:55 6/25/2020 9:05 -29 -6 Х SSMP-11887BELDENCT-02 062520 1L2616 23355 03.8 6/25/2020 8:35 6/25/2020 8:47 -29 -6 Х ------------••• _ -------------~---------------..... ----------~--.... ----------------•------------... ------------------+ ---** ---------------..... ---.... ----------------------... --------~~ -------... Received by: (Signature/Affiliation) Relinquished by: (Signature/Affiliation) Date Time Date Time Arcabis 70-2020 1025 6-26-20 13:00 Relinquished by: (Signature/Affiliation) Date Time Received by: (Signature/Affiliation) Date Time Relinguished by: (Signature/Affiliation) Date Time Received by: (Signature/Affiliation) Date Time Lab Use Only Shipper Name: Custody Seals Intact? Yes No None Sample Transportation Notice: Relinquishing signature on this document indicates that samples are shipped in compliance with all applicable local, State, Federal, and international laws, regulations, and ordinances of any kind. Relinquishing signature also indicates agreement to hold harmless, defend, and indemnify Eurofins Air Toxics against any claim, demand, or action, of any kind, related to the collection,

Analysis Request /Canister Chain of Custody

handling, of shipping of samples. D.O.T Hotline (800) 467-4922

*



7/8/2020 Mr. Jim Tomalia Arcadis U.S., Inc. 28550 Cabot Dr. Suite 500 Novi MI 48377

Project Name: Ford LTP Project #: Workorder #: 2006813

Dear Mr. Jim Tomalia

The following report includes the data for the above referenced project for sample(s) received on 6/30/2020 at Air Toxics Ltd.

The data and associated QC analyzed by Modified TO-15 are compliant with the project requirements or laboratory criteria with the exception of the deviations noted in the attached case narrative.

Thank you for choosing Eurofins Air Toxics Inc. for your air analysis needs. Eurofins Air Toxics Inc. is committed to providing accurate data of the highest quality. Please feel free to contact the Project Manager: Ausha Scott at 916-985-1000 if you have any questions regarding the data in this report.

Regards,

Scott

Ausha Scott Project Manager

180 Blue Ravine Road, Suite B Folsom, CA 95630



WORK ORDER #: 2006813

Work Order Summary

CLIENT:	Mr. Jim Tomalia Arcadis U.S., Inc. 28550 Cabot Dr. Suite 500 Novi, MI 48377	BILL TO:	Accounts Payable Arcadis U.S., Inc. 630 Plaza Drive Suite 600 Highlands Ranch, CO 80129
PHONE:	517-819-0356	P.O. #	30050315.0301.01
FAX:		PROJECT #	Ford LTP
DATE RECEIVED: DATE COMPLETED:	06/30/2020 07/08/2020	CONTACT:	Ausha Scott

			KECEIF I	FINAL
FRACTION #	NAME	<u>TEST</u>	VAC./PRES.	PRESSURE
01A	IAF-11877BELDENCT-01_062520	Modified TO-15	6.9 "Hg	4.8 psi
02A	IAG-11877BELDENCT-02_062520	Modified TO-15	7.3 "Hg	5 psi
03A	IAG-11877BELDENCT-03_062520	Modified TO-15	7.1 "Hg	4.9 psi
04A	AA-11877BELDENCT-01_062520	Modified TO-15	8.4 "Hg	5.1 psi
05A	Lab Blank	Modified TO-15	NA	NA
06A	CCV	Modified TO-15	NA	NA
07A	LCS	Modified TO-15	NA	NA
07AA	LCSD	Modified TO-15	NA	NA

CERTIFIED BY:

layes end

DATE: 07/08/20

DECEIDT

ETNIA I

Technical Director

Certification numbers: AZ Licensure AZ0775, FL NELAP – E87680, LA NELAP – 02089, NH NELAP - 209219, NJ NELAP - CA016, NY NELAP - 11291, TX NELAP - T104704434-19-14, UT NELAP – CA009332019-11, VA NELAP - 460197, WA NELAP - C935 Name of Accreditation Body: NELAP/ORELAP (Oregon Environmental Laboratory Accreditation Program) Accreditation number: CA300005-013, Effective date: 10/18/2019, Expiration date: 10/17/2020. Eurofins Air Toxics, LLC certifies that the test results contained in this report meet all requirements of the NELAC standards

> This report shall not be reproduced, except in full, without the written approval of Eurofins Air Toxics, LLC. 180 BLUE RAVINE ROAD, SUITE B FOLSOM, CA - 95630 (916) 985-1000. (800) 985-5955. FAX (916) 351-8279

LABORATORY NARRATIVE Modified TO-15 Arcadis U.S., Inc. Workorder# 2006813

Four 6 Liter Summa Canister (100% Cert Ambient) samples were received on June 30, 2020. The laboratory performed analysis via modified EPA Method TO-15 using GC/MS in the full scan mode.

Method modifications taken to run these samples are summarized in the table below. Specific project requirements may over-ride the EATL modifications.

Requirement	TO-15	ATL Modifications
Initial Calibration	<pre><!--=30% RSD with 2 compounds allowed out to < 40% RSD</pre--></pre>	=30% RSD with 4 compounds allowed out to < 40% RSD</td
Blank and standards	Zero Air	UHP Nitrogen provides a higher purity gas matrix than zero air

Receiving Notes

There were no receiving discrepancies.

Analytical Notes

As per client project requirements, the laboratory has reported estimated values for target compound hits that are below the Reporting Limit but greater than the Method Detection Limit. Concentrations that are below the level at which the canister was certified may be false positives.

Definition of Data Qualifying Flags

Eight qualifiers may have been used on the data analysis sheets and indicates as follows:

B - Compound present in laboratory blank greater than reporting limit (background subtraction not performed).

- J Estimated value.
- E Exceeds instrument calibration range.
- S Saturated peak.
- Q Exceeds quality control limits.

U - Compound analyzed for but not detected above the reporting limit, LOD, or MDL value. See data page for project specific U-flag definition.

UJ- Non-detected compound associated with low bias in the CCV

N - The identification is based on presumptive evidence.

File extensions may have been used on the data analysis sheets and indicates as follows:

a-File was requantified

b-File was quantified by a second column and detector

r1-File was requantified for the purpose of reissue

Air Toxics

MODIFIED EPA METHOD TO-15 GC/MS FULL SCAN

Client ID: Lab ID: Date/Time Collected: Media:	IAF-11877BELDENCT-01_062520 2006813-01A 6/25/20 03:32 PM 6 Liter Summa Canister (100% Cert Ambier	Date/Time A Dilution Fact Instrument/F	or: 1.72	07:33 PM .i / 22070117	
Compound	CAS#	MDL (ug/m3)	LOD (ug/m3)	Rpt. Limit (ug/m3)	Amount (ug/m3)
1,1-Dichloroethene	75-35-4	0.21	0.27	0.68	Not Detected
1,4-Dioxane	123-91-1	0.12	0.25	0.62	0.25 J
cis-1,2-Dichloroethen	e 156-59-2	0.070	0.27	0.68	Not Detected
Tetrachloroethene	127-18-4	0.27	0.47	1.2	1.1 J
trans-1,2-Dichloroethe	ene 156-60-5	0.11	0.27	0.68	0.13 J
Trichloroethene	79-01-6	0.095	0.37	0.92	Not Detected
Vinyl Chloride	75-01-4	0.061	0.18	0.44	Not Detected
J = Estimated value. D: Analyte not within	the DoD scope of accreditation.				
Surrogates	CAS#			Limits	%Recovery
1,2-Dichloroethane-d4	l 17060-07-0			70-130	125
4-Bromofluorobenzen	e 460-00-4			70-130	101
Toluene-d8	2037-26-5			70-130	105

Air Toxics

MODIFIED EPA METHOD TO-15 GC/MS FULL SCAN

Client ID: Lab ID: Date/Time Collected: Media:	IAG-11877BELDENCT-02_062520 2006813-02A 6/25/20 02:59 PM 6 Liter Summa Canister (100% Cert Ambi	Date/Time An Dilution Fact er Instrument/F	t or: 1	/1/20 08:08 PM .77 nsd22.i / 22070118	
Compound	CAS#	MDL (ug/m3)	LOD (ug/m3)	Rpt. Limit (ug/m3)	Amount (ug/m3)
1,1-Dichloroethene	75-35-4	0.21	0.28	0.70	Not Detected
1,4-Dioxane	123-91-1	0.12	0.26	0.64	Not Detected
cis-1,2-Dichloroethen	e 156-59-2	0.072	0.28	0.70	Not Detected
Tetrachloroethene	127-18-4	0.27	0.48	1.2	14
trans-1,2-Dichloroethe	ene 156-60-5	0.12	0.28	0.70	0.12 J
Trichloroethene	79-01-6	0.098	0.38	0.95	Not Detected
Vinyl Chloride	75-01-4	0.063	0.18	0.45	Not Detected
J = Estimated value. D: Analyte not within	the DoD scope of accreditation.				
Surrogates	CAS#			Limits	%Recovery
1,2-Dichloroethane-d4	4 17060-07-0			70-130	126
4-Bromofluorobenzen	e 460-00-4			70-130	100
Toluene-d8	2037-26-5			70-130	103

Air Toxics

MODIFIED EPA METHOD TO-15 GC/MS FULL SCAN

Client ID: Lab ID: Date/Time Collected: Media:	IAG-11877BELDENCT-03_062520 2006813-03A 6/25/20 03:34 PM 6 Liter Summa Canister (100% Cert Ambier	Date/Time A Dilution Fac Instrument/F	or:	7/1/20 08:44 PM 1.75 msd22.i / 22070119	
Compound	CAS#	MDL (ug/m3)	LOD (ug/m3)	Rpt. Limit (ug/m3)	Amount (ug/m3)
1,1-Dichloroethene	75-35-4	0.21	0.28	0.69	Not Detected
1,4-Dioxane	123-91-1	0.12	0.25	0.63	0.40 J
cis-1,2-Dichloroethen	e 156-59-2	0.071	0.28	0.69	Not Detected
Tetrachloroethene	127-18-4	0.27	0.47	1.2	2.5
trans-1,2-Dichloroethe	ene 156-60-5	0.11	0.28	0.69	0.12 J
Trichloroethene	79-01-6	0.097	0.38	0.94	Not Detected
Vinyl Chloride	75-01-4	0.062	0.18	0.45	Not Detected
J = Estimated value. D: Analyte not within	the DoD scope of accreditation.				
Surrogates	CAS#			Limits	%Recovery
1,2-Dichloroethane-d4	4 17060-07-0			70-130	127
4-Bromofluorobenzen	e 460-00-4			70-130	100
Toluene-d8	2037-26-5			70-130	105

Air Toxics

MODIFIED EPA METHOD TO-15 GC/MS FULL SCAN

Client ID: Lab ID: Date/Time Collected: Media:	AA-11877BELDENCT-01_062520 2006813-04A 6/25/20 03:36 PM 6 Liter Summa Canister (100% Cert Ambier	Date/Time A Dilution Fact Instrument/F	tor: 1	7/1/20 09:20 PM I.87 nsd22.i / 22070120	
Compound	CAS#	MDL (ug/m3)	LOD (ug/m3)	Rpt. Limit (ug/m3)	Amount (ug/m3)
1,1-Dichloroethene	75-35-4	0.22	0.30	0.74	Not Detected
1,4-Dioxane	123-91-1	0.13	0.27	0.67	0.26 J
cis-1,2-Dichloroethen	e 156-59-2	0.076	0.30	0.74	Not Detected
Tetrachloroethene	127-18-4	0.29	0.51	1.3	Not Detected
trans-1,2-Dichloroethe	ene 156-60-5	0.12	0.30	0.74	Not Detected
Trichloroethene	79-01-6	0.10	0.40	1.0	Not Detected
Vinyl Chloride	75-01-4	0.066	0.19	0.48	Not Detected
J = Estimated value. D: Analyte not within	the DoD scope of accreditation.				
Surrogates	CAS#			Limits	%Recovery
1,2-Dichloroethane-de	4 17060-07-0			70-130	125
4-Bromofluorobenzen	e 460-00-4			70-130	103
Toluene-d8	2037-26-5			70-130	104

eurofins

MODIFIED EPA METHOD TO-15 GC/MS FULL SCAN

Ford LTP **Client ID:**

Lab ID:

Media:

Lab Blank 2006813-05A

Date/Time Collected: NA - Not Applicable

NA - Not Applicable

Date/Time Analyzed: **Dilution Factor:**

1.00 Instrument/Filename:

msd22.i / 22070107a

7/1/20 01:10 PM

		MDL	LOD	Rpt. Limit	Amount
Compound	CAS#	(ug/m3)	(ug/m3)	(ug/m3)	(ug/m3)
1,1-Dichloroethene	75-35-4	0.12	0.16	0.40	Not Detected
1,4-Dioxane	123-91-1	0.068	0.14	0.36	Not Detected
cis-1,2-Dichloroethene	156-59-2	0.041	0.16	0.40	Not Detected
Tetrachloroethene	127-18-4	0.15	0.27	0.68	Not Detected
trans-1,2-Dichloroethene	156-60-5	0.066	0.16	0.40	Not Detected
Trichloroethene	79-01-6	0.055	0.21	0.54	Not Detected
Vinyl Chloride	75-01-4	0.036	0.10	0.26	Not Detected
D: Analyte not within the DoD scop	e of accreditation.				

Surrogates	CAS#	Limits	%Recovery
1,2-Dichloroethane-d4	17060-07-0	70-130	128
4-Bromofluorobenzene	460-00-4	70-130	105
Toluene-d8	2037-26-5	70-130	104

Air Toxics

Air Toxics

MODIFIED EPA METHOD TO-15 GC/MS FULL SCAN

Ford LTP

Client ID:	CCV		
Lab ID:	2006813-06A	Date/Time Analyzed:	7/1/20 08:39 AM
Date/Time Collected:	NA - Not Applicable	Dilution Factor:	1.00
Media:	NA - Not Applicable	Instrument/Filename:	msd22.i / 22070102

Compound	CAS#	%Recovery
1,1-Dichloroethene	75-35-4	91
1,4-Dioxane	123-91-1	92
cis-1,2-Dichloroethene	156-59-2	90
Tetrachloroethene	127-18-4	92
trans-1,2-Dichloroethene	156-60-5	90
Trichloroethene	79-01-6	91
Vinyl Chloride	75-01-4	93

D: Analyte not within the DoD scope of accreditation.

Surrogates	CAS#	Limits	%Recovery
1,2-Dichloroethane-d4	17060-07-0	70-130	105
4-Bromofluorobenzene	460-00-4	70-130	95
Toluene-d8	2037-26-5	70-130	101

Air Toxics

MODIFIED EPA METHOD TO-15 GC/MS FULL SCAN

Ford LTP

Client ID:	LCS		
Lab ID:	2006813-07A	Date/Time Analyzed:	7/1/20 09:32 AM
Date/Time Collected:	NA - Not Applicable	Dilution Factor:	1.00
Media:	NA - Not Applicable	Instrument/Filename:	msd22.i / 22070103

Compound	CAS#	%Recovery
1,1-Dichloroethene	75-35-4	95
1,4-Dioxane	123-91-1	99
cis-1,2-Dichloroethene	156-59-2	89
Tetrachloroethene	127-18-4	96
trans-1,2-Dichloroethene	156-60-5	102
Trichloroethene	79-01-6	96
Vinyl Chloride	75-01-4	102

D: Analyte not within the DoD scope of accreditation.

Surrogates	CAS#	Limits	%Recovery
1,2-Dichloroethane-d4	17060-07-0	70-130	115
4-Bromofluorobenzene	460-00-4	70-130	95
Toluene-d8	2037-26-5	70-130	101

* % Recovery is calculated using unrounded analytical results.

Air Toxics

MODIFIED EPA METHOD TO-15 GC/MS FULL SCAN

Ford LTP

Г

Client ID:	LCSD		
Lab ID:	2006813-07AA	Date/Time Analyzed:	7/1/20 10:18 AM
Date/Time Collected:	NA - Not Applicable	Dilution Factor:	1.00
Media:	NA - Not Applicable	Instrument/Filename:	msd22.i / 22070104

Compound	CAS#	%Recovery
1,1-Dichloroethene	75-35-4	96
1,4-Dioxane	123-91-1	99
cis-1,2-Dichloroethene	156-59-2	91
Tetrachloroethene	127-18-4	94
trans-1,2-Dichloroethene	156-60-5	104
Trichloroethene	79-01-6	97
Vinyl Chloride	75-01-4	104

D: Analyte not within the DoD scope of accreditation.

Surrogates	CAS#	Limits	%Recovery
1,2-Dichloroethane-d4	17060-07-0	70-130	116
4-Bromofluorobenzene	460-00-4	70-130	93
Toluene-d8	2037-26-5	70-130	101

* % Recovery is calculated using unrounded analytical results.

July 8, 2020



Kris Hinskey Arcadis Inc 10559 Citation Ave Suite 100 Brighton, MI 48116

CADENA project ID: E203631 Project: Ford Livonia Transmission Project - Soil Gas and Groundwater Project number: 30050315.0301.01 Client project scopereference: Sample COC only was used to define project analytical requirements. Laboratory: Eurofins Air Toxics -Folsom Laboratory submittal: 2006813 Sample date: 2020-06-25 Report received by CADENA: 2020-07-08 Initial DataVerification completed: 2020-07-08

4 Air samples were analyzed for TO-15 parameters.

No data qualifications or sample integrity issues were observed.

Data verification for the report specified above was completed using the Ford Motor Company Environmental Laboratory Technical Specification, the CADENA Standard Operating Procedure for the Verification of Environmental Analytical Data and the associated analytical methods as references for evaluating the batch QC, sample data and report content. The EPA National Functional Guidelines for validating organic and inorganic data were used as guidance when addressing out of control QC results and the associated data qualifiers.

Analytical results reported between RDL and MDL are flagged 'J' and considered estimated values.

The definitions of the qualifiers used for this data package are defined in the analytical report. CADENA valid qualifiers are defined in the table below. To view and download a PDF copy of the laboratory analytical report access the CADENA CLMS at <u>http://clms.cadenaco.com/index.cfm</u>.

Please contact me if you have any questions.

Sincerely,

Jim Tomalia

Project Scientist

CADENA Inc, 1099 Highland Drive, Suite E, Ann Arbor, MI 48108 517-819-0356

CADENA Valid Qualifiers

Valid Qualifiers	Description
<	Less than the reported concentration.
>	Greater than the reported concentration.
В	The analyte / compound was detected in the associated blank. For Organic methods the sample concentration was greater than the RDL and less than 5x (or 10x for common lab contaminates) the blank concentration and is considered non-detect at the reported concentration. For Inorganic methods the sample concentration was greater than the RDL and less than 10x the blank concentration and is considered non-detect at the reported concentration.
Е	The analyte / Compound reported exceeds the calibration range and is considered estimated.
EMPC	Estimated Minimum Potential Contamination - Dioxin/Furan analyses only.
J	Indicates an estimated value. This flag is used either when estimating a concentration for a tentatively identified compound or when the data indicates the presence of an analyte / compound but the result is less than the sample Quantitation limit, but greater than zero. The flag is also used in data validation to indicate a reported value should be considered estimated due to associated quality assurance deficiencies.
J-	The result is an estimated quantity, but the result may be biased low.
JB	NON-DETECT AT THE CONCENTRATION REPORTED AND ESTIMATED
JH	The sample result is considered estimated and is potentially biased high.
JL	The sample result is considered estimated and is potentially biased low.
JUB	NON-DETECT AT THE REPORTING LIMIT AND ESTIMATED
NJ	Tentatively identified compound with approximated concentration.
R	Indicates the value is considered to be unusable. (Note: The analyte / compound may or may not be present.)
TNTC	Too Numerous to Count - Asbestos and Microbiological Results.
U	Indicates that the analyte / compound was analyzed for, but not detected.
UB	The analyte / compound was detected in the associated blank. For Organic methods the sample concentration was less than the RDL and less than $5x$ (or $10x$ for common lab contaminates) the blank concentration and is considered non-detect at the RDL. For Inorganic methods the sample concentration was less than the RDL and less than $10x$ the blank concentration and is considered non-detect at the RDL.
UJ	The analyte / compound was not detected above the reported sample Quantitation limit. However, the Quantitation limit is considered to be approximate due to associated quality assurance results and may or may not represent the actual limit of Quantitation to accurately and precisely report the analyte in the sample.



Ford Motor Company – Livonia Transmission Project

DATA REVIEW

Livonia, Michigan

Volatile Organic Compounds (VOC) TO-15 Analysis

SDG #2006813 CADENA Verification Report: 2020-07-08

Analyses Performed By: Eurofins Air Toxics Folsom, California

Report #37748R Review Level: Tier III Project: 30050315.301.02

SUMMARY

This data quality assessment summarizes the review of Sample Delivery Group (SDG) # 2006813 for samples collected in association with the Ford – Livonia, Michigan site. The review was conducted as a Tier III validation in addition to a verification/Tier II validation review performed by CADENA Inc. and included review of level IV laboratory data package completeness. Only elements of a Tier III validation effort (Tier III includes a detailed review of laboratory raw data to check for errors in calculation, calibration review, internal standard review and compound identification) and omitted deviations from the CADENA verification/Tier II report are documented in this report. Only analytical data associated with constituents of concern were reviewed for this validation. Field documentation was not included in this review. Included with this assessment are the validation annotated sample result sheets, and chain of custody. Analyses were performed on the following samples:

SDG	Sample ID	Lab ID	Matrix	Sample Collection Date	Parent Sample	F TO-15 (Full Scan)	Analysis TO-15 (SIM)	MISC
	IAF- 11877BELDENCT- 01_062520	2006813-01A	Air	6/25/2020		х		
2006813	IAG- 11877BELDENCT- 02_062520	2006813-02A	Air	6/25/2020		х		
	IAG- 11877BELDENCT- 03_062520	2006813-03A	Air	6/25/2020		х		
	AA-11877BELDENCT- 01_062520	2006813-04A	Air	6/25/2020		х		

ANALYTICAL DATA PACKAGE DOCUMENTATION

The table below is the evaluation of the data package completeness.

	Rep	Reported		rmance ptable	Not
Items Reviewed	No	Yes	No	Yes	Required
1. Sample receipt condition		X		Х	
2. Requested analyses and sample results		Х		Х	
3. Master tracking list		Х		Х	
4. Methods of analysis		Х		Х	
5. Reporting limits		Х		Х	
6. Sample collection date		Х		Х	
7. Laboratory sample received date		Х		Х	
8. Sample preservation verification (as applicable)		Х		Х	
9. Sample preparation/extraction/analysis dates		Х		Х	
10. Fully executed Chain-of-Custody (COC) form		Х		Х	
11. Narrative summary of Quality Assurance or sample problems provided		х		Х	
12. Data Package Completeness and Compliance		Х		Х	

DATA REVIEW

ORGANIC ANALYSIS INTRODUCTION

Analyses were performed according to United States Environmental Protection Agency (USEPA) Method TO-15 (Full Scan). Data were reviewed in accordance with USEPA National Functional Guidelines of October 1999.

The data review process is an evaluation of data on a technical basis rather than a determination of contract compliance. As such, the standards against which the data are being weighed may differ from those specified in the analytical method. It is assumed that the data package represents the best efforts of the laboratory and had already been subjected to adequate and sufficient quality review prior to submission.

During the review process, laboratory qualified and unqualified data are verified against the supporting documentation. Based on this evaluation, qualifier codes may be added, deleted, or modified by the data reviewer. Results are qualified with the following codes in accordance with USEPA National Functional Guidelines:

- Concentration (C) Qualifiers
 - U The analyte was analyzed for but was not detected above the level of the reported sample quantitation limit.
 - B The compound has been found in the sample as well as its associated blank, its presence in the sample may be suspect.
- Quantitation (Q) Qualifiers
 - E The compound was quantitated above the calibration range.
 - D Concentration is based on a diluted sample analysis.
- Validation Qualifiers
 - J The result is an estimated quantity. The associated numerical value is the approximate concentration of the analyte in the sample.
 - UJ The analyte was analyzed for but was not detected. The reported quantitation limit is approximate and may be inaccurate or imprecise.
 - J+ The result is an estimated quantity, but the result may be biased high.
 - J- The result is an estimated quantity, but the result may be biased low.
 - UB Analyte considered non-detect at the listed value due to associated blank contamination.
 - N The analysis indicates the presence of a compound for which there is presumptive evidence to make a tentative identification.
 - R The sample results are rejected.

Two facts should be noted by all data users. First, the "R" flag means that the associated value is unusable. In other words, due to significant quality control (QC) problems, the analysis is invalid and provides no information as to whether the compound is present or not. "R" values should not appear on data tables because they cannot be relied upon, even as a last resort. The second fact to keep in mind is that no compound concentration, even if it has passed all QC tests, is guaranteed to be accurate. Strict QC serves to increase confidence in data but any value potentially contains error.

VOLATILE ORGANIC COMPOUND (VOC) ANALYSES

1. Holding Times

The specified holding times for the following methods are presented in the following table.

Method	Matrix	Holding Time	Preservation	Return Canister Pressure
USEPA TO-15	Air	30 days from collection to analysis (Canister)	Ambient Temperature	< -2" Hg

All samples were analyzed within the specified holding time and canister return pressure / vacuum criteria.

2. Mass Spectrometer Tuning

Mass spectrometer performance was acceptable and all analyses were performed within a 12-hour tune clock.

System performance and column resolution were acceptable.

3. Calibration

Satisfactory instrument calibration is established to ensure that the instrument is capable of producing acceptable quantitative data. An initial calibration demonstrates that the instrument is capable of acceptable performance at the beginning of an experimental sequence. The continuing calibration verifies that the instrument daily performance is satisfactory.

3.1 Initial Calibration

The method specifies percent relative standard deviation (%RSD) and relative response factor (RRF) limits for select compounds only. A technical review of the data applies limits to all compounds with no exceptions.

All target compounds associated with the initial calibration standards must exhibit a %RSD less than the control limit (30%) or a correlation coefficient greater than 0.99 and an RRF value greater than control limit (0.05).

All compounds associated with the initial calibrations were within the specified control limits.

3.2 Continuing Calibration

All target compounds associated with the continuing calibration standard must exhibit a percent difference (%D) less than the control limit (30%) and RRF value greater than control limit (0.05).

All compounds associated with the continuing calibrations were within the specified control limits.

4. Internal Standard Performance

Internal standard performance criteria ensure that the GC/MS sensitivity and response are stable during every sample analysis. The criteria requires the internal standard compounds associated with the VOC exhibit area counts that are not greater than 140% or less than 60% of the area counts of the associated continuing calibration standard.

All internal standard responses were within control limits.

DATA REVIEW

5. Compound Identification

Compounds are identified on the GC/MS by using the analytes relative retention time and ion spectra.

All identified compounds met the specified criteria.

6. Field Duplicate Sample Analysis

The field duplicate analysis is used to assess the precision of the field sampling procedures and analytical method. A control limit of 35% for air matrices is applied to the RPD between the parent sample and the field duplicate. In the instance when the parent and/or duplicate sample concentrations are not greater than five times the RL, a control limit of three times the RL is applied to the difference between the duplicate sample results.

A field duplicate was not performed on a sample location within this SDG.

7. System Performance and Overall Assessment

Overall system performance was acceptable. Other than for those deviations specifically mentioned in this review, the overall data quality is within the guidelines specified in the method.

DATA VALIDATION CHECKLIST FOR VOCs

VOCs: TO-15 (Full Scan)	Re	Reported		Performance Acceptable		
	No	Yes	No	Yes	Required	
GAS CHROMATOGRAPHY/MASS SPECTROMETRY (GC/MS)						
Tier II Validation						
Canister return pressure (<-2"Hg)		X		Х		
Tier III Validation		1	!			
System performance and column resolution		X		Х		
Initial calibration %RSDs		X		Х		
Continuing calibration RRFs		X		Х		
Continuing calibration %Ds		X		Х		
Instrument tune and performance check		X		Х		
Ion abundance criteria for each instrument used		X		Х		
Internal standard		X		Х		
Field Duplicate Sample RPD					Х	
Compound identification and quantitation						
A. Reconstructed ion chromatograms		X		Х		
B. Quantitation Reports		X		Х		
C. RT of sample compounds within the established RT windows		X		X		
D. Transcription/calculation errors present		X		Х		
E. Reporting limits adjusted to reflect sample dilutions		Х		Х		

Notes:

%RSD Relative standard deviation

%R Percent recovery

RPD Relative percent difference

%D Percent difference

VALIDATION PERFORMED BY: Joseph C. Houser

SIGNATURE:


Jough c. House

DATE: July 29, 2020


PEER REVIEW: Andrew Korycinski

DATE: August 7, 2020

CHAIN OF CUSTODY CORRECTED SAMPLE ANALYSIS DATA SHEETS



NO CORRECTIONS/QUALIFERS ADDED TO SAMPLE ANALYSIS DATA SHEETS



Air Toxics

MODIFIED EPA METHOD TO-15 GC/MS FULL SCAN

Client ID: Lab ID: Date/Time Collected: Media:	IAF-11877BELDENCT-01_062520 2006813-01A 6/25/20 03:32 PM 6 Liter Summa Canister (100% Cert Ambier	Dilution Fact	Date/Time Analyzed:7/1/20 07:33 PMDilution Factor:1.72Instrument/Filename:msd22.i / 22070117		
Compound	CAS#	MDL (ug/m3)	LOD (ug/m3)	Rpt. Limit (ug/m3)	Amount (ug/m3)
1,1-Dichloroethene	75-35-4	0.21	0.27	0.68	Not Detected
1,4-Dioxane	123-91-1	0.12	0.25	0.62	0.25 J
cis-1,2-Dichloroethen	e 156-59-2	0.070	0.27	0.68	Not Detected
Tetrachloroethene	127-18-4	0.27	0.47	1.2	1.1 J
trans-1,2-Dichloroethe	ene 156-60-5	0.11	0.27	0.68	0.13 J
Trichloroethene	79-01-6	0.095	0.37	0.92	Not Detected
Vinyl Chloride	75-01-4	0.061	0.18	0.44	Not Detected
J = Estimated value. D: Analyte not within	the DoD scope of accreditation.				
Surrogates	CAS#			Limits	%Recovery
1,2-Dichloroethane-d4	4 17060-07-0			70-130	125
4-Bromofluorobenzen	e 460-00-4			70-130	101
Toluene-d8	2037-26-5			70-130	105

Air Toxics

MODIFIED EPA METHOD TO-15 GC/MS FULL SCAN

Client ID: Lab ID: Date/Time Collected: Media:	IAG-11877BELDENCT-02_062520 2006813-02A 6/25/20 02:59 PM 6 Liter Summa Canister (100% Cert Ambi	Date/Time An Dilution Fact er Instrument/F	t or: 1	/1/20 08:08 PM .77 nsd22.i / 22070118	
Compound	CAS#	MDL (ug/m3)	LOD (ug/m3)	Rpt. Limit (ug/m3)	Amount (ug/m3)
1,1-Dichloroethene	75-35-4	0.21	0.28	0.70	Not Detected
1,4-Dioxane	123-91-1	0.12	0.26	0.64	Not Detected
cis-1,2-Dichloroethen	e 156-59-2	0.072	0.28	0.70	Not Detected
Tetrachloroethene	127-18-4	0.27	0.48	1.2	14
trans-1,2-Dichloroethe	ene 156-60-5	0.12	0.28	0.70	0.12 J
Trichloroethene	79-01-6	0.098	0.38	0.95	Not Detected
Vinyl Chloride	75-01-4	0.063	0.18	0.45	Not Detected
J = Estimated value. D: Analyte not within	the DoD scope of accreditation.				
Surrogates	CAS#			Limits	%Recovery
1,2-Dichloroethane-d4	4 17060-07-0			70-130	126
4-Bromofluorobenzen	e 460-00-4			70-130	100
Toluene-d8	2037-26-5			70-130	103

Air Toxics

MODIFIED EPA METHOD TO-15 GC/MS FULL SCAN

Client ID: Lab ID: Date/Time Collected: Media:	IAG-11877BELDENCT-03_062520 2006813-03A 6/25/20 03:34 PM 6 Liter Summa Canister (100% Cert Ambier	Date/Time A Dilution Fact Instrument/F	or:	7/1/20 08:44 PM 1.75 msd22.i / 22070119	
Compound	CAS#	MDL (ug/m3)	LOD (ug/m3)	Rpt. Limit (ug/m3)	Amount (ug/m3)
1,1-Dichloroethene	75-35-4	0.21	0.28	0.69	Not Detected
1,4-Dioxane	123-91-1	0.12	0.25	0.63	0.40 J
cis-1,2-Dichloroethen	e 156-59-2	0.071	0.28	0.69	Not Detected
Tetrachloroethene	127-18-4	0.27	0.47	1.2	2.5
trans-1,2-Dichloroethe	ene 156-60-5	0.11	0.28	0.69	0.12 J
Trichloroethene	79-01-6	0.097	0.38	0.94	Not Detected
Vinyl Chloride	75-01-4	0.062	0.18	0.45	Not Detected
J = Estimated value. D: Analyte not within	the DoD scope of accreditation.				
Surrogates	CAS#			Limits	%Recovery
1,2-Dichloroethane-d4	4 17060-07-0			70-130	127
4-Bromofluorobenzen	e 460-00-4			70-130	100
Toluene-d8	2037-26-5			70-130	105

Air Toxics

MODIFIED EPA METHOD TO-15 GC/MS FULL SCAN

Client ID: Lab ID: Date/Time Collected: Media:	AA-11877BELDENCT-01_062520 2006813-04A 6/25/20 03:36 PM 6 Liter Summa Canister (100% Cert Ambier	Date/Time A Dilution Fact Instrument/F	or:	7/1/20 09:20 PM I.87 nsd22.i / 22070120	
Compound	CAS#	MDL (ug/m3)	LOD (ug/m3)	Rpt. Limit (ug/m3)	Amount (ug/m3)
1,1-Dichloroethene	75-35-4	0.22	0.30	0.74	Not Detected
1,4-Dioxane	123-91-1	0.13	0.27	0.67	0.26 J
cis-1,2-Dichloroethen	e 156-59-2	0.076	0.30	0.74	Not Detected
Tetrachloroethene	127-18-4	0.29	0.51	1.3	Not Detected
trans-1,2-Dichloroethe	ene 156-60-5	0.12	0.30	0.74	Not Detected
Trichloroethene	79-01-6	0.10	0.40	1.0	Not Detected
Vinyl Chloride	75-01-4	0.066	0.19	0.48	Not Detected
J = Estimated value. D: Analyte not within	the DoD scope of accreditation.				
Surrogates	CAS#			Limits	%Recovery
1,2-Dichloroethane-de	4 17060-07-0			70-130	125
4-Bromofluorobenzen	e 460-00-4			70-130	103
Toluene-d8	2037-26-5			70-130	104

Phone (800) Client: Project Name Project Manag Sampler: Site Name: Lab ID OLA IA DLA IA	ger: Kris Hinskey Xenia Chan, Patrick Labadie 11877 BELDEN Sample Identification AF-11877BELDENCT-01_062520 G-11877BELDENCT-02_062520	_PID:N/ _P.O.# <u>30050315</u> 	.0301.01 result	ial Instructions/I trans-1,2-DCE, 1 s through Cadena 3631. Level IV Re Start Sa Inform	,4-Dioxane, a at jim.tom porting mpling	PCE, TCE and	VC. Submit		<u>Helium</u> Jrnarou	<u>Shroud \</u> nd Time 5 Day uum/Pre	(Rush sui / Turnarou	nd Time Requ	may apply	
Project Name Project Manag Sampler: Site Name: Lab ID D A D A IA	E: Ford LTP ger: Kris Hinskey Xenia Chan, Patrick Labadie 11877 BELDEN Sample Identification AF-11877BELDENCT-01_062520 G-11877BELDENCT-02_062520	P.O.# <u>30050315</u> - Can #	.0301.01 result #E203	trans-1,2-DCE, 1 s through Cadena 3631. Level IV Re Start Sa	,4-Dioxane, a at jim.tom porting mpling	PCE, TCE and	VC. Submit		Irnarou	n d Time 5 Day uum/Pre	(Rush su / Turnarou essure	nd Time Requ	ested Ana	
Project Manag Sampler: Site Name: Lab ID OLA IA DLA IA	ger: Kris Hinskey Xenia Chan, Patrick Labadie 11877 BELDEN Sample Identification AF-11877BELDENCT-01_062520 G-11877BELDENCT-02_062520	Can #	.0301.01 result #E203	trans-1,2-DCE, 1 s through Cadena 3631. Level IV Re Start Sa	,4-Dioxane, a at jim.tom porting mpling	PCE, TCE and	VC. Submit			5 Day uum/Pre	/ Turnarou Ssure	nd Time Requ	ested Ana	
Sampler: Site Name: Lab ID OLA IA DA IA	Xenia Chan, Patrick Labadie 11877 BELDEN Sample Identification AF-11877BELDENCT-01_062520 AG-11877BELDENCT-02_062520	Can #	Flow Control	s through Cadena 3631. Level IV Re Start Sa	a at jim.tom porting mpling	alia@cadena.co		Cani	ster Vac	uum/Pre	ssure	Requ		lyses
Site Name: Lab ID OLA IA DA IA	11877 BELDEN Sample Identification AF-11877BELDENCT-01_062520 G-11877BELDENCT-02_062520		#E20	3631. Level IV Re Start Sa	porting mpling		m. Cadena	Uarra	SLEF VAC					iyaea
Lab ID 0\A 1A 02A 1A	Sample Identification AF-11877BELDENCT-01_062520 AG-11877BELDENCT-02_062520		Flow Control	Start Sa	mpling					Lap u	ise Oniv I	(V)		
01 014 14 074 14	AF-11877BELDENCT-01_062520 G-11877BELDENCT-02_062520		Flow Control	Start Sa	mpling	C11 - 01				Concert	- Partition Star	a g	y ze	
02A 1A	G-11877BELDENCT-02_062520	6L1003	"		ation	Stop Sa Inform	mpling ation	Initial (in Hg)	Final (in Hg)	ipt	Final (psig) Gas: N ₂ / He	TO-15 (See Special Instructions/Notes)	Do Not Analyze	
02A 1A	G-11877BELDENCT-02_062520	6L1003		Date	Time	Date	Time	nitia	-ina	Receipt	inal Sas:	nstrt.	6	
11 A 11			23766	6/25/2020	8:07	6/25/2020	15:32	-29.5	-6.5		L C	 X	┼──┼──	+
1058 IA		6L1687	24306	6/25/2020	8:12	6/25/2020	14:59	-29.5	-7			x	┼──┟─┈	
	G-11877BELDENCT-03_062520	6L2091	23458	6/25/2020	8:18	6/25/2020	15:34	-29.5	-7			x		
DYA A	A-11877BELDENCT-01_062520	6L2577	23450	6/25/2020	8:15	6/25/2020	15:36	-29	-8			x	╂──┼──	+
													<u>├</u> ──	_
													┠────┠────	
				*-						11. A.S.	241		╂──╂──	+
							~-					·····	┟──┼──	
Sector Sector				-										
					~~								├── <u></u> ├	-
										galaga Galaga				
		~~												
										n Seithean	an a			
Dational and the														
Relinquished by: (Signature/Affiliation)			Date 6-26-2	6-26-20 13:00 MAG		Filiation) Date			Date *30* (2670 Time		1		
toninquistica by	(oignature/Annalion)		Date	Time		Received by: (Signature/Af	iliation)		(₆ 4	Date		Time	
Relinguished by: (Signature/Affiliation)			Date	Date Time Received by: (Sign		Signature/Aff	e/Affiliation)			Date		Time		
			<u> </u>											
Shipper Name:	FRISX	Custody Seals Intact	2	Lab Use C	None									
Sample Tra	nsportation Notice: Relinquishing sig any kind. Relinquishing signature also	nature on this docum	Lent indicates the	t complete and alt										