

7/30/2020 Mr. Jim Tomalia Arcadis U.S., Inc. 28550 Cabot Dr. Suite 500 Novi MI 48377

Project Name: Ford LTP Project #: Workorder #: 2007578

Dear Mr. Jim Tomalia

The following report includes the data for the above referenced project for sample(s) received on 7/23/2020 at Air Toxics Ltd.

The data and associated QC analyzed by Modified TO-15 are compliant with the project requirements or laboratory criteria with the exception of the deviations noted in the attached case narrative.

Thank you for choosing Eurofins Air Toxics Inc. for your air analysis needs. Eurofins Air Toxics Inc. is committed to providing accurate data of the highest quality. Please feel free to contact the Project Manager: Ausha Scott at 916-985-1000 if you have any questions regarding the data in this report.

Regards,

5.637-

Ausha Scott Project Manager

180 Blue Ravine Road, Suite B Folsom, CA 95630



#### WORK ORDER #: 2007578

#### Work Order Summary

CLIENT:	Mr. Jim Tomalia Arcadis U.S., Inc. 28550 Cabot Dr. Suite 500 Novi, MI 48377	BILL TO:	Accounts Payable Arcadis U.S., Inc. 630 Plaza Drive Suite 600 Highlands Ranch, CO 80129
PHONE:	517-819-0356	<b>P.O.</b> #	30050315.0302.01
FAX:		PROJECT #	Ford LTP
DATE RECEIVED: DATE COMPLETED:	07/23/2020 07/30/2020	CONTACT:	Ausha Scott

			<b>KEUEIPI</b>	FINAL
FRACTION #	NAME	<u>TEST</u>	VAC./PRES.	PRESSURE
01A	AA-34360CAPITOL-01_071720	Modified TO-15	6.0 "Hg	5 psi
02A	IAB-34360CAPITOL-02_071720	Modified TO-15	6.5 "Hg	5 psi
03A	IAF-34360CAPITOL-01_071720	Modified TO-15	5.5 "Hg	5 psi
04A	IAG-34360CAPITOL-04_071720	Modified TO-15	5.5 "Hg	5 psi
05A	Lab Blank	Modified TO-15	NA	NA
06A	CCV	Modified TO-15	NA	NA
07A	LCS	Modified TO-15	NA	NA
07AA	LCSD	Modified TO-15	NA	NA

CERTIFIED BY:

layes end

DATE: 07/30/20

DECEIDT

**ETNIAT** 

Technical Director

Certification numbers: AZ Licensure AZ0775, FL NELAP – E87680, LA NELAP – 02089, NH NELAP - 209218, NJ NELAP - CA016, NY NELAP - 11291, TX NELAP - T104704434-18-13, UT NELAP – CA009332019-11, VA NELAP - 460197, WA NELAP - C935 Name of Accreditation Body: NELAP/ORELAP (Oregon Environmental Laboratory Accreditation Program) Accreditation number: CA300005-011, Effective date: 10/18/2019, Expiration date: 10/17/2020. Eurofins Air Toxics, LLC certifies that the test results contained in this report meet all requirements of the NELAC standards

This report shall not be reproduced, except in full, without the written approval of Eurofins Air Toxics, LLC.

180 BLUE RAVINE ROAD, SUITE B FOLSOM, CA - 95630 (916) 985-1000 . (800) 985-5955 . FAX (916) 351-8279

#### LABORATORY NARRATIVE Modified TO-15 Arcadis U.S., Inc. Workorder# 2007578

Four 6 Liter Summa Canister (100% Cert Ambient) samples were received on July 23, 2020. The laboratory performed analysis via modified EPA Method TO-15 using GC/MS in the full scan mode.

Method modifications taken to run these samples are summarized in the table below. Specific project requirements may over-ride the EATL modifications.

Requirement	TO-15	ATL Modifications
Initial Calibration	=30% RSD with 2<br compounds allowed out to < 40% RSD	=30% RSD with 4 compounds allowed out to < 40% RSD</td
Blank and standards	Zero Air	UHP Nitrogen provides a higher purity gas matrix than zero air

#### **Receiving Notes**

There were no receiving discrepancies.

#### Analytical Notes

As per client project requirements, the laboratory has reported estimated values for target compound hits that are below the Reporting Limit but greater than the Method Detection Limit. Concentrations that are below the level at which the canister was certified may be false positives.

### **Definition of Data Qualifying Flags**

Eight qualifiers may have been used on the data analysis sheets and indicates as follows:

B - Compound present in laboratory blank greater than reporting limit (background subtraction not performed).

- J Estimated value.
- E Exceeds instrument calibration range.
- S Saturated peak.
- Q Exceeds quality control limits.

U - Compound analyzed for but not detected above the reporting limit, LOD, or MDL value. See data page for project specific U-flag definition.

UJ- Non-detected compound associated with low bias in the CCV

N - The identification is based on presumptive evidence.

File extensions may have been used on the data analysis sheets and indicates as follows:

a-File was requantified

b-File was quantified by a second column and detector

r1-File was requantified for the purpose of reissue

**Air Toxics** 

#### MODIFIED EPA METHOD TO-15 GC/MS FULL SCAN

Client ID: Lab ID: Date/Time Collected: Media:	AA-34360CAPITOL-01_071720 2007578-01A 7/17/20 05:01 PM 6 Liter Summa Canister (100% Cert Ambie	Date/Time An Dilution Fact Instrument/F	t <b>or:</b> 1	7/24/20 05:12 PM .68 nsd21.i / 21072416	
Compound	CAS#	MDL (ug/m3)	LOD (ug/m3)	Rpt. Limit (ug/m3)	Amount (ug/m3)
1,1-Dichloroethene	75-35-4	0.054	0.17	0.67	Not Detected
1,4-Dioxane	123-91-1	0.041	0.15	0.60	0.16 J
cis-1,2-Dichloroethen	e 156-59-2	0.026	0.17	0.67	Not Detected
Tetrachloroethene	127-18-4	0.086	0.28	1.1	Not Detected
trans-1,2-Dichloroethe	ene 156-60-5	0.076	0.17	0.67	Not Detected
Trichloroethene	79-01-6	0.081	0.22	0.90	Not Detected
Vinyl Chloride	75-01-4	0.019	0.11	0.43	Not Detected
J = Estimated value. D: Analyte not within	the DoD scope of accreditation.				
Surrogates	CAS#			Limits	%Recovery
1,2-Dichloroethane-d4	17060-07-0			70-130	122
4-Bromofluorobenzen	e 460-00-4			70-130	97
Toluene-d8	2037-26-5			70-130	104

**Air Toxics** 

#### MODIFIED EPA METHOD TO-15 GC/MS FULL SCAN

Client ID: Lab ID: Date/Time Collected: Media:	IAB-34360CAPITOL-02_071720 2007578-02A 7/17/20 05:15 PM 6 Liter Summa Canister (100% Cert Ambie	Date/Time An Dilution Fact Instrument/F	or: 1	/24/20 06:26 PM .71 nsd21.i / 21072418	
Compound	CAS#	MDL (ug/m3)	LOD (ug/m3)	Rpt. Limit (ug/m3)	Amount (ug/m3)
1,1-Dichloroethene	75-35-4	0.055	0.17	0.68	Not Detected
1,4-Dioxane	123-91-1	0.042	0.15	0.62	0.19 J
cis-1,2-Dichloroethen	e 156-59-2	0.027	0.17	0.68	Not Detected
Tetrachloroethene	127-18-4	0.088	0.29	1.2	0.11 J
trans-1,2-Dichloroethe	ene 156-60-5	0.077	0.17	0.68	Not Detected
Trichloroethene	79-01-6	0.083	0.23	0.92	Not Detected
Vinyl Chloride	75-01-4	0.019	0.11	0.44	Not Detected
J = Estimated value. D: Analyte not within	the DoD scope of accreditation.				
Surrogates	CAS#			Limits	%Recovery
1,2-Dichloroethane-d4	4 17060-07-0			70-130	111
4-Bromofluorobenzen	e 460-00-4			70-130	106
Toluene-d8	2037-26-5			70-130	106

**Air Toxics** 

#### MODIFIED EPA METHOD TO-15 GC/MS FULL SCAN

Client ID: Lab ID: Date/Time Collected: Media:	IAF-34360CAPITOL-01_071720 2007578-03A 7/17/20 05:03 PM 6 Liter Summa Canister (100% Cert Ambien	Date/Time A Dilution Fact Instrument/F	tor:	7/24/20 07:04 PM 1.64 msd21.i / 21072419	
Compound	CAS#	MDL (ug/m3)	LOD (ug/m3)	Rpt. Limit ) (ug/m3)	Amount (ug/m3)
1,1-Dichloroethene	75-35-4	0.053	0.16	0.65	Not Detected
1,4-Dioxane	123-91-1	0.040	0.15	0.59	0.15 J
cis-1,2-Dichloroethen	e 156-59-2	0.026	0.16	0.65	Not Detected
Tetrachloroethene	127-18-4	0.084	0.28	1.1	0.12 J
trans-1,2-Dichloroethe	ene 156-60-5	0.074	0.16	0.65	Not Detected
Trichloroethene	79-01-6	0.079	0.22	0.88	Not Detected
Vinyl Chloride	75-01-4	0.018	0.10	0.42	Not Detected
J = Estimated value. D: Analyte not within	the DoD scope of accreditation.				
Surrogates	CAS#			Limits	%Recovery
1,2-Dichloroethane-d4	4 17060-07-0			70-130	114
4-Bromofluorobenzen	e 460-00-4			70-130	98
Toluene-d8	2037-26-5			70-130	106

**Air Toxics** 

#### MODIFIED EPA METHOD TO-15 GC/MS FULL SCAN

Client ID: Lab ID: Date/Time Collected: Media:	IAG-34360CAPITOL-04_071720 2007578-04A 7/17/20 04:59 PM 6 Liter Summa Canister (100% Cert Ambie	Date/Time A Dilution Fac Instrument/F	t <b>or:</b> 1.6	24/20 07:41 PM 34 sd21.i / 21072420	
Compound	CAS#	MDL (ug/m3)	LOD (ug/m3)	Rpt. Limit (ug/m3)	Amount (ug/m3)
1,1-Dichloroethene	75-35-4	0.053	0.16	0.65	Not Detected
1,4-Dioxane	123-91-1	0.040	0.15	0.59	0.33 J
cis-1,2-Dichloroethen	e 156-59-2	0.026	0.16	0.65	Not Detected
Tetrachloroethene	127-18-4	0.084	0.28	1.1	0.23 J
trans-1,2-Dichloroethe	ene 156-60-5	0.074	0.16	0.65	Not Detected
Trichloroethene	79-01-6	0.079	0.22	0.88	Not Detected
Vinyl Chloride	75-01-4	0.018	0.10	0.42	Not Detected
J = Estimated value. D: Analyte not within	the DoD scope of accreditation.				
Surrogates	CAS#			Limits	%Recovery
1,2-Dichloroethane-de	4 17060-07-0			70-130	122
4-Bromofluorobenzen	e 460-00-4			70-130	104
Toluene-d8	2037-26-5			70-130	104

### **eurofins**

**Air Toxics** 

#### MODIFIED EPA METHOD TO-15 GC/MS FULL SCAN

Ford LTP **Client ID:** 

Lab ID:

Media:

Lab Blank 2007578-05A

Date/Time Collected: NA - Not Applicable

NA - Not Applicable

Date/Time Analyzed: **Dilution Factor:** 

7/24/20 11:16 AM 1.00 Instrument/Filename:

msd21.i / 21072408a

		MDL	LOD	Rpt. Limit	Amount
Compound	CAS#	(ug/m3)	(ug/m3)	(ug/m3)	(ug/m3)
1,1-Dichloroethene	75-35-4	0.032	0.099	0.40	Not Detected
1,4-Dioxane	123-91-1	0.024	0.090	0.36	Not Detected
cis-1,2-Dichloroethene	156-59-2	0.016	0.099	0.40	Not Detected
Tetrachloroethene	127-18-4	0.051	0.17	0.68	Not Detected
trans-1,2-Dichloroethene	156-60-5	0.045	0.099	0.40	Not Detected
Trichloroethene	79-01-6	0.048	0.13	0.54	Not Detected
Vinyl Chloride	75-01-4	0.011	0.064	0.26	Not Detected

%Recovery Limits Surrogates CAS# 70-130 117 1,2-Dichloroethane-d4 17060-07-0 70-130 90 4-Bromofluorobenzene 460-00-4 Toluene-d8 70-130 105 2037-26-5

Air Toxics

#### MODIFIED EPA METHOD TO-15 GC/MS FULL SCAN

Ford LTP

Client ID:	CCV		
Lab ID:	2007578-06A	Date/Time Analyzed:	7/24/20 09:38 AM
Date/Time Collected:	NA - Not Applicable	Dilution Factor:	1.00
Media:	NA - Not Applicable	Instrument/Filename:	msd21.i / 21072406

Compound	CAS#	%Recovery
1,1-Dichloroethene	75-35-4	98
1,4-Dioxane	123-91-1	108
cis-1,2-Dichloroethene	156-59-2	99
Tetrachloroethene	127-18-4	96
trans-1,2-Dichloroethene	156-60-5	98
Trichloroethene	79-01-6	100
Vinyl Chloride	75-01-4	98

D: Analyte not within the DoD scope of accreditation.

Surrogates	CAS#	Limits	%Recovery
1,2-Dichloroethane-d4	17060-07-0	70-130	104
4-Bromofluorobenzene	460-00-4	70-130	105
Toluene-d8	2037-26-5	70-130	112

## 🔅 eurofins

**Air Toxics** 

#### MODIFIED EPA METHOD TO-15 GC/MS FULL SCAN

Ford LTP

Client ID:	LCS		
Lab ID:	2007578-07A	Date/Time Analyzed:	7/24/20 08:23 AM
Date/Time Collected:	NA - Not Applicable	Dilution Factor:	1.00
Media:	NA - Not Applicable	Instrument/Filename:	msd21.i / 21072404

Compound	CAS#	%Recovery
1,1-Dichloroethene	75-35-4	94
1,4-Dioxane	123-91-1	105
cis-1,2-Dichloroethene	156-59-2	98
Tetrachloroethene	127-18-4	97
trans-1,2-Dichloroethene	156-60-5	96
Trichloroethene	79-01-6	104
Vinyl Chloride	75-01-4	96

D: Analyte not within the DoD scope of accreditation.

Surrogates	CAS#	Limits	%Recovery
1,2-Dichloroethane-d4	17060-07-0	70-130	102
4-Bromofluorobenzene	460-00-4	70-130	108
Toluene-d8	2037-26-5	70-130	116

\* % Recovery is calculated using unrounded analytical results.

**Air Toxics** 

#### MODIFIED EPA METHOD TO-15 GC/MS FULL SCAN

Ford LTP

Client ID:	LCSD		
Lab ID:	2007578-07AA	Date/Time Analyzed:	7/24/20 09:01 AM
Date/Time Collected:	NA - Not Applicable	Dilution Factor:	1.00
Media:	NA - Not Applicable	Instrument/Filename:	msd21.i / 21072405

Compound	CAS#	%Recovery
1,1-Dichloroethene	75-35-4	95
1,4-Dioxane	123-91-1	104
cis-1,2-Dichloroethene	156-59-2	99
Tetrachloroethene	127-18-4	94
trans-1,2-Dichloroethene	156-60-5	97
Trichloroethene	79-01-6	101
Vinyl Chloride	75-01-4	97

D: Analyte not within the DoD scope of accreditation.

Surrogates	CAS#	Limits	%Recovery
1,2-Dichloroethane-d4	17060-07-0	70-130	103
4-Bromofluorobenzene	460-00-4	70-130	102
Toluene-d8	2037-26-5	70-130	113

July 30, 2020



Kris Hinskey Arcadis Inc 10559 Citation Ave Suite 100 Brighton, MI 48116

CADENA project ID: E203631 Project: Ford Livonia Transmission Project - Soil Gas and Groundwater Project number: 30050315.0302.01 Client project scopereference: Sample COC only was used to define project analytical requirements. Laboratory: Eurofins Air Toxics -Folsom Laboratory submittal: 2007578 Sample date: 2020-07-17 Report received by CADENA: 2020-07-29 Initial DataVerification completed: 2020-07-30

4 Air samples were analyzed for TO-15 parameters.

No data qualifications or sample integrity issues were observed.

Data verification for the report specified above was completed using the Ford Motor Company Environmental Laboratory Technical Specification, the CADENA Standard Operating Procedure for the Verification of Environmental Analytical Data and the associated analytical methods as references for evaluating the batch QC, sample data and report content. The EPA National Functional Guidelines for validating organic and inorganic data were used as guidance when addressing out of control QC results and the associated data qualifiers.

Analytical results reported between RDL and MDL are flagged 'J' and considered estimated values.

The definitions of the qualifiers used for this data package are defined in the analytical report. CADENA valid qualifiers are defined in the table below. To view and download a PDF copy of the laboratory analytical report access the CADENA CLMS at <a href="http://clms.cadenaco.com/index.cfm">http://clms.cadenaco.com/index.cfm</a>.

Please contact me if you have any questions.

Sincerely,

Jim Tomalia

Project Scientist

CADENA Inc, 1099 Highland Drive, Suite E, Ann Arbor, MI 48108 517-819-0356

### **CADENA Valid Qualifiers**

Valid Qualifiers	Description
<	Less than the reported concentration.
>	Greater than the reported concentration.
В	The analyte / compound was detected in the associated blank. For Organic methods the sample concentration was greater than the RDL and less than 5x (or 10x for common lab contaminates) the blank concentration and is considered non-detect at the reported concentration. For Inorganic methods the sample concentration was greater than the RDL and less than 10x the blank concentration and is considered non-detect at the reported concentration.
Е	The analyte / Compound reported exceeds the calibration range and is considered estimated.
EMPC	Estimated Minimum Potential Contamination - Dioxin/Furan analyses only.
J	Indicates an estimated value. This flag is used either when estimating a concentration for a tentatively identified compound or when the data indicates the presence of an analyte / compound but the result is less than the sample Quantitation limit, but greater than zero. The flag is also used in data validation to indicate a reported value should be considered estimated due to associated quality assurance deficiencies.
J-	The result is an estimated quantity, but the result may be biased low.
JB	NON-DETECT AT THE CONCENTRATION REPORTED AND ESTIMATED
JH	The sample result is considered estimated and is potentially biased high.
JL	The sample result is considered estimated and is potentially biased low.
JUB	NON-DETECT AT THE REPORTING LIMIT AND ESTIMATED
NJ	Tentatively identified compound with approximated concentration.
R	Indicates the value is considered to be unusable. (Note: The analyte / compound may or may not be present.)
TNTC	Too Numerous to Count - Asbestos and Microbiological Results.
U	Indicates that the analyte / compound was analyzed for, but not detected.
UB	The analyte / compound was detected in the associated blank. For Organic methods the sample concentration was less than the RDL and less than $5x$ (or $10x$ for common lab contaminates) the blank concentration and is considered non-detect at the RDL. For Inorganic methods the sample concentration was less than the RDL and less than $10x$ the blank concentration and is considered non-detect at the RDL.
UJ	The analyte / compound was not detected above the reported sample Quantitation limit. However, the Quantitation limit is considered to be approximate due to associated quality assurance results and may or may not represent the actual limit of Quantitation to accurately and precisely report the analyte in the sample.



### Ford Motor Company – Livonia Transmission Project

# **DATA REVIEW**

### Livonia, Michigan

Volatile Organic Compounds (VOC) TO-15 Analysis

SDG #2007578 CADENA Verification Report: 2020-07-30

Analyses Performed By: Eurofins Air Toxics Folsom, California

Report #37863R Review Level: Tier III Project: 30050315.302.02

### **SUMMARY**

This data quality assessment summarizes the review of Sample Delivery Group (SDG) # 2007578 for samples collected in association with the Ford – Livonia, Michigan site. The review was conducted as a Tier III validation in addition to a verification/Tier II validation review performed by CADENA Inc. and included review of level IV laboratory data package completeness. Only elements of a Tier III validation effort (Tier III includes a detailed review of laboratory raw data to check for errors in calculation, calibration review, internal standard review and compound identification) and omitted deviations from the CADENA verification/Tier II report are documented in this report. Only analytical data associated with constituents of concern were reviewed for this validation. Field documentation was not included in this review. Included with this assessment are the validation annotated sample result sheets, and chain of custody. Analyses were performed on the following samples:

SDG	Sample ID	Lab ID	Matrix	Sample Collection Date	Parent Sample	/ TO-15 (Full Scan)	Analysis TO-15 (SIM)	MISC
	AA-34360CAPITOL- 01_071720	2007578-01A	Air	7/17/2020		x		
	IAB-34360CAPITOL- 02_071720	2007578-02A	Air	7/17/2020		х		
2007578	IAF-34360CAPITOL- 01_071720	2007578-03A	Air	7/17/2020		х		
	IAG-34360CAPITOL- 04_071720	2007578-04A	Air	7/17/2020		х		

#### ANALYTICAL DATA PACKAGE DOCUMENTATION

The table below is the evaluation of the data package completeness.

	Reported		Performance Acceptable		Not
Items Reviewed	No	Yes	No	Yes	Required
1. Sample receipt condition		Х		Х	
2. Requested analyses and sample results		Х		Х	
3. Master tracking list		Х		Х	
4. Methods of analysis		Х		Х	
5. Reporting limits		Х		Х	
6. Sample collection date		Х		Х	
7. Laboratory sample received date		Х		Х	
8. Sample preservation verification (as applicable)		Х		Х	
9. Sample preparation/extraction/analysis dates		Х		Х	
10. Fully executed Chain-of-Custody (COC) form		Х		Х	
11. Narrative summary of Quality Assurance or sample problems provided		х		Х	
12. Data Package Completeness and Compliance		Х		Х	

#### **DATA REVIEW**

#### **ORGANIC ANALYSIS INTRODUCTION**

Analyses were performed according to United States Environmental Protection Agency (USEPA) Method TO-15 (Full Scan). Data were reviewed in accordance with USEPA National Functional Guidelines of October 1999.

The data review process is an evaluation of data on a technical basis rather than a determination of contract compliance. As such, the standards against which the data are being weighed may differ from those specified in the analytical method. It is assumed that the data package represents the best efforts of the laboratory and had already been subjected to adequate and sufficient quality review prior to submission.

During the review process, laboratory qualified and unqualified data are verified against the supporting documentation. Based on this evaluation, qualifier codes may be added, deleted, or modified by the data reviewer. Results are qualified with the following codes in accordance with USEPA National Functional Guidelines:

- Concentration (C) Qualifiers
  - U The analyte was analyzed for but was not detected above the level of the reported sample quantitation limit.
  - B The compound has been found in the sample as well as its associated blank, its presence in the sample may be suspect.
- Quantitation (Q) Qualifiers
  - E The compound was quantitated above the calibration range.
  - D Concentration is based on a diluted sample analysis.
- Validation Qualifiers
  - J The result is an estimated quantity. The associated numerical value is the approximate concentration of the analyte in the sample.
  - UJ The analyte was analyzed for but was not detected. The reported quantitation limit is approximate and may be inaccurate or imprecise.
  - J+ The result is an estimated quantity, but the result may be biased high.
  - J- The result is an estimated quantity, but the result may be biased low.
  - UB Analyte considered non-detect at the listed value due to associated blank contamination.
  - N The analysis indicates the presence of a compound for which there is presumptive evidence to make a tentative identification.
  - R The sample results are rejected.

Two facts should be noted by all data users. First, the "R" flag means that the associated value is unusable. In other words, due to significant quality control (QC) problems, the analysis is invalid and provides no information as to whether the compound is present or not. "R" values should not appear on data tables because they cannot be relied upon, even as a last resort. The second fact to keep in mind is that no compound concentration, even if it has passed all QC tests, is guaranteed to be accurate. Strict QC serves to increase confidence in data but any value potentially contains error.

#### **VOLATILE ORGANIC COMPOUND (VOC) ANALYSES**

#### 1. Holding Times

The specified holding times for the following methods are presented in the following table.

Method	Matrix	Holding Time	Preservation	Return Canister Pressure
USEPA TO-15	Air	30 days from collection to analysis (Canister)	Ambient Temperature	< -2" Hg

All samples were analyzed within the specified holding time and canister return pressure / vacuum criteria.

#### 2. Mass Spectrometer Tuning

Mass spectrometer performance was acceptable and all analyses were performed within a 12-hour tune clock.

System performance and column resolution were acceptable.

#### 3. Calibration

Satisfactory instrument calibration is established to ensure that the instrument is capable of producing acceptable quantitative data. An initial calibration demonstrates that the instrument is capable of acceptable performance at the beginning of an experimental sequence. The continuing calibration verifies that the instrument daily performance is satisfactory.

#### 3.1 Initial Calibration

The method specifies percent relative standard deviation (%RSD) and relative response factor (RRF) limits for select compounds only. A technical review of the data applies limits to all compounds with no exceptions.

All target compounds associated with the initial calibration standards must exhibit a %RSD less than the control limit (30%) or a correlation coefficient greater than 0.99 and an RRF value greater than control limit (0.05).

All compounds associated with the initial calibrations were within the specified control limits.

#### 3.2 Continuing Calibration

All target compounds associated with the continuing calibration standard must exhibit a percent difference (%D) less than the control limit (30%) and RRF value greater than control limit (0.05).

All compounds associated with the continuing calibrations were within the specified control limits.

#### 4. Internal Standard Performance

Internal standard performance criteria ensure that the GC/MS sensitivity and response are stable during every sample analysis. The criteria requires the internal standard compounds associated with the VOC exhibit area counts that are not greater than 140% or less than 60% of the area counts of the associated continuing calibration standard.

All internal standard responses were within control limits.

#### DATA REVIEW

#### 5. Compound Identification

Compounds are identified on the GC/MS by using the analytes relative retention time and ion spectra.

All identified compounds met the specified criteria.

#### 6. Field Duplicate Sample Analysis

The field duplicate analysis is used to assess the precision of the field sampling procedures and analytical method. A control limit of 35% for air matrices is applied to the RPD between the parent sample and the field duplicate. In the instance when the parent and/or duplicate sample concentrations are not greater than five times the RL, a control limit of three times the RL is applied to the difference between the duplicate sample results.

A field duplicate was not performed on a sample location within this SDG.

#### 7. System Performance and Overall Assessment

Overall system performance was acceptable. Other than for those deviations specifically mentioned in this review, the overall data quality is within the guidelines specified in the method.

### DATA VALIDATION CHECKLIST FOR VOCs

VOCs: TO-15 ( Full Scan)	Re	Reported		Performance Acceptable	
	No	Yes	No	Yes	Required
GAS CHROMATOGRAPHY/MASS SPECTROM	ETRY (GC/	NS)			
Tier II Validation					
Canister return pressure (<-2"Hg)		X		Х	
Tier III Validation		1	!		
System performance and column resolution		X		Х	
Initial calibration %RSDs		X		Х	
Continuing calibration RRFs		X		Х	
Continuing calibration %Ds		X		Х	
Instrument tune and performance check		X		Х	
Ion abundance criteria for each instrument used		X		Х	
Internal standard		X		Х	
Field Duplicate Sample RPD					Х
Compound identification and quantitation					
A. Reconstructed ion chromatograms		X		Х	
B. Quantitation Reports		X		Х	
C. RT of sample compounds within the established R <sup>-</sup> windows	r	X		X	
D. Transcription/calculation errors present		X		Х	
E. Reporting limits adjusted to reflect sample dilutions		Х		Х	

Notes:

%RSD Relative standard deviation

%R Percent recovery

RPD Relative percent difference

%D Percent difference

### VALIDATION PERFORMED BY: Joseph C. Houser

SIGNATURE:


Jough c. House

DATE: August 11, 2020


PEER REVIEW: Dennis Capria

DATE: August 11, 2020

# CHAIN OF CUSTODY CORRECTED SAMPLE ANALYSIS DATA SHEETS



# NO CORRECTIONS/QUALIFERS ADDED TO SAMPLE ANALYSIS DATA SHEETS



**Air Toxics** 

#### MODIFIED EPA METHOD TO-15 GC/MS FULL SCAN

Client ID: Lab ID: Date/Time Collected: Media:	AA-34360CAPITOL-01_071720 2007578-01A 7/17/20 05:01 PM 6 Liter Summa Canister (100% Cert Ambie	Dilution Fact	Date/Time Analyzed:7/24/20 05:12 PMDilution Factor:1.68Instrument/Filename:msd21.i / 21072416		
Compound	CAS#	MDL (ug/m3)	LOD (ug/m3)	Rpt. Limit (ug/m3)	Amount (ug/m3)
1,1-Dichloroethene	75-35-4	0.054	0.17	0.67	Not Detected
1,4-Dioxane	123-91-1	0.041	0.15	0.60	0.16 J
cis-1,2-Dichloroethen	e 156-59-2	0.026	0.17	0.67	Not Detected
Tetrachloroethene	127-18-4	0.086	0.28	1.1	Not Detected
trans-1,2-Dichloroethe	ene 156-60-5	0.076	0.17	0.67	Not Detected
Trichloroethene	79-01-6	0.081	0.22	0.90	Not Detected
Vinyl Chloride	75-01-4	0.019	0.11	0.43	Not Detected
J = Estimated value. D: Analyte not within	the DoD scope of accreditation.				
Surrogates	CAS#			Limits	%Recovery
1,2-Dichloroethane-d4	17060-07-0			70-130	122
4-Bromofluorobenzen	e 460-00-4			70-130	97
Toluene-d8	2037-26-5			70-130	104

**Air Toxics** 

#### MODIFIED EPA METHOD TO-15 GC/MS FULL SCAN

Client ID: Lab ID: Date/Time Collected: Media:	IAB-34360CAPITOL-02_071720 2007578-02A 7/17/20 05:15 PM 6 Liter Summa Canister (100% Cert Ambie	Dilution Fact	Date/Time Analyzed:7/24/20 06:26 PMDilution Factor:1.71Instrument/Filename:msd21.i / 21072418		
Compound	CAS#	MDL (ug/m3)	LOD (ug/m3)	Rpt. Limit (ug/m3)	Amount (ug/m3)
1,1-Dichloroethene	75-35-4	0.055	0.17	0.68	Not Detected
1,4-Dioxane	123-91-1	0.042	0.15	0.62	0.19 J
cis-1,2-Dichloroethen	e 156-59-2	0.027	0.17	0.68	Not Detected
Tetrachloroethene	127-18-4	0.088	0.29	1.2	0.11 J
trans-1,2-Dichloroethe	ene 156-60-5	0.077	0.17	0.68	Not Detected
Trichloroethene	79-01-6	0.083	0.23	0.92	Not Detected
Vinyl Chloride	75-01-4	0.019	0.11	0.44	Not Detected
J = Estimated value. D: Analyte not within	the DoD scope of accreditation.				
Surrogates	CAS#			Limits	%Recovery
1,2-Dichloroethane-d4	4 17060-07-0			70-130	111
4-Bromofluorobenzen	e 460-00-4			70-130	106
Toluene-d8	2037-26-5			70-130	106

**Air Toxics** 

#### MODIFIED EPA METHOD TO-15 GC/MS FULL SCAN

Client ID: IAF-34360CAPITOL-01_071720   Lab ID: 2007578-03A   Date/Time Collected: 7/17/20 05:03 PM   Media: 6 Liter Summa Canister (100% Cert Ambier		Date/Time A Dilution Fact Instrument/F	tor:	7/24/20 07:04 PM 1.64 msd21.i / 21072419	
Compound	CAS#	MDL (ug/m3)	LOD (ug/m3)	Rpt. Limit ) (ug/m3)	Amount (ug/m3)
1,1-Dichloroethene	75-35-4	0.053	0.16	0.65	Not Detected
1,4-Dioxane	123-91-1	0.040	0.15	0.59	0.15 J
cis-1,2-Dichloroethen	e 156-59-2	0.026	0.16	0.65	Not Detected
Tetrachloroethene	127-18-4	0.084	0.28	1.1	0.12 J
trans-1,2-Dichloroethe	ene 156-60-5	0.074	0.16	0.65	Not Detected
Trichloroethene	79-01-6	0.079	0.22	0.88	Not Detected
Vinyl Chloride	75-01-4	0.018	0.10	0.42	Not Detected
J = Estimated value. D: Analyte not within	the DoD scope of accreditation.				
Surrogates	CAS#			Limits	%Recovery
1,2-Dichloroethane-d4	4 17060-07-0			70-130	114
4-Bromofluorobenzen	e 460-00-4			70-130	98
Toluene-d8	2037-26-5			70-130	106

**Air Toxics** 

#### MODIFIED EPA METHOD TO-15 GC/MS FULL SCAN

Client ID: Lab ID: Date/Time Collected: Media:	IAG-34360CAPITOL-04_071720 2007578-04A 7/17/20 04:59 PM 6 Liter Summa Canister (100% Cert Ambie	Date/Time A Dilution Fac Instrument/F	t <b>or:</b> 1.6	24/20 07:41 PM 34 sd21.i / 21072420	
Compound	CAS#	MDL (ug/m3)	LOD (ug/m3)	Rpt. Limit (ug/m3)	Amount (ug/m3)
1,1-Dichloroethene	75-35-4	0.053	0.16	0.65	Not Detected
1,4-Dioxane	123-91-1	0.040	0.15	0.59	0.33 J
cis-1,2-Dichloroethen	e 156-59-2	0.026	0.16	0.65	Not Detected
Tetrachloroethene	127-18-4	0.084	0.28	1.1	0.23 J
trans-1,2-Dichloroethe	ene 156-60-5	0.074	0.16	0.65	Not Detected
Trichloroethene	79-01-6	0.079	0.22	0.88	Not Detected
Vinyl Chloride	75-01-4	0.018	0.10	0.42	Not Detected
J = Estimated value. D: Analyte not within	the DoD scope of accreditation.				
Surrogates	CAS#			Limits	%Recovery
1,2-Dichloroethane-de	4 17060-07-0			70-130	122
4-Bromofluorobenzen	e 460-00-4			70-130	104
Toluene-d8	2037-26-5			70-130	104

### Analysis Request /Canister Chain of Custody

							oratory Us						-					
190 Rive I	Davina	Dd Suite D Coloom CA 050	~~	PID:		Workord	<sup>ler #:</sup> 24	<del>)0757</del>	8				Click li	nks belo	w to view	:		
		Rd. Suite B, Folsom, CA 956 5955; Fax (916) 351-8279	30				<u> </u>		Ŭ.					r Samplir				
Client:	0,000	Ford	PID:	NA	Δ	Special	Instructio	ns/Notes Re	enort		TE cie_1 2			Shroud V		Silyapere		je degjare
Project Na	me:	Ford LTP								urnarou			rcharges	may a	pply)			
Project Ma		Kris Hinskey	_ 	DCE, trans-1,2-DCE, 1,4-Dioxane, PCE, TCE and VC. Submit .# 30050315.0302.01					-4- 11		Turnarou							
Sampler:	Ŭ	Xenia Chan, Patrick Labadie				results ti	rough Ca	dena at jim.to	mali	a@cadena.cor	m. Cadena	Cani	ster vac	uum/Pre				Analyses
Site Name	:	34360 CAPITOL				1		V Reporting		_					se Only	e otes	yze	
Lab ID	s	ample Identification		Can #	1	ontroller #	Star	t Sampling formation		Stop Sar Inform	• •	Initial (in Hg)	Final (in Hg)	Receipt	Final (psig) Gas: N <sub>2</sub> / He	TO-15 (See Special Instructions/Notes)	Do Not Analyze	
							Date	Time		Date	Time	T iế	Fina	e la	<sup>-</sup> ina Gas	nstr	8	
DIA	AA-3	4360CAPITOL-01_071720	(	6L0976	1	938	7/16/20	20 17:55	5	7/17/2020	17:01	-29.5	-4.5			 X		<u>├──</u> ┤──
02A		4360CAPITOL-02_071720		6L0207	24	789	7/16/20:	20 18:07	,	7/17/2020	17:15	-29.5	-6.5	2233		х		
034	IAF-3	4360CAPITOL-01_071720	(	6L1655	22	198	7/16/20	20 18:04	Ļ	7/17/2020	17:03	-29.5	-4.5		a an	х		<u>+</u>
our	IAG-3	4360CAPITOL-04_071720	(	6L1537	25	145	7/16/20:	20 17:58	3	7/17/2020	16:59	-29.5	-4.5	1900		х		
				**										an the	george			
angeleg Gesenne			ļ															
22264 22423			<b></b>											9940	292			
langgadi Anggadi										**	-			Jan Sala	- <u>S</u> eries	[		
			<u> </u>											9404899	2014			
inder New you					_					18.49				gerre eg	1990 an			
anan Sasara	·		<b></b>											i parate				
			<u> </u>	<u></u>		-									an a			
renden er en			<b> </b>		-		**							e e e e e e e e e e e e e e e e e e e				
genus Refere		•••	<u> </u>	**						**					a ang p		$\square$	
Relinguiche	d hu: /Cir	gnature/Affiliation)	<u> </u>			<u> </u>				I				ana ang				
<u> </u>	2				Date 7/2 Date	1/20:	2e Tin	1200		Received by: (	EAI	12		7		2G	Time 09	.49
· · · · · · · · · · · · · · · · · · ·		, and the second second			Date		Tin	ne	ľ	Repeived by: (	Signature/Ai	ffiliation)			Date		Time	,
Relinquished	d by: (Siç	nature/Affiliation)			Date		Tin	ле	F	Received by: (	Signature/Al	ffiliation)			Date		Time	
	6.635						l ab l	lse Only										
Shipper Nan	ne:	Falso	Custody	y Seals Intac	t7	Yes			one	1 1							(Sensing	e znaceter
Sample	Transp	ortation Notice: Relinquishing sig								lionce with off	oppliaghie I	enel Ctat	- <b>F</b> adaa					
ordinance	s of any	kind. Relinquishing signature also	indicate	s agreement	t to hold h	armiess d	lefend, an	d indemnifv E	urofi	ns Air Toxics a	applicable in against anv r	uuai, State claim dem	and or a	a, and int action of	ernational any kind	related to	ulation	is, and
				ł	nandling, c	of shipping	of sample	es. D.O.T Hot	line (	(800) 467-4922	2				any anal,			meough,



7/30/2020 Mr. Jim Tomalia Arcadis U.S., Inc. 28550 Cabot Dr. Suite 500 Novi MI 48377

Project Name: Ford LTP Project #: Workorder #: 2007581

Dear Mr. Jim Tomalia

The following report includes the data for the above referenced project for sample(s) received on 7/23/2020 at Air Toxics Ltd.

The data and associated QC analyzed by TO-15 are compliant with the project requirements or laboratory criteria with the exception of the deviations noted in the attached case narrative.

Thank you for choosing Eurofins Air Toxics Inc. for your air analysis needs. Eurofins Air Toxics Inc. is committed to providing accurate data of the highest quality. Please feel free to contact the Project Manager: Ausha Scott at 916-985-1000 if you have any questions regarding the data in this report.

Regards,

Scott

Ausha Scott Project Manager

180 Blue Ravine Road, Suite B Folsom, CA 95630



#### WORK ORDER #: 2007581

#### Work Order Summary

CLIENT:	Mr. Jim Tomalia Arcadis U.S., Inc. 28550 Cabot Dr. Suite 500 Novi, MI 48377	BILL TO:	Accounts Payable Arcadis U.S., Inc. 630 Plaza Drive Suite 600 Highlands Ranch, CO 80129
PHONE:	517-819-0356	<b>P.O.</b> #	30050315.0302.01
FAX:		PROJECT #	Ford LTP
DATE RECEIVED: DATE COMPLETED:	07/23/2020 07/30/2020	CONTACT:	Ausha Scott

			KEUEIPI	FINAL
FRACTION #	NAME	<u>TEST</u>	VAC./PRES.	<b>PRESSURE</b>
01A	DUP-34360CAPITOL-01_071720	TO-15	7.8 "Hg	15.5 psi
02A	SSMP-34360CAPITOL-01_071720	TO-15	6.5 "Hg	15.5 psi
03A	Lab Blank	TO-15	NA	NA
04A	CCV	TO-15	NA	NA
05A	LCS	TO-15	NA	NA
05AA	LCSD	TO-15	NA	NA

CERTIFIED BY:

layes end

DATE: 07/30/20

DECEIDT

**ETNIAT** 

Technical Director

Certification numbers: AZ Licensure AZ0775, FL NELAP – E87680, LA NELAP – 02089, NH NELAP - 209218, NJ NELAP - CA016, NY NELAP - 11291, TX NELAP - T104704434-18-13, UT NELAP – CA009332019-11, VA NELAP - 460197, WA NELAP - C935 Name of Accreditation Body: NELAP/ORELAP (Oregon Environmental Laboratory Accreditation Program) Accreditation number: CA300005-011, Effective date: 10/18/2019, Expiration date: 10/17/2020. Eurofins Air Toxics, LLC certifies that the test results contained in this report meet all requirements of the NELAC standards

This report shall not be reproduced, except in full, without the written approval of Eurofins Air Toxics, LLC.

180 BLUE RAVINE ROAD, SUITE B FOLSOM, CA - 95630 (916) 985-1000 . (800) 985-5955 . FAX (916) 351-8279

#### LABORATORY NARRATIVE EPA Method TO-15 Arcadis U.S., Inc. Workorder# 2007581

Two 1 Liter Summa Canister (100% Certified) samples were received on July 23, 2020. The laboratory performed analysis via EPA Method TO-15 using GC/MS in the full scan mode.

#### **Receiving Notes**

There were no receiving discrepancies.

#### **Analytical Notes**

As per client project requirements, the laboratory has reported estimated values for target compound hits that are below the Reporting Limit but greater than the Method Detection Limit. Concentrations that are below the level at which the canister was certified may be false positives.

Dilution was performed on samples DUP-34360CAPITOL-01\_071720 and SSMP-34360CAPITOL-01\_071720 due to the presence of high level target species.

#### **Definition of Data Qualifying Flags**

Ten qualifiers may have been used on the data analysis sheets and indicates as follows:

B - Compound present in laboratory blank greater than reporting limit (background subtraction not performed).

J - Estimated value.

E - Exceeds instrument calibration range.

S - Saturated peak.

Q - Exceeds quality control limits.

U - Compound analyzed for but not detected above the reporting limit, LOD, or MDL value. See data page for project specific U-flag definition.

UJ- Non-detected compound associated with low bias in the CCV

N - The identification is based on presumptive evidence.

M - Reported value may be biased due to apparent matrix interferences.

CN - See Case Narrative.

File extensions may have been used on the data analysis sheets and indicates as follows:

a-File was requantified

b-File was quantified by a second column and detector

r1-File was requantified for the purpose of reissue

**Air Toxics** 

#### EPA METHOD TO-15 GC/MS FULL SCAN

Client ID: Lab ID: Date/Time Collected: Media:	DUP-34360CAPITOL-01_071720 2007581-01A 7/17/20 12:00 AM 1 Liter Summa Canister (100% Certified)	Date/Time A Dilution Fac Instrument/F	tor: 11.1	0 02:39 PM / j072713	
Compound	CAS#	MDL (ug/m3)	LOD (ug/m3)	Rpt. Limit (ug/m3)	Amount (ug/m3)
1,1-Dichloroethene	75-35-4	7.5	13	22	Not Detected
1,4-Dioxane	123-91-1	20	28	80	Not Detected
cis-1,2-Dichloroethen	e 156-59-2	5.7	13	22	Not Detected
Tetrachloroethene	127-18-4	10	22	38	9600
trans-1,2-Dichloroethe	ene 156-60-5	4.4	13	22	Not Detected
Trichloroethene	79-01-6	7.2	18	30	27 J
Vinyl Chloride	75-01-4	2.6	8.5	14	Not Detected
J = Estimated value. D: Analyte not within	the DoD scope of accreditation.				
Surrogates	CAS#			Limits	%Recovery
1,2-Dichloroethane-d4	17060-07-0			70-130	109
4-Bromofluorobenzen	e 460-00-4			70-130	87
Toluene-d8	2037-26-5			70-130	97

Air Toxics

#### EPA METHOD TO-15 GC/MS FULL SCAN

Client ID: Lab ID: Date/Time Collected: Media:	SSMP-34360CAPITOL-01_071720 2007581-02A 7/17/20 05:22 PM 1 Liter Summa Canister (100% Certified)	Date/Time A Dilution Fac Instrument/F	tor: 13.1	0 03:04 PM / j072714	
Compound	CAS#	MDL (ug/m3)	LOD (ug/m3)	Rpt. Limit (ug/m3)	Amount (ug/m3)
1,1-Dichloroethene	75-35-4	8.8	16	26	Not Detected
1,4-Dioxane	123-91-1	23	33	94	Not Detected
cis-1,2-Dichloroethen	e 156-59-2	6.8	16	26	Not Detected
Tetrachloroethene	127-18-4	12	27	44	9400
trans-1,2-Dichloroethe	ene 156-60-5	5.2	16	26	Not Detected
Trichloroethene	79-01-6	8.4	21	35	36
Vinyl Chloride	75-01-4	3.0	10	17	Not Detected
D: Analyte not within	the DoD scope of accreditation.				
Surrogates	CAS#			Limits	%Recovery
1,2-Dichloroethane-d4	4 17060-07-0			70-130	113
4-Bromofluorobenzen	e 460-00-4			70-130	90
Toluene-d8	2037-26-5			70-130	97

### **eurofins**

**Air Toxics** 

#### EPA METHOD TO-15 GC/MS FULL SCAN

Ford LTP **Client ID:** 

Lab ID:

Media:

Lab Blank 2007581-03A

NA - Not Applicable

Date/Time Collected: NA - Not Applicable

Date/Time Analyzed: 7/27/20 11:33 AM **Dilution Factor:** 1.00 Instrument/Filename:

msdj.i / j072707c

		MDL	LOD	Rpt. Limit	Amount
Compound	CAS#	(ug/m3)	(ug/m3)	(ug/m3)	(ug/m3)
1,1-Dichloroethene	75-35-4	0.67	1.2	2.0	Not Detected
1,4-Dioxane	123-91-1	1.8	2.5	7.2	Not Detected
cis-1,2-Dichloroethene	156-59-2	0.52	1.2	2.0	Not Detected
Tetrachloroethene	127-18-4	0.95	2.0	3.4	Not Detected
trans-1,2-Dichloroethene	156-60-5	0.40	1.2	2.0	Not Detected
Trichloroethene	79-01-6	0.64	1.6	2.7	Not Detected
Vinyl Chloride	75-01-4	0.23	0.77	1.3	Not Detected

D: Analyte not within the DoD scope of accreditation.

Surrogates	CAS#	Limits	%Recovery
1,2-Dichloroethane-d4	17060-07-0	70-130	127
4-Bromofluorobenzene	460-00-4	70-130	98
Toluene-d8	2037-26-5	70-130	94

# 🔅 eurofins

Air Toxics

### EPA METHOD TO-15 GC/MS FULL SCAN

#### Ford LTP

Client ID:	CCV		
Lab ID:	2007581-04A	Date/Time Analyzed:	7/27/20 08:43 AM
Date/Time Collected:	NA - Not Applicable	<b>Dilution Factor:</b>	1.00
Media:	NA - Not Applicable	Instrument/Filename:	msdj.i / j072702

Compound	CAS#	%Recovery
1,1-Dichloroethene	75-35-4	92
1,4-Dioxane	123-91-1	98
cis-1,2-Dichloroethene	156-59-2	96
Tetrachloroethene	127-18-4	114
trans-1,2-Dichloroethene	156-60-5	102
Trichloroethene	79-01-6	100
Vinyl Chloride	75-01-4	109

D: Analyte not within the DoD scope of accreditation.

Surrogates	CAS#	Limits	%Recovery
1,2-Dichloroethane-d4	17060-07-0	70-130	112
4-Bromofluorobenzene	460-00-4	70-130	113
Toluene-d8	2037-26-5	70-130	96

**Air Toxics** 

### EPA METHOD TO-15 GC/MS FULL SCAN

#### Ford LTP

Client ID:	LCS		
Lab ID:	2007581-05A	Date/Time Analyzed:	7/27/20 09:09 AM
Date/Time Collected:	NA - Not Applicable	Dilution Factor:	1.00
Media:	NA - Not Applicable	Instrument/Filename:	msdj.i / j072703

Compound	CAS#	%Recovery
1,1-Dichloroethene	75-35-4	100
1,4-Dioxane	123-91-1	90
cis-1,2-Dichloroethene	156-59-2	91
Tetrachloroethene	127-18-4	106
trans-1,2-Dichloroethene	156-60-5	114
Trichloroethene	79-01-6	100
Vinyl Chloride	75-01-4	116

D: Analyte not within the DoD scope of accreditation.

Surrogates	CAS#	Limits	%Recovery
1,2-Dichloroethane-d4	17060-07-0	70-130	123
4-Bromofluorobenzene	460-00-4	70-130	108
Toluene-d8	2037-26-5	70-130	97

\* % Recovery is calculated using unrounded analytical results.

### 🛟 eurofins

**Air Toxics** 

#### EPA METHOD TO-15 GC/MS FULL SCAN

#### Ford LTP

Client ID:	LCSD		
Lab ID:	2007581-05AA	Date/Time Analyzed:	7/27/20 09:36 AM
Date/Time Collected:	NA - Not Applicable	Dilution Factor:	1.00
Media:	NA - Not Applicable	Instrument/Filename:	msdj.i / j072704

Compound	CAS#	%Recovery
1,1-Dichloroethene	75-35-4	103
1,4-Dioxane	123-91-1	89
cis-1,2-Dichloroethene	156-59-2	94
Tetrachloroethene	127-18-4	107
trans-1,2-Dichloroethene	156-60-5	120
Trichloroethene	79-01-6	98
Vinyl Chloride	75-01-4	113

D: Analyte not within the DoD scope of accreditation.

Surrogates	CAS#	Limits	%Recovery
1,2-Dichloroethane-d4	17060-07-0	70-130	120
4-Bromofluorobenzene	460-00-4	70-130	115
Toluene-d8	2037-26-5	70-130	98

\* % Recovery is calculated using unrounded analytical results.

July 30, 2020



Kris Hinskey Arcadis Inc 10559 Citation Ave Suite 100 Brighton, MI 48116

CADENA project ID: E203631 Project: Ford Livonia Transmission Project - Soil Gas and Groundwater Project number: 30050315.0302.01 Client project scopereference: Sample COC only was used to define project analytical requirements. Laboratory: Eurofins Air Toxics -Folsom Laboratorysubmittal: 2007581 Sample date: 2020-07-17 Report received by CADENA: 2020-07-29 Initial DataVerification completed: 2020-07-30

2 Air samples were analyzed for TO-15 parameters.

No data qualifications or sample integrity issues were observed.

Data verification for the report specified above was completed using the Ford Motor Company Environmental Laboratory Technical Specification, the CADENA Standard Operating Procedure for the Verification of Environmental Analytical Data and the associated analytical methods as references for evaluating the batch QC, sample data and report content. The EPA National Functional Guidelines for validating organic and inorganic data were used as guidance when addressing out of control QC results and the associated data qualifiers.

Analytical results reported between RDL and MDL are flagged 'J' and considered estimated values.

The definitions of the qualifiers used for this data package are defined in the analytical report. CADENA valid qualifiers are defined in the table below. To view and download a PDF copy of the laboratory analytical report access the CADENA CLMS at <a href="http://clms.cadenaco.com/index.cfm">http://clms.cadenaco.com/index.cfm</a>.

Please contact me if you have any questions.

Sincerely,

Jim Tomalia

Project Scientist

CADENA Inc, 1099 Highland Drive, Suite E, Ann Arbor, MI 48108 517-819-0356

### **CADENA Valid Qualifiers**

Valid Qualifiers	Description
<	Less than the reported concentration.
>	Greater than the reported concentration.
В	The analyte / compound was detected in the associated blank. For Organic methods the sample concentration was greater than the RDL and less than 5x (or 10x for common lab contaminates) the blank concentration and is considered non-detect at the reported concentration. For Inorganic methods the sample concentration was greater than the RDL and less than 10x the blank concentration and is considered non-detect at the reported concentration.
Е	The analyte / Compound reported exceeds the calibration range and is considered estimated.
EMPC	Estimated Minimum Potential Contamination - Dioxin/Furan analyses only.
J	Indicates an estimated value. This flag is used either when estimating a concentration for a tentatively identified compound or when the data indicates the presence of an analyte / compound but the result is less than the sample Quantitation limit, but greater than zero. The flag is also used in data validation to indicate a reported value should be considered estimated due to associated quality assurance deficiencies.
J-	The result is an estimated quantity, but the result may be biased low.
JB	NON-DETECT AT THE CONCENTRATION REPORTED AND ESTIMATED
JH	The sample result is considered estimated and is potentially biased high.
JL	The sample result is considered estimated and is potentially biased low.
JUB	NON-DETECT AT THE REPORTING LIMIT AND ESTIMATED
NJ	Tentatively identified compound with approximated concentration.
R	Indicates the value is considered to be unusable. (Note: The analyte / compound may or may not be present.)
TNTC	Too Numerous to Count - Asbestos and Microbiological Results.
U	Indicates that the analyte / compound was analyzed for, but not detected.
UB	The analyte / compound was detected in the associated blank. For Organic methods the sample concentration was less than the RDL and less than $5x$ (or $10x$ for common lab contaminates) the blank concentration and is considered non-detect at the RDL. For Inorganic methods the sample concentration was less than the RDL and less than $10x$ the blank concentration and is considered non-detect at the RDL.
UJ	The analyte / compound was not detected above the reported sample Quantitation limit. However, the Quantitation limit is considered to be approximate due to associated quality assurance results and may or may not represent the actual limit of Quantitation to accurately and precisely report the analyte in the sample.



### Ford Motor Company – Livonia Transmission Project

### **DATA REVIEW**

### Livonia, Michigan

Volatile Organic Compounds (VOC) TO-15 Analysis

SDG #2007581 CADENA Verification Report: 2020-07-30

Analyses Performed By: Eurofins Air Toxics Folsom, California

Report #37864R Review Level: Tier III Project: 30050315.0302.02

### **SUMMARY**

This data quality assessment summarizes the review of Sample Delivery Group (SDG) # 2007581 for samples collected in association with the Ford – Livonia, Michigan site. The review was conducted as a Tier III validation in addition to a verification/Tier II validation review performed by CADENA Inc. and included review of level IV laboratory data package completeness. Only elements of a Tier III validation effort (Tier III includes a detailed review of laboratory raw data to check for errors in calculation, calibration review, internal standard review and compound identification) and omitted deviations from the CADENA verification/Tier II report are documented in this report. Only analytical data associated with constituents of concern were reviewed for this validation. Field documentation was not included in this review. Included with this assessment are the validation annotated sample result sheets, and chain of custody. Analyses were performed on the following samples:

SDG	Sample ID	Lab ID	Matrix	Sample Collection Date	Parent Sample	¢ TO-15 (Full Scan)	Analysis TO-15 (SIM)	MISC
2007581	DUP- 34360CAPITOL -01_071720	2007581-01A	Air	7/17/2020	SSMP- 34360CAPITOL- 01_071720	х		
	SSMP- 34360CAPITOL -01_071720	2007581-02A	Air	7/17/2020		x		

#### ANALYTICAL DATA PACKAGE DOCUMENTATION

The table below is the evaluation of the data package completeness.

	Rep	orted		mance ptable	Not	
Items Reviewed	No	Yes	No	Yes	Required	
1. Sample receipt condition		Х		Х		
2. Requested analyses and sample results		Х		Х		
3. Master tracking list		Х		Х		
4. Methods of analysis		Х		Х		
5. Reporting limits		Х		Х		
6. Sample collection date		Х		Х		
7. Laboratory sample received date		Х		Х		
8. Sample preservation verification (as applicable)		Х		Х		
9. Sample preparation/extraction/analysis dates		Х		Х		
10. Fully executed Chain-of-Custody (COC) form		Х		Х		
11. Narrative summary of Quality Assurance or sample problems provided		х		Х		
12. Data Package Completeness and Compliance		Х		Х		

#### **DATA REVIEW**

#### **ORGANIC ANALYSIS INTRODUCTION**

Analyses were performed according to United States Environmental Protection Agency (USEPA) Method TO-15 (Full Scan). Data were reviewed in accordance with USEPA National Functional Guidelines of October 1999.

The data review process is an evaluation of data on a technical basis rather than a determination of contract compliance. As such, the standards against which the data are being weighed may differ from those specified in the analytical method. It is assumed that the data package represents the best efforts of the laboratory and had already been subjected to adequate and sufficient quality review prior to submission.

During the review process, laboratory qualified and unqualified data are verified against the supporting documentation. Based on this evaluation, qualifier codes may be added, deleted, or modified by the data reviewer. Results are qualified with the following codes in accordance with USEPA National Functional Guidelines:

- Concentration (C) Qualifiers
  - U The analyte was analyzed for but was not detected above the level of the reported sample quantitation limit.
  - B The compound has been found in the sample as well as its associated blank, its presence in the sample may be suspect.
- Quantitation (Q) Qualifiers
  - E The compound was quantitated above the calibration range.
  - D Concentration is based on a diluted sample analysis.
- Validation Qualifiers
  - J The result is an estimated quantity. The associated numerical value is the approximate concentration of the analyte in the sample.
  - UJ The analyte was analyzed for but was not detected. The reported quantitation limit is approximate and may be inaccurate or imprecise.
  - J+ The result is an estimated quantity, but the result may be biased high.
  - J- The result is an estimated quantity, but the result may be biased low.
  - UB Analyte considered non-detect at the listed value due to associated blank contamination.
  - N The analysis indicates the presence of a compound for which there is presumptive evidence to make a tentative identification.
  - R The sample results are rejected.

Two facts should be noted by all data users. First, the "R" flag means that the associated value is unusable. In other words, due to significant quality control (QC) problems, the analysis is invalid and provides no information as to whether the compound is present or not. "R" values should not appear on data tables because they cannot be relied upon, even as a last resort. The second fact to keep in mind is that no compound concentration, even if it has passed all QC tests, is guaranteed to be accurate. Strict QC serves to increase confidence in data but any value potentially contains error.

#### **VOLATILE ORGANIC COMPOUND (VOC) ANALYSES**

#### 1. Holding Times

The specified holding times for the following methods are presented in the following table.

Method	Matrix	Holding Time	Preservation	Return Canister Pressure
USEPA TO-15	Air	30 days from collection to analysis (Canister)	Ambient Temperature	< -2" Hg

All samples were analyzed within the specified holding time and canister return pressure / vacuum criteria.

#### 2. Mass Spectrometer Tuning

Mass spectrometer performance was acceptable and all analyses were performed within a 12-hour tune clock.

System performance and column resolution were acceptable.

#### 3. Calibration

Satisfactory instrument calibration is established to ensure that the instrument is capable of producing acceptable quantitative data. An initial calibration demonstrates that the instrument is capable of acceptable performance at the beginning of an experimental sequence. The continuing calibration verifies that the instrument daily performance is satisfactory.

#### 3.1 Initial Calibration

The method specifies percent relative standard deviation (%RSD) and relative response factor (RRF) limits for select compounds only. A technical review of the data applies limits to all compounds with no exceptions.

All target compounds associated with the initial calibration standards must exhibit a %RSD less than the control limit (30%) or a correlation coefficient greater than 0.99 and an RRF value greater than control limit (0.05).

All compounds associated with the initial calibrations were within the specified control limits.

#### 3.2 Continuing Calibration

All target compounds associated with the continuing calibration standard must exhibit a percent difference (%D) less than the control limit (30%) and RRF value greater than control limit (0.05).

All compounds associated with the continuing calibrations were within the specified control limits.

#### 4. Internal Standard Performance

Internal standard performance criteria ensure that the GC/MS sensitivity and response are stable during every sample analysis. The criteria requires the internal standard compounds associated with the VOC exhibit area counts that are not greater than 140% or less than 60% of the area counts of the associated continuing calibration standard.

All internal standard responses were within control limits.

arcadis.com g:\project\_data\project chemistry\data validation reports\2020\37501-38000\37864\37864r\_34360 capitol ave.docx

#### DATA REVIEW

#### 5. Compound Identification

Compounds are identified on the GC/MS by using the analytes relative retention time and ion spectra.

All identified compounds met the specified criteria.

#### 6. Field Duplicate Sample Analysis

The field duplicate analysis is used to assess the precision of the field sampling procedures and analytical method. A control limit of 35% for air matrices is applied to the RPD between the parent sample and the field duplicate. In the instance when the parent and/or duplicate sample concentrations are not greater than five times the RL, a control limit of three times the RL is applied to the difference between the duplicate sample results.

Results (in µg/m<sup>3</sup>) for the field duplicate samples are summarized in the following table.

Sample ID / Duplicate ID	Compound	Sample Result	Duplicate Result	RPD
SSMP-34360CAPITOL-01_071720/	Tetrachloroethene	9600	9400	2.1%
DUP-34360CAPITOL-01_071720	Trichloroethene	27 J	36	AC

#### AC Acceptable

The calculated RPDs between the parent sample and field duplicate were acceptable.

#### 7. System Performance and Overall Assessment

The laboratory noted: Dilution was performed on samples DUP-34360CAPITOL-01\_071720 and SSMP-34360CAPITOL-01\_071720 due to the presence of high-level target species.

Overall system performance was acceptable. Other than for those deviations specifically mentioned in this review, the overall data quality is within the guidelines specified in the method.

#### DATA VALIDATION CHECKLIST FOR VOCs

VOCs: TO-15 ( Full Scan)	Re	Reported		Performance Acceptable	
	No	Yes	No	Yes	Required
GAS CHROMATOGRAPHY/MASS SPECTRO	METRY (GC/I	MS)			
Tier II Validation					
Canister return pressure (<-2"Hg)		X		X	
Tier III Validation		-	I		
System performance and column resolution		X		X	
Initial calibration %RSDs		Х		X	
Continuing calibration RRFs		Х		X	
Continuing calibration %Ds		Х		X	
Instrument tune and performance check		Х		X	
Ion abundance criteria for each instrument used		Х		X	
Internal standard		Х		X	
Field Duplicate Sample RPD		Х		X	
Compound identification and quantitation					
A. Reconstructed ion chromatograms		Х		X	
B. Quantitation Reports		Х		X	
C. RT of sample compounds within the established windows	RT	X		х	
D. Transcription/calculation errors present		Х		X	
E. Reporting limits adjusted to reflect sample dilutio	ns	Х		Х	

Notes:

%RSD Relative standard deviation

%R Percent recovery

RPD Relative percent difference

%D Percent difference

#### VALIDATION PERFORMED BY: Joseph C. Houser

SIGNATURE:


Jough c. House

DATE: August 11, 2020


PEER REVIEW: Dennis Capria

DATE: August 11, 2020

## CHAIN OF CUSTODY CORRECTED SAMPLE ANALYSIS DATA SHEETS



### NO CORRECTIONS/QUALIFERS ADDED TO SAMPLE ANALYSIS DATA SHEETS



### 🛟 eurofins

**Air Toxics** 

#### EPA METHOD TO-15 GC/MS FULL SCAN

Ford LTP

Client ID: Lab ID: Date/Time Collected: Media:	DUP-34360CAPITOL-01_071720 2007581-01A 7/17/20 12:00 AM 1 Liter Summa Canister (100% Certified)	D07581-01A Date/Time Analyzed: 7/27/20 02:39 PM   17/20 12:00 AM Dilution Factor: 11.1			
Compound	CAS#	MDL (ug/m3)	LOD (ug/m3)	Rpt. Limit (ug/m3)	Amount (ug/m3)
1,1-Dichloroethene	75-35-4	7.5	13	22	Not Detected
1,4-Dioxane	123-91-1	20	28	80	Not Detected
cis-1,2-Dichloroethen	e 156-59-2	5.7	13	22	Not Detected
Tetrachloroethene	127-18-4	10	22	38	9600
trans-1,2-Dichloroethe	ene 156-60-5	4.4	13	22	Not Detected
Trichloroethene	79-01-6	7.2	18	30	27 J
Vinyl Chloride	75-01-4	2.6	8.5	14	Not Detected
J = Estimated value. D: Analyte not within	the DoD scope of accreditation.				
Surrogates	CAS#			Limits	%Recovery
1,2-Dichloroethane-d4	4 17060-07-0			70-130	109
4-Bromofluorobenzen	e 460-00-4			70-130	87
Toluene-d8	2037-26-5			70-130	97

### 🛟 eurofins |

Air Toxics

#### EPA METHOD TO-15 GC/MS FULL SCAN

Ford LTP

Client ID: Lab ID: Date/Time Collected: Media:	SSMP-34360CAPITOL-01_071720 2007581-02A 7/17/20 05:22 PM 1 Liter Summa Canister (100% Certified)	007581-02A Date/Time Analyzed: 7/27/20 03:04 PM   /17/20 05:22 PM Dilution Factor: 13.1			
Compound	CAS#	MDL (ug/m3)	LOD (ug/m3)	Rpt. Limit (ug/m3)	Amount (ug/m3)
1,1-Dichloroethene	75-35-4	8.8	16	26	Not Detected
1,4-Dioxane	123-91-1	23	33	94	Not Detected
cis-1,2-Dichloroethen	e 156-59-2	6.8	16	26	Not Detected
Tetrachloroethene	127-18-4	12	27	44	9400
trans-1,2-Dichloroethe	ene 156-60-5	5.2	16	26	Not Detected
Trichloroethene	79-01-6	8.4	21	35	36
Vinyl Chloride	75-01-4	3.0	10	17	Not Detected
D: Analyte not within	the DoD scope of accreditation.				
Surrogates	CAS#			Limits	%Recovery
1,2-Dichloroethane-d4	4 17060-07-0			70-130	113
4-Bromofluorobenzen	e 460-00-4			70-130	90
Toluene-d8	2037-26-5			70-130	97

# Analysis Request /Canister Chain of Custody For Laboratory U2007581

			PID:	Worko	order #:		4			Click lir	nks belov	w to view:	:			
		Rd. Suite B, Folsom, CA 95 -5955; Fax (916) 351-8279	5630							1. The second	r Samplin Shroud Vi					
Client: Ford PID:				NA Specia	al Instructions/N	Notes: Repo	ort ONLY: 1,1-DC	CE, cis-1,2-	Turnaround Time (Rush surcharges may apply)							
Projec	t Name:	Ford LTP		DCE.1	trans-1,2-DCE, 1	4-Dioxane	PCE_TCE and	VC Submit	5 Day Turnaround Time							
Projec	t Manager:	Kris Hinskey	P.O.# 30050315	5.0302.01					Cani	ster Vac	:uum/Pre	ssure	Reque	Requested Analyses		
Sampl	ier:	Patrick Labadie, Xenia Cha	an	results	s through Cadena	a at jim.tome	alia@cadena.com	n. Cadena		<b></b>	Lab U	se Only	s ga			
Site N	ame:	34360 CAPITOL		#E203	631. Level IV Re	eporting					in de la compañía de		fote	lyz		
Lab ID	s	Sample Identification	Can #	Flow Controlie	Start Sa er Inform		Stop Sau Inform		Initial (in Hg)	Final (in Hg)	aipt	l (psig) N <sub>2</sub> / Hé	TO-15 (See Specia Instructions/Notes)	Not Analyze		
					Date	Time	Date	Time	nitia	Fina	Receipt	Final Gas:	TO-1 Instr	8		
OLA		CAPITOL-01_071720	1L1953	24362	7/17/2020		7/17/2020		-29.5	-7		and a second	×			
028	SSMP-3436	0CAPITOL-01_071720	1L1775	23588	7/17/2020	17:11	7/17/2020	17:22	-29.5	-6	and a		x	1		
nenn.								*-				1989 - P		1		
					**							20000		1		
										<b>–</b>	19000			<b>†</b>		
<i>11226</i>	***					~~						(and short)				
2059-7- 1	~~															
1997							**				en e	92222				
											1902					
							~~				and an and a					
Section Control					-+			~-				en e				
enteria. En enteria											and and a	an an the				
eren de la composition Composition de la composition de la comp									-~		2220					
				NA 68							970 a a	200028				
<u>946899</u>	<u> </u>															
		ignature/Affiliation ARCADI	5	Pate 7/21/2	DZO 1	200	Received by	_ E	ATT		7	Date	2020	Time 09	149	
		ignature/Affiliation)		Date	Time		Received by: (	Signature/Al	ffiliation)			Date		Time		
Relinqu	Jished by: (Si	ignature/Affiliation)		Date	Time		Received by: (	Signature/Al	ffiliation)			Date		Time		
					Lab Use	Only										
	r Name:	Felsn	Custody Seals Inta		es No	Non					· · · · · · · · · · · · · · · · · · ·					
Sa	imple Transi	portation Notice: Relinquishing	g signature on this doci	ument indicates the	at samples are st	nipped in co	mpliance with all	l applicable l	local, Stat	e, Feder	al, and in	ternationa	l laws, reç	Julation	s, and	
ordi	nances of an	y kind. Relinquishing signature a	also indicates agreeme	ent to hold harmless handling, of shipp					claim, den	nand, or	action, of	Fany kind,	related to	the col	llection,	