

7/23/2019 Mr. Jim Tomalia Arcadis U.S., Inc. 28550 Cabot Dr. Suite 500 Novi MI 48377

Project Name: Ford LTP Project #: Workorder #: 1907326

Dear Mr. Jim Tomalia

The following report includes the data for the above referenced project for sample(s) received on 7/16/2019 at Air Toxics Ltd.

The data and associated QC analyzed by Modified TO-15 are compliant with the project requirements or laboratory criteria with the exception of the deviations noted in the attached case narrative.

Thank you for choosing Eurofins Air Toxics Inc. for your air analysis needs. Eurofins Air Toxics Inc. is committed to providing accurate data of the highest quality. Please feel free to contact the Project Manager: Ausha Scott at 916-985-1000 if you have any questions regarding the data in this report.

Regards,

Scott

Ausha Scott Project Manager

A Eurofins Lancaster Laboratories Company

180 Blue Ravine Road, Suite B Folsom, CA 95630



#### WORK ORDER #: 1907326

#### Work Order Summary

CLIENT:	Mr. Jim Tomalia Arcadis U.S., Inc. 28550 Cabot Dr. Suite 500 Novi, MI 48377	BILL TO:	Accounts Payable Arcadis U.S., Inc. 630 Plaza Drive Suite 600 Highlands Ranch, CO 80129
PHONE:	517-819-0356	<b>P.O.</b> #	MI001454.0003 / 30016344
FAX:		PROJECT #	Ford LTP
DATE RECEIVED: DATE COMPLETED:	07/16/2019 07/23/2019	CONTACT:	Ausha Scott

			<b>KEUEIF I</b>	FINAL
FRACTION #	NAME	<u>TEST</u>	VAC./PRES.	<b>PRESSURE</b>
01A	AA-34766STANDISH-01_071119	Modified TO-15	8.5 "Hg	5 psi
02A	IAF-34766STANDISH-03_071119	Modified TO-15	7.5 "Hg	5 psi
03A	IAG-34766STANDISH-02_071119	Modified TO-15	6.5 "Hg	5 psi
04A	Lab Blank	Modified TO-15	NA	NA
05A	CCV	Modified TO-15	NA	NA
06A	LCS	Modified TO-15	NA	NA
06AA	LCSD	Modified TO-15	NA	NA

CERTIFIED BY:

Lai

07/23/19 DATE:

FINAT

DECEIDT

Technical Director

Certification numbers: AZ Licensure AZ0775, NJ NELAP - CA016, NY NELAP - 11291, TX NELAP - T104704434-15-9, UT NELAP CA0093332015-6, VA NELAP - 8113, WA NELAP - C935 Name of Accreditation Body: NELAP/ORELAP (Oregon Environmental Laboratory Accreditation Program) Accreditation number: CA300005, Effective date: 10/18/2015, Expiration date: 10/17/2016. Eurofins Air Toxics Inc.. certifies that the test results contained in this report meet all requirements of the NELAC standards

This report shall not be reproduced, except in full, without the written approval of Eurofins Air Toxics, Inc.

180 BLUE RAVINE ROAD, SUITE B FOLSOM, CA - 95630 (916) 985-1000. (800) 985-5955. FAX (916) 985-1020

Page 2 of 11

#### LABORATORY NARRATIVE Modified TO-15 Arcadis U.S., Inc. Workorder# 1907326

Three 6 Liter Summa Canister (100% Cert Ambient) samples were received on July 16, 2019. The laboratory performed analysis via modified EPA Method TO-15 using GC/MS in the full scan mode.

This workorder was independently validated prior to submittal using 'USEPA National Functional Guidelines' as generally applied to the analysis of volatile organic compounds in air. A rules-based, logic driven, independent validation engine was employed to assess completeness, evaluate pass/fail of relevant project quality control requirements and verification of all quantified amounts.

Method modifications taken to run these samples are summarized in the table below. Specific project requirements may over-ride the ATL modifications.

Requirement	TO-15	ATL Modifications
Initial Calibration	<pre><!--=30% RSD with 2 compounds allowed out to < 40% RSD</pre--></pre>	=30% RSD with 4 compounds allowed out to < 40% RSD</td
Blank and standards	Zero Air	UHP Nitrogen provides a higher purity gas matrix than zero air

#### **Receiving Notes**

🛟 eurofins

There were no receiving discrepancies.

#### **Analytical Notes**

As per client project requirements, the laboratory has reported estimated values for target compound hits that are below the Reporting Limit but greater than the Method Detection Limit. Concentrations that are below the level at which the canister was certified may be false positives.

#### **Definition of Data Qualifying Flags**

Eight qualifiers may have been used on the data analysis sheets and indicates as follows:

B - Compound present in laboratory blank greater than reporting limit (background subtraction not performed).

- J Estimated value.
- E Exceeds instrument calibration range.
- S Saturated peak.
- Q Exceeds quality control limits.

U - Compound analyzed for but not detected above the reporting limit, LOD, or MDL value. See data page for project specific U-flag definition.

UJ- Non-detected compound associated with low bias in the CCV

N - The identification is based on presumptive evidence.

File extensions may have been used on the data analysis sheets and indicates as follows:

a-File was requantified

b-File was quantified by a second column and detector



r1-File was requantified for the purpose of reissue

**Air Toxics** 

#### MODIFIED EPA METHOD TO-15 GC/MS FULL SCAN

Client ID: Lab ID: Date/Time Collected: Media:	AA-34766STANDISH-01_071119 1907326-01A 7/11/19 09:22 AM 6 Liter Summa Canister (100% Cert Ambie	Date/Time An Dilution Fact Instrument/F	t <b>or:</b> 1	7/17/19 05:20 PM I.87 nsd21.i / 21071711	
Compound	CAS#	MDL (ug/m3)	LOD (ug/m3)	Rpt. Limit (ug/m3)	Amount (ug/m3)
1,1-Dichloroethene	75-35-4	0.27	0.70	0.74	Not Detected
1,4-Dioxane	123-91-1	0.11	0.63	0.67	0.12 J
cis-1,2-Dichloroethen	e 156-59-2	0.27	0.70	0.74	Not Detected
Tetrachloroethene	127-18-4	0.68	1.2	1.3	Not Detected
trans-1,2-Dichloroethe	ene 156-60-5	0.38	0.70	0.74	Not Detected
Trichloroethene	79-01-6	0.23	0.94	1.0	Not Detected
Vinyl Chloride	75-01-4	0.19	0.45	0.48	Not Detected
J = Estimated value. D: Analyte not within	the DoD scope of accreditation.				
Surrogates	CAS#			Limits	%Recovery
1,2-Dichloroethane-d4	4 17060-07-0			70-130	117
4-Bromofluorobenzen	e 460-00-4			70-130	98
Toluene-d8	2037-26-5			70-130	99

**Air Toxics** 

#### MODIFIED EPA METHOD TO-15 GC/MS FULL SCAN

Client ID: Lab ID: Date/Time Collected: Media:	IAF-34766STANDISH-03_071119 1907326-02A 7/11/19 08:08 AM 6 Liter Summa Canister (100% Cert Ambie	Date/Time Ar Dilution Fact Instrument/F	or: 1	/17/19 05:58 PM .79 nsd21.i / 21071712	
Compound	CAS#	MDL (ug/m3)	LOD (ug/m3)	Rpt. Limit (ug/m3)	Amount (ug/m3)
1,1-Dichloroethene	75-35-4	0.26	0.67	0.71	Not Detected
1,4-Dioxane	123-91-1	0.11	0.61	0.64	0.12 J
cis-1,2-Dichloroethen	e 156-59-2	0.26	0.67	0.71	Not Detected
Tetrachloroethene	127-18-4	0.65	1.1	1.2	Not Detected
trans-1,2-Dichloroethe	ene 156-60-5	0.37	0.67	0.71	Not Detected
Trichloroethene	79-01-6	0.22	0.90	0.96	Not Detected
Vinyl Chloride	75-01-4	0.18	0.43	0.46	Not Detected
J = Estimated value. D: Analyte not within	the DoD scope of accreditation.				
Surrogates	CAS#			Limits	%Recovery
1,2-Dichloroethane-d4	4 17060-07-0			70-130	119
4-Bromofluorobenzen	e 460-00-4			70-130	97
Toluene-d8	2037-26-5			70-130	102

Air Toxics

#### MODIFIED EPA METHOD TO-15 GC/MS FULL SCAN

Client ID: Lab ID: Date/Time Collected: Media:	IAG-34766STANDISH-02_071119 1907326-03A 7/11/19 09:06 AM 6 Liter Summa Canister (100% Cert Ambie	Date/Time A Dilution Fact Instrument/F	tor:	7/17/19 06:37 PM 1.71 msd21.i / 21071713	
Compound	CAS#	MDL (ug/m3)	LOD (ug/m3)	Rpt. Limit (ug/m3)	Amount (ug/m3)
1,1-Dichloroethene	75-35-4	0.25	0.64	0.68	Not Detected
1,4-Dioxane	123-91-1	0.10	0.58	0.62	Not Detected
cis-1,2-Dichloroethen	e 156-59-2	0.24	0.64	0.68	Not Detected
Tetrachloroethene	127-18-4	0.62	1.1	1.2	Not Detected
trans-1,2-Dichloroethe	ene 156-60-5	0.35	0.64	0.68	Not Detected
Trichloroethene	79-01-6	0.21	0.86	0.92	Not Detected
Vinyl Chloride	75-01-4	0.18	0.41	0.44	Not Detected
D: Analyte not within	the DoD scope of accreditation.				
Surrogates	CAS#			Limits	%Recovery
1,2-Dichloroethane-de	4 17060-07-0			70-130	121
4-Bromofluorobenzen	e 460-00-4			70-130	102
Toluene-d8	2037-26-5			70-130	99

### **eurofins**

**Air Toxics** 

#### MODIFIED EPA METHOD TO-15 GC/MS FULL SCAN

Ford LTP **Client ID:** 

Lab ID:

Media:

Lab Blank 1907326-04A

Date/Time Collected: NA - Not Applicable

NA - Not Applicable

Date/Time Analyzed: **Dilution Factor:** Instrument/Filename:

1 00

1.00
msd21.i / 21071708c

7/17/19 03:05 PM

		MDL	LOD	Rpt. Limit	Amount
Compound	CAS#	(ug/m3)	(ug/m3)	(ug/m3)	(ug/m3)
1,1-Dichloroethene	75-35-4	0.14	0.37	0.40	Not Detected
1,4-Dioxane	123-91-1	0.060	0.34	0.36	Not Detected
cis-1,2-Dichloroethene	156-59-2	0.14	0.37	0.40	Not Detected
Tetrachloroethene	127-18-4	0.36	0.64	0.68	Not Detected
trans-1,2-Dichloroethene	156-60-5	0.20	0.37	0.40	Not Detected
Trichloroethene	79-01-6	0.12	0.50	0.54	Not Detected
Vinyl Chloride	75-01-4	0.10	0.24	0.26	Not Detected

Limits %Recovery Surrogates CAS# 70-130 1,2-Dichloroethane-d4 116 17060-07-0 70-130 94 4-Bromofluorobenzene 460-00-4 Toluene-d8 70-130 100 2037-26-5

**Air Toxics** 

#### MODIFIED EPA METHOD TO-15 GC/MS FULL SCAN

Ford LTP

Г

Client ID:	CCV		
Lab ID:	1907326-05A	Date/Time Analyzed:	7/17/19 11:50 AM
Date/Time Collected:	NA - Not Applicable	Dilution Factor:	1.00
Media:	NA - Not Applicable	Instrument/Filename:	msd21.i / 21071704

Compound	CAS#	%Recovery
1,1-Dichloroethene	75-35-4	94
1,4-Dioxane	123-91-1	96
cis-1,2-Dichloroethene	156-59-2	98
Tetrachloroethene	127-18-4	106
trans-1,2-Dichloroethene	156-60-5	98
Trichloroethene	79-01-6	105
Vinyl Chloride	75-01-4	96

D: Analyte not within the DoD scope of accreditation.

Surrogates	CAS#	Limits	%Recovery
1,2-Dichloroethane-d4	17060-07-0	70-130	103
4-Bromofluorobenzene	460-00-4	70-130	98
Toluene-d8	2037-26-5	70-130	106

### 🔅 eurofins

**Air Toxics** 

#### MODIFIED EPA METHOD TO-15 GC/MS FULL SCAN

Ford LTP

Г

Client ID:	LCS		
Lab ID:	1907326-06A	Date/Time Analyzed:	7/17/19 12:40 PM
Date/Time Collected:	NA - Not Applicable	Dilution Factor:	1.00
Media:	NA - Not Applicable	Instrument/Filename:	msd21.i / 21071705

Compound	CAS#	%Recovery
1,1-Dichloroethene	75-35-4	90
1,4-Dioxane	123-91-1	95
cis-1,2-Dichloroethene	156-59-2	102
Tetrachloroethene	127-18-4	108
trans-1,2-Dichloroethene	156-60-5	84
Trichloroethene	79-01-6	103
Vinyl Chloride	75-01-4	93

D: Analyte not within the DoD scope of accreditation.

Surrogates	CAS#	Limits	%Recovery
1,2-Dichloroethane-d4	17060-07-0	70-130	102
4-Bromofluorobenzene	460-00-4	70-130	97
Toluene-d8	2037-26-5	70-130	106

**Air Toxics** 

#### MODIFIED EPA METHOD TO-15 GC/MS FULL SCAN

Ford LTP

Client ID:	LCSD		
Lab ID:	1907326-06AA	Date/Time Analyzed:	7/17/19 01:55 PM
Date/Time Collected:	NA - Not Applicable	Dilution Factor:	1.00
Media:	NA - Not Applicable	Instrument/Filename:	msd21.i / 21071706

Compound	CAS#	%Recovery
1,1-Dichloroethene	75-35-4	95
1,4-Dioxane	123-91-1	93
cis-1,2-Dichloroethene	156-59-2	105
Tetrachloroethene	127-18-4	98
trans-1,2-Dichloroethene	156-60-5	86
Trichloroethene	79-01-6	102
Vinyl Chloride	75-01-4	97

D: Analyte not within the DoD scope of accreditation.

Surrogates	CAS#	Limits	%Recovery
1,2-Dichloroethane-d4	17060-07-0	70-130	104
4-Bromofluorobenzene	460-00-4	70-130	102
Toluene-d8	2037-26-5	70-130	106

\* % Recovery is calculated using unrounded analytical results.

July 23, 2019



Kris Hinskey Arcadis Inc 10559 Citation Ave Suite 100 Brighton, MI 48116

CADENA project ID: E203631 Project: Ford Livonia Transmission Project - OFF-SITE - Soil Gas and Groundwater Project number: MI001454.0002/3/4.00002/2B/3B Client project scope reference: Sample COC only was used to define project analytical requirements. Laboratory: Eurofins Air Toxics - Folsom Laboratory submittal: 1907326 Sample date: 2019-07-11 Report received by CADENA: 2019-07-23 Initial Data Verification completed by CADENA: 2019-07-23

3 Air samples were analyzed for TO-15 parameters.

There were no significant QC anomalies or exceptions to report.

Data verification for the report specified above was completed using the Ford Motor Company Environmental Laboratory Technical Specification, the CADENA Standard Operating Procedure for the Verification of Environmental Analytical Data and the associated analytical methods as references for evaluating the batch QC, sample data and report content. The EPA National Functional Guidelines for validating organic and inorganic data were used as guidance when addressing out of control QC results and the associated data qualifiers.

Analytical results reported between RDL and MDL are flagged 'J' and considered estimated values.

The definitions of the qualifiers used for this data package are defined in the analytical report. CADENA valid qualifiers are defined in the table below. To view and download a PDF copy of the laboratory analytical report access the CADENA CLMS at <a href="http://clms.cadenaco.com/index.cfm">http://clms.cadenaco.com/index.cfm</a>.

Please contact me if you have any questions.

Sincerely,

Jim Tomalia

**Project Scientist** 

CADENA Inc, 1099 Highland Drive, Suite E, Ann Arbor, MI 48108 517-819-0356

### **CADENA Valid Qualifiers**

Valid Qualifiers	Description
<	Less than the reported concentration.
>	Greater than the reported concentration.
В	The analyte / compound was detected in the associated blank. For Organic methods the sample concentration was greater than the RDL and less than 5x (or 10x for common lab contaminates) the blank concentration and is considered non-detect at the reported concentration. For Inorganic methods the sample concentration was greater than the RDL and less than 10x the blank concentration and is considered non-detect at the reported concentration.
Е	The analyte / Compound reported exceeds the calibration range and is considered estimated.
EMPC	Estimated Minimum Potential Contamination - Dioxin/Furan analyses only.
J	Indicates an estimated value. This flag is used either when estimating a concentration for a tentatively identified compound or when the data indicates the presence of an analyte / compound but the result is less than the sample Quantitation limit, but greater than zero. The flag is also used in data validation to indicate a reported value should be considered estimated due to associated quality assurance deficiencies.
J-	The result is an estimated quantity, but the result may be biased low.
JB	NON-DETECT AT THE CONCENTRATION REPORTED AND ESTIMATED
JH	The sample result is considered estimated and is potentially biased high.
JL	The sample result is considered estimated and is potentially biased low.
JUB	NON-DETECT AT THE REPORTING LIMIT AND ESTIMATED
NJ	Tentatively identified compound with approximated concentration.
R	Indicates the value is considered to be unusable. (Note: The analyte / compound may or may not be present.)
TNTC	Too Numerous to Count - Asbestos and Microbiological Results.
U	Indicates that the analyte / compound was analyzed for, but not detected.
UB	The analyte / compound was detected in the associated blank. For Organic methods the sample concentration was less than the RDL and less than $5x$ (or $10x$ for common lab contaminates) the blank concentration and is considered non-detect at the RDL. For Inorganic methods the sample concentration was less than the RDL and less than $10x$ the blank concentration and is considered non-detect at the RDL.
UJ	The analyte / compound was not detected above the reported sample Quantitation limit. However, the Quantitation limit is considered to be approximate due to associated quality assurance results and may or may not represent the actual limit of Quantitation to accurately and precisely report the analyte in the sample.



### Ford Motor Company – Livonia Transmission Project

# **DATA REVIEW**

### Livonia, Michigan

Volatile Organic Compounds (VOC) TO-15 Analysis

SDG #1907326 CADENA Verification Report: 2019-07-23

Analyses Performed By: Eurofins Air Toxics Folsom, California

Report #34145R Review Level: Tier III Project: 30016346.00003 (MI001454.0004.00002)

### **SUMMARY**

This data quality assessment summarizes the review of Sample Delivery Group (SDG) # 1907326 for samples collected in association with the Ford – Livonia, Michigan site. The review was conducted as a Tier III validation in addition to a verification/Tier II validation review performed by CADENA Inc. and included review of level IV laboratory data package completeness. Only elements of a Tier III validation effort (Tier III includes a detailed review of laboratory raw data to check for errors in calculation, calibration review, internal standard review and compound identification) and omitted deviations from the CADENA verification/Tier II report are documented in this report. Only analytical data associated with constituents of concern were reviewed for this validation. Field documentation was not included in this review. Included with this assessment are the validation annotated sample result sheets, and chain of custody. Analyses were performed on the following samples:

				Sample				ļ	Analysis		
SDG	Sample ID	Lab ID	Matrix	Collection Date	Falelii	TO-15 (Full Scan)	TO-15 (SIM)	MISC			
	AA-34766STANDISH- 01_071119	1907326-01A	Air	7/11/2019		х					
1907326	IAF-34766STANDISH- 03_071119	1907326-02A	Air	7/11/2019		х					
	IAG-34766STANDISH- 02_071119	1907326-03A	Air	7/11/2019		x					

#### ANALYTICAL DATA PACKAGE DOCUMENTATION

The table below is the evaluation of the data package completeness.

	Rep	orted	Performance Acceptable		Not
Items Reviewed	No	Yes	No	Yes	Required
1. Sample receipt condition		Х		Х	
2. Requested analyses and sample results		Х		Х	
3. Master tracking list		Х		Х	
4. Methods of analysis		Х		Х	
5. Reporting limits		Х		Х	
6. Sample collection date		Х		Х	
7. Laboratory sample received date		Х		Х	
8. Sample preservation verification (as applicable)		Х		Х	
9. Sample preparation/extraction/analysis dates		Х		Х	
10. Fully executed Chain-of-Custody (COC) form		Х		Х	
11. Narrative summary of Quality Assurance or sample problems provided		х		Х	
12. Data Package Completeness and Compliance		Х		Х	

#### **DATA REVIEW**

#### **ORGANIC ANALYSIS INTRODUCTION**

Analyses were performed according to United States Environmental Protection Agency (USEPA) Method TO-15 (Full Scan). Data were reviewed in accordance with USEPA National Functional Guidelines of October 1999.

The data review process is an evaluation of data on a technical basis rather than a determination of contract compliance. As such, the standards against which the data are being weighed may differ from those specified in the analytical method. It is assumed that the data package represents the best efforts of the laboratory and had already been subjected to adequate and sufficient quality review prior to submission.

During the review process, laboratory qualified and unqualified data are verified against the supporting documentation. Based on this evaluation, qualifier codes may be added, deleted, or modified by the data reviewer. Results are qualified with the following codes in accordance with USEPA National Functional Guidelines:

- Concentration (C) Qualifiers
  - U The analyte was analyzed for but was not detected above the level of the reported sample quantitation limit.
  - B The compound has been found in the sample as well as its associated blank, its presence in the sample may be suspect.
- Quantitation (Q) Qualifiers
  - E The compound was quantitated above the calibration range.
  - D Concentration is based on a diluted sample analysis.
- Validation Qualifiers
  - J The result is an estimated quantity. The associated numerical value is the approximate concentration of the analyte in the sample.
  - UJ The analyte was analyzed for but was not detected. The reported quantitation limit is approximate and may be inaccurate or imprecise.
  - J+ The result is an estimated quantity, but the result may be biased high.
  - J- The result is an estimated quantity, but the result may be biased low.
  - UB Analyte considered non-detect at the listed value due to associated blank contamination.
  - N The analysis indicates the presence of a compound for which there is presumptive evidence to make a tentative identification.
  - R The sample results are rejected.

Two facts should be noted by all data users. First, the "R" flag means that the associated value is unusable. In other words, due to significant quality control (QC) problems, the analysis is invalid and provides no information as to whether the compound is present or not. "R" values should not appear on data tables because they cannot be relied upon, even as a last resort. The second fact to keep in mind is that no compound concentration, even if it has passed all QC tests, is guaranteed to be accurate. Strict QC serves to increase confidence in data but any value potentially contains error.

#### **VOLATILE ORGANIC COMPOUND (VOC) ANALYSES**

#### 1. Holding Times

The specified holding times for the following methods are presented in the following table.

Method	Matrix	Holding Time	Preservation	Return Canister Pressure
USEPA TO-15	Air	30 days from collection to analysis (Canister)	Ambient Temperature	< -2" Hg

All samples were analyzed within the specified holding time and canister return pressure / vacuum criteria.

#### 2. Mass Spectrometer Tuning

Mass spectrometer performance was acceptable and all analyses were performed within a 12-hour tune clock.

System performance and column resolution were acceptable.

#### 3. Calibration

Satisfactory instrument calibration is established to ensure that the instrument is capable of producing acceptable quantitative data. An initial calibration demonstrates that the instrument is capable of acceptable performance at the beginning of an experimental sequence. The continuing calibration verifies that the instrument daily performance is satisfactory.

#### 3.1 Initial Calibration

The method specifies percent relative standard deviation (%RSD) and relative response factor (RRF) limits for select compounds only. A technical review of the data applies limits to all compounds with no exceptions.

All target compounds associated with the initial calibration standards must exhibit a %RSD less than the control limit (30%) or a correlation coefficient greater than 0.99 and an RRF value greater than control limit (0.05).

All compounds associated with the initial calibrations were within the specified control limits.

#### 3.2 Continuing Calibration

All target compounds associated with the continuing calibration standard must exhibit a percent difference (%D) less than the control limit (30%) and RRF value greater than control limit (0.05).

All compounds associated with the continuing calibrations were within the specified control limits.

#### 4. Internal Standard Performance

Internal standard performance criteria ensure that the GC/MS sensitivity and response are stable during every sample analysis. The criteria requires the internal standard compounds associated with the VOC exhibit area counts that are not greater than 140% or less than 60% of the area counts of the associated continuing calibration standard.

All internal standard responses were within control limits.

#### DATA REVIEW

#### 5. Compound Identification

Compounds are identified on the GC/MS by using the analytes relative retention time and ion spectra.

All identified compounds met the specified criteria.

#### 6. Field Duplicate Sample Analysis

The field duplicate analysis is used to assess the precision of the field sampling procedures and analytical method. A control limit of 35% for air matrices is applied to the RPD between the parent sample and the field duplicate. In the instance when the parent and/or duplicate sample concentrations are not greater than five times the RL, a control limit of one times the RL is applied to the difference between the duplicate sample results.

A field duplicate was not performed on a sample location within this SDG.

#### 7. System Performance and Overall Assessment

Overall system performance was acceptable. Other than for those deviations specifically mentioned in this review, the overall data quality is within the guidelines specified in the method.

#### DATA VALIDATION CHECKLIST FOR VOCs

VOCs: TO-15 ( Full Scan)	Re	Reported		Performance Acceptable	
	No	Yes	No	Yes	Required
GAS CHROMATOGRAPHY/MASS SPECTROME	TRY (GC/	MS)			
Tier II Validation					
Canister return pressure (<-2"Hg)		X		Х	
Tier III Validation		-	!		
System performance and column resolution		X		Х	
Initial calibration %RSDs		X		Х	
Continuing calibration RRFs		Х		Х	
Continuing calibration %Ds		X		Х	
Instrument tune and performance check		Х		Х	
Ion abundance criteria for each instrument used		X		Х	
Internal standard		Х		Х	
Field Duplicate Sample RPD					Х
Compound identification and quantitation					
A. Reconstructed ion chromatograms		X		Х	
B. Quantitation Reports		X		Х	
C. RT of sample compounds within the established RT windows		X		X	
D. Transcription/calculation errors present		X		Х	
E. Reporting limits adjusted to reflect sample dilutions		Х		Х	

Notes:

%RSD Relative standard deviation

%R Percent recovery

RPD Relative percent difference

%D Percent difference

#### VALIDATION PERFORMED BY: Joseph C. Houser

SIGNATURE:


Jough c. Honsen

DATE: September 20, 2019


PEER REVIEW: Dennis Capria

DATE: September 25, 2019

# CHAIN OF CUSTODY CORRECTED SAMPLE ANALYSIS DATA SHEETS



# NO CORRECTIONS/QUALIFERS ADDED TO SAMPLE ANALYSIS DATA SHEETS



**Air Toxics** 

#### MODIFIED EPA METHOD TO-15 GC/MS FULL SCAN

Client ID: Lab ID: Date/Time Collected: Media:	<b>Collected:</b> 7/11/19 09:22 AM <b>Dilution Factor:</b> 1.87		7/17/19 05:20 PM 1.87 msd21.i / 21071711		
Compound	CAS#	MDL (ug/m3)	LOD (ug/m3)	Rpt. Limit (ug/m3)	Amount (ug/m3)
1,1-Dichloroethene	75-35-4	0.27	0.70	0.74	Not Detected
1,4-Dioxane	123-91-1	0.11	0.63	0.67	0.12 J
cis-1,2-Dichloroethen	e 156-59-2	0.27	0.70	0.74	Not Detected
Tetrachloroethene	127-18-4	0.68	1.2	1.3	Not Detected
trans-1,2-Dichloroethe	ene 156-60-5	0.38	0.70	0.74	Not Detected
Trichloroethene	79-01-6	0.23	0.94	1.0	Not Detected
Vinyl Chloride	75-01-4	0.19	0.45	0.48	Not Detected
J = Estimated value. D: Analyte not within	the DoD scope of accreditation.				
Surrogates	CAS#			Limits	%Recovery
1,2-Dichloroethane-d4	4 17060-07-0			70-130	117
4-Bromofluorobenzen	e 460-00-4			70-130	98
Toluene-d8	2037-26-5			70-130	99

**Air Toxics** 

#### MODIFIED EPA METHOD TO-15 GC/MS FULL SCAN

Client ID: Lab ID: Date/Time Collected: Media:	IAF-34766STANDISH-03_071119 1907326-02A 7/11/19 08:08 AM 6 Liter Summa Canister (100% Cert Ambie	Dilution Fact	Date/Time Analyzed:7/17/19 05:58 PMDilution Factor:1.79Instrument/Filename:msd21.i / 21071712		
Compound	CAS#	MDL (ug/m3)	LOD (ug/m3)	Rpt. Limit (ug/m3)	Amount (ug/m3)
1,1-Dichloroethene	75-35-4	0.26	0.67	0.71	Not Detected
1,4-Dioxane	123-91-1	0.11	0.61	0.64	0.12 J
cis-1,2-Dichloroethen	e 156-59-2	0.26	0.67	0.71	Not Detected
Tetrachloroethene	127-18-4	0.65	1.1	1.2	Not Detected
trans-1,2-Dichloroethe	ene 156-60-5	0.37	0.67	0.71	Not Detected
Trichloroethene	79-01-6	0.22	0.90	0.96	Not Detected
Vinyl Chloride	75-01-4	0.18	0.43	0.46	Not Detected
J = Estimated value. D: Analyte not within	the DoD scope of accreditation.				
Surrogates	CAS#			Limits	%Recovery
1,2-Dichloroethane-d4	4 17060-07-0			70-130	119
4-Bromofluorobenzen	e 460-00-4			70-130	97
Toluene-d8	2037-26-5			70-130	102

Air Toxics

#### MODIFIED EPA METHOD TO-15 GC/MS FULL SCAN

Client ID:         IAG-34766STANDISH-02_071119           Lab ID:         1907326-03A           Date/Time Collected:         7/11/19 09:06 AM           Media:         6 Liter Summa Canister (100% Cert Ambier		Date/Time A Dilution Fact Instrument/F	tor:	7/17/19 06:37 PM 1.71 msd21.i / 21071713	
Compound	CAS#	MDL (ug/m3)	LOD (ug/m3)	Rpt. Limit (ug/m3)	Amount (ug/m3)
1,1-Dichloroethene	75-35-4	0.25	0.64	0.68	Not Detected
1,4-Dioxane	123-91-1	0.10	0.58	0.62	Not Detected
cis-1,2-Dichloroethen	e 156-59-2	0.24	0.64	0.68	Not Detected
Tetrachloroethene	127-18-4	0.62	1.1	1.2	Not Detected
trans-1,2-Dichloroethe	ene 156-60-5	0.35	0.64	0.68	Not Detected
Trichloroethene	79-01-6	0.21	0.86	0.92	Not Detected
Vinyl Chloride	75-01-4	0.18	0.41	0.44	Not Detected
D: Analyte not within	the DoD scope of accreditation.				
Surrogates	CAS#			Limits	%Recovery
1,2-Dichloroethane-de	4 17060-07-0			70-130	121
4-Bromofluorobenzen	e 460-00-4			70-130	102
Toluene-d8	2037-26-5			70-130	99

### Analysis Request /Canister Chain of Custody

	e Ravine Rd. Suite B, Folsom, CA 95 800) 985-5955;  Fax (916) 351-8279	630 PID: _		Workord	er #:	ι <b>γ</b> ,	<u>190</u> 732	6		<u>Canister</u>	i <mark>ks below</mark> Sampling Shroud Vi	g Guide	: 		
Client:	Ford	PID:	NA	Special	Instructions/M	lotes: Repo	rt ONLY: 1,1-DO	CE, cis-1,2-	T				rcharges	may apply	)
Project N			)1454.0003 /			1.Diovana	PCE, TCE and	VC Submit			5 Day	Turnarou	ind Time		
-	Manager: Kris Hinskey		0016344		. , ,				Cani	ster Vac	uum/Pres	ssure	Requ	ested Anal	yaes
Sampler	· · · · · · · · · · · · · · · · · · ·			results th	nrough Cadena	a at jim.toma	lia@cadena.co	m. Cadena			Lab U	se Only	tes	8	Т
Site Nan				#E20363	31. Level IV Re	porting			(bļ	(j)		He	No al ce	laft	
Lab	Sample Identification	Can #	Flow C	ontrolier #	Start Sa Inform		Stop Sa Inform		Initial (in Hg)	Final (in Hg)	Receipt	Final (psig) Gas: N <sub>2</sub> / He	10-15 (See Special Instructions/Notes	Not Analyze	
ID	·			"	Date	Time	Date	Time	Initi	Lin I	Å	E u Ga	Inst	പ്പ	
OIA	AA-34766STANDISH-01_071119	6L0649	) 22	187	7/10/2019	9:25	7/11/2019	9:22	-29	-7		an a	Х		
02A	IAF-34766STANDISH-03_071119	6L1113	3 40	339	7/10/2019	9:16	7/11/2019	8:08	-29	-6		apatana.	×		
03A	IAG-34766STANDISH-02_071119	6L0867	22	286	7/10/2019	9:20	7/11/2019	9:06	-29	-5.5	tine en tre		×		
90029	DUP-34766STANDISH-01_071119	6L1317	22	078	7/10/2019		7/11/2019		-29	-12				X	
1996											and a set	14442	<u> </u>		
												San mening dari Angeleri	<u> </u>	<u></u>	
and and a											28228	and and a	<u> </u>		1
											111111	ageddda			
													<u> </u>		_
geologi Maria										<u> </u>			<u> </u>		
en al Arg													4	<u></u>	_
										ļ				- <b> </b>	
														┿╼╍┢╾	_
													<u> </u>	+	_
												Sector Dete	1	1771-00	
Relinquis	shed by: (Signature/Affiliation) Opm Hune / Al	(udis	Date	1/12/19	2- Time	500	Received by:	1) t	A')L			Date 7/(	6/12	Time 104	D
Relinquis	shed by: (Signature/Affiliation)		Date		Time		Received by:	(Signature/At	filiation)			Date		Time	
Relinquis	shed by: (Signature/Affiliation)		Date		Time		Received by:	(Signature/A	filiation)			Date		Time	
			I		🔨 Lab Use			~^^							
Shipper I	Name: <u>Gel 6</u> nple Transportation Notice: Relinquishing	Custody Sea		(  Y€	ns ∕ No	Nor	ie (7Č	DOD							

handling, of shipping of samples. D.O.T Hotline (800) 467-4922



7/22/2019 Mr. Jim Tomalia Arcadis U.S., Inc. 28550 Cabot Dr. Suite 500 Novi MI 48377

Project Name: Ford LTP Project #: Workorder #: 1907328

Dear Mr. Jim Tomalia

The following report includes the data for the above referenced project for sample(s) received on 7/16/2019 at Air Toxics Ltd.

The data and associated QC analyzed by TO-15 are compliant with the project requirements or laboratory criteria with the exception of the deviations noted in the attached case narrative.

Thank you for choosing Eurofins Air Toxics Inc. for your air analysis needs. Eurofins Air Toxics Inc. is committed to providing accurate data of the highest quality. Please feel free to contact the Project Manager: Ausha Scott at 916-985-1000 if you have any questions regarding the data in this report.

Regards,

Scott

Ausha Scott Project Manager

A Eurofins Lancaster Laboratories Company

180 Blue Ravine Road, Suite B Folsom, CA 95630



#### WORK ORDER #: 1907328

#### Work Order Summary

CLIENT:	Mr. Jim Tomalia Arcadis U.S., Inc. 28550 Cabot Dr. Suite 500 Novi, MI 48377	BILL TO:	Accounts Payable Arcadis U.S., Inc. 630 Plaza Drive Suite 600 Highlands Ranch, CO 80129
PHONE:	517-819-0356	<b>P.O.</b> #	MI001454.0003/30016344
FAX:		PROJECT #	Ford LTP
DATE RECEIVED: DATE COMPLETED:	07/16/2019 07/22/2019	CONTACT:	Ausha Scott

			RECEIPT	FINAL
FRACTION #	NAME	TEST	VAC./PRES.	PRESSURE
01A	SSMP-34766STANDISH-01_071119	TO-15	6.5 "Hg	15 psi
02A	Lab Blank	TO-15	NA	NA
03A	CCV	TO-15	NA	NA
04A	LCS	TO-15	NA	NA
04AA	LCSD	TO-15	NA	NA

CERTIFIED BY:

layes end

DATE: 07/22/19

DECEIDT

**ETNIAT** 

Technical Director

Certification numbers: AZ Licensure AZ0775, FL NELAP - E8 , LA NELAP - 02089, NH NELAP - 209218, NJ NELAP - CA016, NY NELAP - 11291, TX NELAP - T104704434-18-13, UT NELAP CA009332018-10, VA NELAP - 9505, WA NELAP - C935 Name of Accreditation Body: NELAP/ORELAP (Oregon Environmental Laboratory Accreditation Program) Accreditation number: CA300005-011, Effective date: 10/18/2018, Expiration date: 10/17/2019. Eurofins Air Toxics LLC. certifies that the test results contained in this report meet all requirements of the NELAC standards

> This report shall not be reproduced, except in full, without the written approval of Eurofins Air Toxics LLC. 180 BLUE RAVINE ROAD, SUITE B FOLSOM, CA - 95630 (916) 985-1000. (800) 985-5955. FAX (916) 985-1020



#### LABORATORY NARRATIVE EPA Method TO-15 Arcadis U.S., Inc. Workorder# 1907328

One 1 Liter Summa Canister (100% Certified) sample was received on July 16, 2019. The laboratory performed analysis via EPA Method TO-15 using GC/MS in the full scan mode.

This workorder was independently validated prior to submittal using 'USEPA National Functional Guidelines' as generally applied to the analysis of volatile organic compounds in air. A rules-based, logic driven, independent validation engine was employed to assess completeness, evaluate pass/fail of relevant project quality control requirements and verification of all quantified amounts.

#### **Receiving Notes**

There were no receiving discrepancies.

#### **Analytical Notes**

As per client project requirements, the laboratory has reported estimated values for target compound hits that are below the Reporting Limit but greater than the Method Detection Limit. Concentrations that are below the level at which the canister was certified may be false positives.

#### **Definition of Data Qualifying Flags**

Ten qualifiers may have been used on the data analysis sheets and indicates as follows:

B - Compound present in laboratory blank greater than reporting limit (background subtraction not performed).

- J Estimated value.
- E Exceeds instrument calibration range.
- S Saturated peak.
- Q Exceeds quality control limits.

U - Compound analyzed for but not detected above the reporting limit, LOD, or MDL value. See data page for project specific U-flag definition.

UJ- Non-detected compound associated with low bias in the CCV

N - The identification is based on presumptive evidence.

- M Reported value may be biased due to apparent matrix interferences.
- CN See Case Narrative.

File extensions may have been used on the data analysis sheets and indicates as follows:

a-File was requantified

b-File was quantified by a second column and detector

r1-File was requantified for the purpose of reissue

Air Toxics

#### EPA METHOD TO-15 GC/MS FULL SCAN

Client ID:         SSMP-34766STANDISH-01_071119           Lab ID:         1907328-01A           Date/Time Collected:         7/11/19 09:31 AM           Media:         1 Liter Summa Canister (100% Certified)		Date/Time A Dilution Fac Instrument/F	tor:	7/19/19 03:25 AM 2.58 msda.i / a071829	
Compound	CAS#	MDL (ug/m3)	LOD (ug/m3)	Rpt. Limit (ug/m3)	Amount (ug/m3)
1,1-Dichloroethene	75-35-4	1.5	4.1	5.1	Not Detected
1,4-Dioxane	123-91-1	2.7	14	18	Not Detected
cis-1,2-Dichloroethene	156-59-2	1.0	4.1	5.1	Not Detected
Tetrachloroethene	127-18-4	1.0	7.0	8.8	Not Detected
trans-1,2-Dichloroethene	156-60-5	1.9	4.1	5.1	Not Detected
Trichloroethene	79-01-6	0.69	5.5	6.9	Not Detected
Vinyl Chloride	75-01-4	0.66	2.6	3.3	Not Detected
D: Analyte not within the DoD	scope of accreditation.				
Surrogates	CAS#			Limits	%Recovery
1,2-Dichloroethane-d4	17060-07-0			70-130	87
4-Bromofluorobenzene	460-00-4			70-130	102
Toluene-d8	2037-26-5			70-130	94

### **eurofins**

2.7

1.3

**Air Toxics** 

Amount

(ug/m3)

Not Detected

#### EPA METHOD TO-15 GC/MS FULL SCAN

Ford LTP **Client ID:** 

Lab ID:

Media:

Compound

1,4-Dioxane

Tetrachloroethene

Trichloroethene

Vinyl Chloride

Lab Blank 1907328-02A

Date/Time Collected: NA - Not Applicable

NA - Not Applicable

79-01-6

75-01-4

Date/Time Analyzed: 7/18/19 12:48 PM **Dilution Factor:** 1.00 Instrument/Filename:

2.1

1.0

msda.i / a071806a

MDL LOD Rpt. Limit (ug/m3) (ug/m3) (ug/m3) CAS# 1.6 1,1-Dichloroethene 0.59 2.0 75-35-4 5.4 1.0 7.2 123-91-1 1.6 cis-1,2-Dichloroethene 0.40 2.0 156-59-2 2.7 0.41 3.4 127-18-4 0.75 1.6 2.0 trans-1,2-Dichloroethene 156-60-5

0.27

0.26

D: Analyte not within the DoD scope of accreditation.

Surrogates	CAS#	Limits	%Recovery
1,2-Dichloroethane-d4	17060-07-0	70-130	91
4-Bromofluorobenzene	460-00-4	70-130	102
Toluene-d8	2037-26-5	70-130	96

**Air Toxics** 

#### EPA METHOD TO-15 GC/MS FULL SCAN

#### Ford LTP

Client ID:	ссч		
Lab ID:	1907328-03A	Date/Time Analyzed:	7/18/19 11:05 AM
Date/Time Collected:	NA - Not Applicable	Dilution Factor:	1.00
Media:	NA - Not Applicable	Instrument/Filename:	msda.i / a071802

Compound	CAS#	%Recovery
1,1-Dichloroethene	75-35-4	97
1,4-Dioxane	123-91-1	86
cis-1,2-Dichloroethene	156-59-2	93
Tetrachloroethene	127-18-4	102
trans-1,2-Dichloroethene	156-60-5	94
Trichloroethene	79-01-6	96
Vinyl Chloride	75-01-4	91

D: Analyte not within the DoD scope of accreditation.

Surrogates	CAS#	Limits	%Recovery
1,2-Dichloroethane-d4	17060-07-0	70-130	89
4-Bromofluorobenzene	460-00-4	70-130	102
Toluene-d8	2037-26-5	70-130	98

**Air Toxics** 

#### EPA METHOD TO-15 GC/MS FULL SCAN

#### Ford LTP

Г

Client ID:	LCS		
Lab ID:	1907328-04A	Date/Time Analyzed:	7/18/19 11:56 AM
Date/Time Collected:	NA - Not Applicable	Dilution Factor:	1.00
Media:	NA - Not Applicable	Instrument/Filename:	msda.i / a071804

Compound	CAS#	%Recovery
1,1-Dichloroethene	75-35-4	93
1,4-Dioxane	123-91-1	93
cis-1,2-Dichloroethene	156-59-2	98
Tetrachloroethene	127-18-4	100
trans-1,2-Dichloroethene	156-60-5	74
Trichloroethene	79-01-6	91
Vinyl Chloride	75-01-4	88

D: Analyte not within the DoD scope of accreditation.

Surrogates	CAS#	Limits	%Recovery
1,2-Dichloroethane-d4	17060-07-0	70-130	88
4-Bromofluorobenzene	460-00-4	70-130	103
Toluene-d8	2037-26-5	70-130	97

\* % Recovery is calculated using unrounded analytical results.

**Air Toxics** 

#### EPA METHOD TO-15 GC/MS FULL SCAN

#### Ford LTP

Client ID:	LCSD		
Lab ID:	1907328-04AA	Date/Time Analyzed:	7/18/19 12:21 PM
Date/Time Colle	ected: NA - Not Applicable	Dilution Factor:	1.00
Media:	NA - Not Applicable	Instrument/Filename:	msda.i / a071805

Compound	CAS#	%Recovery
1,1-Dichloroethene	75-35-4	92
1,4-Dioxane	123-91-1	96
cis-1,2-Dichloroethene	156-59-2	98
Tetrachloroethene	127-18-4	101
trans-1,2-Dichloroethene	156-60-5	77
Trichloroethene	79-01-6	92
Vinyl Chloride	75-01-4	89

D: Analyte not within the DoD scope of accreditation.

Surrogates	CAS#	Limits	%Recovery
1,2-Dichloroethane-d4	17060-07-0	70-130	89
4-Bromofluorobenzene	460-00-4	70-130	104
Toluene-d8	2037-26-5	70-130	97

\* % Recovery is calculated using unrounded analytical results.

July 23, 2019



Kris Hinskey Arcadis Inc 10559 Citation Ave Suite 100 Brighton, MI 48116

CADENA project ID: E203631 Project: Ford Livonia Transmission Project - OFF-SITE - Soil Gas and Groundwater Project number: MI001454.0002/3/4.00002/2B/3B Client project scope reference: Sample COC only was used to define project analytical requirements. Laboratory: Eurofins Air Toxics - Folsom Laboratory submittal: 1907328 Sample date: 2019-07-11 Report received by CADENA: 2019-07-22 Initial Data Verification completed by CADENA: 2019-07-23

1 Air sample was analyzed for TO-15 parameters.

There were no significant QC anomalies or exceptions to report.

Data verification for the report specified above was completed using the Ford Motor Company Environmental Laboratory Technical Specification, the CADENA Standard Operating Procedure for the Verification of Environmental Analytical Data and the associated analytical methods as references for evaluating the batch QC, sample data and report content. The EPA National Functional Guidelines for validating organic and inorganic data were used as guidance when addressing out of control QC results and the associated data qualifiers.

Analytical results reported between RDL and MDL are flagged 'J' and considered estimated values.

The definitions of the qualifiers used for this data package are defined in the analytical report. CADENA valid qualifiers are defined in the table below. To view and download a PDF copy of the laboratory analytical report access the CADENA CLMS at <a href="http://clms.cadenaco.com/index.cfm">http://clms.cadenaco.com/index.cfm</a>.

Please contact me if you have any questions.

Sincerely,

Jim Tomalia

**Project Scientist** 

CADENA Inc, 1099 Highland Drive, Suite E, Ann Arbor, MI 48108 517-819-0356

### **CADENA Valid Qualifiers**

Valid Qualifiers	Description
<	Less than the reported concentration.
>	Greater than the reported concentration.
В	The analyte / compound was detected in the associated blank. For Organic methods the sample concentration was greater than the RDL and less than $5x$ (or $10x$ for common lab contaminates) the blank concentration and is considered non-detect at the reported concentration. For Inorganic methods the sample concentration was greater than the RDL and less than $10x$ the blank concentration and is considered non-detect at the reported concentration.
Е	The analyte / Compound reported exceeds the calibration range and is considered estimated.
EMPC	Estimated Minimum Potential Contamination - Dioxin/Furan analyses only.
J	Indicates an estimated value. This flag is used either when estimating a concentration for a tentatively identified compound or when the data indicates the presence of an analyte / compound but the result is less than the sample Quantitation limit, but greater than zero. The flag is also used in data validation to indicate a reported value should be considered estimated due to associated quality assurance deficiencies.
J-	The result is an estimated quantity, but the result may be biased low.
JB	NON-DETECT AT THE CONCENTRATION REPORTED AND ESTIMATED
JH	The sample result is considered estimated and is potentially biased high.
JL	The sample result is considered estimated and is potentially biased low.
JUB	NON-DETECT AT THE REPORTING LIMIT AND ESTIMATED
NJ	Tentatively identified compound with approximated concentration.
R	Indicates the value is considered to be unusable. (Note: The analyte / compound may or may not be present.)
TNTC	Too Numerous to Count - Asbestos and Microbiological Results.
U	Indicates that the analyte / compound was analyzed for, but not detected.
UB	The analyte / compound was detected in the associated blank. For Organic methods the sample concentration was less than the RDL and less than $5x$ (or $10x$ for common lab contaminates) the blank concentration and is considered non-detect at the RDL. For Inorganic methods the sample concentration was less than the RDL and less than $10x$ the blank concentration and is considered non-detect at the RDL.
UJ	The analyte / compound was not detected above the reported sample Quantitation limit. However, the Quantitation limit is considered to be approximate due to associated quality assurance results and may or may not represent the actual limit of Quantitation to accurately and precisely report the analyte in the sample.



### Ford Motor Company – Livonia Transmission Project

# **DATA REVIEW**

### Livonia, Michigan

Volatile Organic Compounds (VOC) TO-15 Analysis

SDG #1907328 CADENA Verification Report: 2019-07-23

Analyses Performed By: Eurofins Air Toxics Folsom, California

Report #34146R Review Level: Tier III Project: 30016346.00003 (MI001454.0004.00002)

### **SUMMARY**

This data quality assessment summarizes the review of Sample Delivery Group (SDG) # 1907328 for samples collected in association with the Ford – Livonia, Michigan site. The review was conducted as a Tier III validation in addition to a verification/Tier II validation review performed by CADENA Inc. and included review of level IV laboratory data package completeness. Only elements of a Tier III validation effort (Tier III includes a detailed review of laboratory raw data to check for errors in calculation, calibration review, internal standard review and compound identification) and omitted deviations from the CADENA verification/Tier II report are documented in this report. Only analytical data associated with constituents of concern were reviewed for this validation. Field documentation was not included in this review. Included with this assessment are the validation annotated sample result sheets, and chain of custody. Analyses were performed on the following samples:

SDG	Sample ID	Lab ID	Matrix	Sample Collection Date	Parent Sample	F TO-15 (Full Scan)	Analysis TO-15 (SIM)	
1907328	SSMP- 34766STANDISH- 01_071119	1907328-01A	Air	7/11/2019		х		

#### ANALYTICAL DATA PACKAGE DOCUMENTATION

The table below is the evaluation of the data package completeness.

		Rep	orted		mance ptable	Not
	Items Reviewed	No	Yes	No	Yes	Required
1. San	nple receipt condition		Х		Х	
2. Rec	quested analyses and sample results		Х		Х	
3. Mas	ster tracking list		Х		Х	
4. Met	hods of analysis		Х		Х	
5. Rep	porting limits		Х		Х	
6. San	nple collection date		Х		Х	
7. Lab	oratory sample received date		Х		Х	
8. San	nple preservation verification (as applicable)		Х		Х	
9. San	nple preparation/extraction/analysis dates		Х		Х	
10. Full	y executed Chain-of-Custody (COC) form		Х		Х	
	rative summary of Quality Assurance or sample blems provided		х		Х	
12. Data	a Package Completeness and Compliance		Х		Х	

#### **DATA REVIEW**

#### **ORGANIC ANALYSIS INTRODUCTION**

Analyses were performed according to United States Environmental Protection Agency (USEPA) Method TO-15 (Full Scan). Data were reviewed in accordance with USEPA National Functional Guidelines of October 1999.

The data review process is an evaluation of data on a technical basis rather than a determination of contract compliance. As such, the standards against which the data are being weighed may differ from those specified in the analytical method. It is assumed that the data package represents the best efforts of the laboratory and had already been subjected to adequate and sufficient quality review prior to submission.

During the review process, laboratory qualified and unqualified data are verified against the supporting documentation. Based on this evaluation, qualifier codes may be added, deleted, or modified by the data reviewer. Results are qualified with the following codes in accordance with USEPA National Functional Guidelines:

- Concentration (C) Qualifiers
  - U The analyte was analyzed for but was not detected above the level of the reported sample quantitation limit.
  - B The compound has been found in the sample as well as its associated blank, its presence in the sample may be suspect.
- Quantitation (Q) Qualifiers
  - E The compound was quantitated above the calibration range.
  - D Concentration is based on a diluted sample analysis.
- Validation Qualifiers
  - J The result is an estimated quantity. The associated numerical value is the approximate concentration of the analyte in the sample.
  - UJ The analyte was analyzed for but was not detected. The reported quantitation limit is approximate and may be inaccurate or imprecise.
  - J+ The result is an estimated quantity, but the result may be biased high.
  - J- The result is an estimated quantity, but the result may be biased low.
  - UB Analyte considered non-detect at the listed value due to associated blank contamination.
  - N The analysis indicates the presence of a compound for which there is presumptive evidence to make a tentative identification.
  - R The sample results are rejected.

Two facts should be noted by all data users. First, the "R" flag means that the associated value is unusable. In other words, due to significant quality control (QC) problems, the analysis is invalid and provides no information as to whether the compound is present or not. "R" values should not appear on data tables because they cannot be relied upon, even as a last resort. The second fact to keep in mind is that no compound concentration, even if it has passed all QC tests, is guaranteed to be accurate. Strict QC serves to increase confidence in data but any value potentially contains error.

#### **VOLATILE ORGANIC COMPOUND (VOC) ANALYSES**

#### 1. Holding Times

The specified holding times for the following methods are presented in the following table.

Method	Matrix	Holding Time	Preservation	Return Canister Pressure
USEPA TO-15	Air	30 days from collection to analysis (Canister)	Ambient Temperature	< -2" Hg

All samples were analyzed within the specified holding time and canister return pressure / vacuum criteria.

#### 2. Mass Spectrometer Tuning

Mass spectrometer performance was acceptable and all analyses were performed within a 12-hour tune clock.

System performance and column resolution were acceptable.

#### 3. Calibration

Satisfactory instrument calibration is established to ensure that the instrument is capable of producing acceptable quantitative data. An initial calibration demonstrates that the instrument is capable of acceptable performance at the beginning of an experimental sequence. The continuing calibration verifies that the instrument daily performance is satisfactory.

#### 3.1 Initial Calibration

The method specifies percent relative standard deviation (%RSD) and relative response factor (RRF) limits for select compounds only. A technical review of the data applies limits to all compounds with no exceptions.

All target compounds associated with the initial calibration standards must exhibit a %RSD less than the control limit (30%) or a correlation coefficient greater than 0.99 and an RRF value greater than control limit (0.05).

All compounds associated with the initial calibrations were within the specified control limits.

#### 3.2 Continuing Calibration

All target compounds associated with the continuing calibration standard must exhibit a percent difference (%D) less than the control limit (30%) and RRF value greater than control limit (0.05).

All compounds associated with the continuing calibrations were within the specified control limits.

#### 4. Internal Standard Performance

Internal standard performance criteria ensure that the GC/MS sensitivity and response are stable during every sample analysis. The criteria requires the internal standard compounds associated with the VOC exhibit area counts that are not greater than 140% or less than 60% of the area counts of the associated continuing calibration standard.

All internal standard responses were within control limits.

#### DATA REVIEW

#### 5. Compound Identification

Compounds are identified on the GC/MS by using the analytes relative retention time and ion spectra.

All identified compounds met the specified criteria.

#### 6. Field Duplicate Sample Analysis

The field duplicate analysis is used to assess the precision of the field sampling procedures and analytical method. A control limit of 35% for air matrices is applied to the RPD between the parent sample and the field duplicate. In the instance when the parent and/or duplicate sample concentrations are not greater than five times the RL, a control limit of one times the RL is applied to the difference between the duplicate sample results.

A field duplicate was not performed on a sample location within this SDG.

#### 7. System Performance and Overall Assessment

Overall system performance was acceptable. Other than for those deviations specifically mentioned in this review, the overall data quality is within the guidelines specified in the method.

#### DATA VALIDATION CHECKLIST FOR VOCs

VOCs: TO-15 ( Full Scan)	Re	eported		Performance Acceptable	
	No	Yes	No	Yes	Required
GAS CHROMATOGRAPHY/MASS SPECTROMET	RY (GC/I	MS)			
Tier II Validation					
Canister return pressure (<-2"Hg)		X		Х	
Tier III Validation		-	!		
System performance and column resolution		X		X	
Initial calibration %RSDs		X		X	
Continuing calibration RRFs		X		X	
Continuing calibration %Ds		X		X	
Instrument tune and performance check		X		X	
Ion abundance criteria for each instrument used		X		X	
Internal standard		Х		Х	
Field Duplicate Sample RPD					Х
Compound identification and quantitation					
A. Reconstructed ion chromatograms		X		X	
B. Quantitation Reports		X		Х	
C. RT of sample compounds within the established RT windows		X		Х	
D. Transcription/calculation errors present		X		X	
E. Reporting limits adjusted to reflect sample dilutions		X		Х	

Notes:

%RSD Relative standard deviation

%R Percent recovery

RPD Relative percent difference

%D Percent difference

#### VALIDATION PERFORMED BY: Joseph C. Houser

SIGNATURE:


Jough c. Honsen

DATE: September 20, 2019


PEER REVIEW: Dennis Capria

DATE: September 25, 2019

# CHAIN OF CUSTODY CORRECTED SAMPLE ANALYSIS DATA SHEETS



# NO CORRECTIONS/QUALIFERS ADDED TO SAMPLE ANALYSIS DATA SHEETS



## 🛟 eurofins |

Air Toxics

#### EPA METHOD TO-15 GC/MS FULL SCAN

Ford LTP

Lab ID:         1907328           Date/Time Collected:         7/11/19	• • · · ·	Date/Time A Dilution Fac Instrument/F	tor:	7/19/19 03:25 AM 2.58 msda.i / a071829	
Compound	CAS#	MDL (ug/m3)	LOD (ug/m3)	Rpt. Limit (ug/m3)	Amount (ug/m3)
1,1-Dichloroethene	75-35-4	1.5	4.1	5.1	Not Detected
1,4-Dioxane	123-91-1	2.7	14	18	Not Detected
cis-1,2-Dichloroethene	156-59-2	1.0	4.1	5.1	Not Detected
Tetrachloroethene	127-18-4	1.0	7.0	8.8	Not Detected
trans-1,2-Dichloroethene	156-60-5	1.9	4.1	5.1	Not Detected
Trichloroethene	79-01-6	0.69	5.5	6.9	Not Detected
Vinyl Chloride	75-01-4	0.66	2.6	3.3	Not Detected
D: Analyte not within the DoD	scope of accreditation.				
Surrogates	CAS#			Limits	%Recovery
1,2-Dichloroethane-d4	17060-07-0			70-130	87
4-Bromofluorobenzene	460-00-4			70-130	102
Toluene-d8	2037-26-5			70-130	94

# Analysis Request /Canister Chain of Custody For Laboratory Use Only 1907328

For	Labora	atory	Use	Only
-----	--------	-------	-----	------

		Rd. Suite B, Folsom, CA 9	5630 PID:		Workord	er#:					Caniste	r Sampling	100 C 100			م مراجع المحمد المحم المحمد المحمد
	800) 985-5	i955; Fax (916) 351-8279	· · · · · · · · · · · · · · · · · · ·		loint	1	D	- 011 1/ 4 4 60				Shroud Vi				tand gener
lient:		Ford	PID:	NA	Special Instructions/Notes: Report ONLY: 1,1-DCE, cis-1,2-					Turnaround Time (Rush surcharges may apply)						
roject I		Ford LTP		454.0003 /	DCE, tra	ns-1,2-DCE, 1,	4-Dioxane,	PCE, TCE and \	VC. Submit	5 Day Turnaround Time						
-	Manager:	Kris Hinskey	P.O.#30	016344		much Cadena	at iim toma	ilia@cadena.com	n Cadena	Canis	ster Vac	uum/Pre			sted An	alyses
ampler		Jonathon Lust				-	-	ind good of a con	n. Odučna			Lab U	se Only	(se)	/Ze	
ite Nan	ne:	34766 standish			#E20363	31. Level IV Re	porting	1		(ĝ	(ɓj		⊖ ₽	No Sec	La la	
Lab ID	Sa	ample Identification	Can #	1	ontroller #	Start Sau Inform		Stop Sar Inform		Initial (in Hg)	Final (in Hg)	Receipt	Final (psig) Gas. N <sub>2</sub> / He	TO-15 (See Special Instructions/Notes)	Do Not Analyze	
					T I	Date	Time	Date	Time	niti	Fina	Rec	Gas	Instr	8	
7A s	SMP-34766	STANDISH-01_071119	1L2585	23556		7/11/2019	9:18	7/11/2019	9:31	-28.5	-6	2000		x		
-			a									an a	3946			
							**					1999				
<u> </u>					*****							and the second second	er at far et ant			
												26.70	1111/2			
<u> </u>												an gana an an an	an en artes de la seconda d			
								- 1				2000				
S							~-									
2% _			-	-		~ <b>_</b>						a a far e se e	1000			-
			••••					-				an a	ditterite			-
- I												1222		[		
24				**				-				an a	the second			
1991) 																
<u> </u>												Sant China a				
												2022				
	ma		readis	Date 7	7/12/19 1500		Reseived by: (Signature/Ai					Date 7/16/19		Time 1040		
Relinquished by: (Signature/Affiliation)		Date	Time		Received by: (Signature/A		ffiliation)			Date		Time				
elinquis	hed by: (Sig	nature/Affiliation)	, , , , , , , , , , , , , , , , , , ,	Date		Time		Received by: (	(Signature/Al	filiation)			Date		Time	
					p	Lab Use	Only							ges see		2 (21 S) (2
hipper I	Vame:	21BA	Custody Seals I	ntact?	(Yes	) No	Nor	· 60	) DD						A.T	
		portation Notice: Relinquishir y kind. Relinquishing signature						mpliance with a	Il applicable							